SAN JUAN WATER DISTRICT

Board of Director's Meeting Minutes August 28, 2019 – 6:00 p.m.

BOARD OF DIRECTORS

Dan Rich Ted Costa Marty Hanneman Ken Miller Pam Tobin President Vice President Director Director Director

General Manager

Director of Finance

Operations Manager

Field Services Manager

Construction Inspector

Maintenance Chief

Utilities Coordinator

Legal Counsel

Distribution Lead Worker

Customer Service Manager

Water Resources Manager

Engineering Services Manager

Water Treatment Plant Manager

Water Treatment Plant Operator

Board Secretary/Administrative Assistant

SAN JUAN WATER DISTRICT MANAGEMENT AND STAFF

Paul Helliker Donna Silva Tony Barela Lisa Brown George Machado Rob Watson Greg Turner Greg Zlotnick Teri Grant Jonathan Fulton Adam Larsen Eric Cosens Jason Mayorga Aaron Davis Jennifer Buckman

OTHER ATTENDEES

Shellie Anderson Sandy Harris Tom Gray Alan Driscoll Bryce Consulting Customer Fair Oaks Water District Forsgren Associates Inc.

AGENDA ITEMS

- I. Roll Call
- II. Public Forum
- III. Consent Calendar
- IV. Public Hearing
- V. Old Business
- VI. New Business
- VII. Information Items
- VIII. Directors' Reports
- IX. Committee Meetings
- X. Upcoming Events
- XI. Closed Session
- XII. Open Session
- XIII. Adjourn

President Rich called the meeting to order at 6:00 p.m.

I. ROLL CALL

The Board Secretary took a roll call of the Board. The following directors were present: Ted Costa, Marty Hanneman, Ken Miller, Dan Rich and Pam Tobin.

II. PUBLIC FORUM

There were no public comments when the agenda item was opened. President Rich called for public comments later in the agenda. Tom Gray, Fair Oaks Water District General Manager, addressed the Board, provided a handout which was sent to GM Helliker and will be attached to the meeting minutes, and stated that he had four comments to submit from the FOWD Board: 1) Referencing a letter from FOWD Director Misha Sarkovich, dated August 15, 2019, which was addressed to Director Costa, GM Gray inquired if the letter and related comments from the other wholesale customer agencies, which are not on tonight's agenda, would be addressed by the SJWD Board: 2) Inquired about the status and proposed action for agenda item VI-4 titled, "Approve Amendment to Reserve Policy" from the June 26th Board meeting since the meeting minutes stated that this item would be continued to the next meeting; 3) Inquired why the June 26th Board agenda item III-5 titled, "Regional Water Meter Replacement Program MOU – Amendment #1" was listed as both a wholesale and retail item; and 4) Would like to know why the "SSWD Antelope Transmission Pipeline Inspection", which was on tonight's Consent Calendar, was a wholesale project at almost \$200,000, and not part of the Pump Back Project, which was paid by the agencies that participated in that project. President Rich directed GM Helliker to respond in writing to the questions from FOWD. GM Helliker commented that for item 1, the general managers will be meeting September 19th which will discuss that topic. Director Miller suggested that letters or inquiries from another agency should be addressed to the Board President, or the entire Board, and copied to the General Manager and to Legal Counsel (when it applies to contracts).

III. CONSENT CALENDAR

All items under the consent calendar are considered to be routine and are approved by one motion. There will be no separate discussion of these items unless a member of the Board, audience, or staff request a specific item removed after the motion to approve the Consent Calendar.

GM Helliker informed the Board that the Engineering Committee reviewed the Consent Calendar items 5-10 on August 23, 2019, and recommended them for approval.

1. Minutes of the Board of Directors Meeting, June 26, 2019 (W & R) Recommendation: Approve draft minutes 2. Public Outreach Contract (W & R)

Recommendation: Approve the Public Outreach contract with Lucy & Company for FY 2019-20

- **3. Treasurers Report Quarter Ending June 30, 2019 (W & R)** *Recommendation: Receive & File*
- 4. Annual Paving Services Contract Amendment (R)

Recommendation: Authorization and approval for additional funding on the second year contract renewal with Sierra National Asphalt (SNA)

5. Cityworks CMMS Implementation Contract & Licensing Agreement (W & R)

Recommendation: Approve the Cityworks Computerized Maintenance Management System Implementation Contract and Cityworks Licensing Agreement for CMMS services

6. CMMS Implementation Services – HDR Engineering, Inc. (W & R) Recommendation: Approve Amendment No. 2 to HDR Engineering, Inc. (HDR) for program services related to the implementation of the Cityworks Computer Maintenance Management System (CMMS)

7. Eastridge PRS Contract (W & R)

Recommendation: Approve a construction contract with Rawles Engineering, Inc. for the construction of the Eastridge PRS

8. WTP On-Site Residuals Management Improvement Project -Amendment No. 1 (W)

Recommendation: Approve Amendment No. 1 to Hydroscience Engineers, Inc. related to the WTP On-Site Residuals Management Improvement Project

9. SSWD Antelope Transmission Pipeline Inspection (W)

Recommendation: Approve a contract with Aquam Pipe Diagnostics (Aquam) related to the Sacramento Suburban Water District (SSWD) Antelope Transmission Pipeline (ATP) Inspection

10. Retail Master Plan Update (R)

Recommendation: Approve a contract for completion of the Retail Master Plan Update

Director Hanneman moved to approve Consent Calendar. Director Tobin seconded the motion and it carried unanimously.

IV. OLD BUSINESS

1. Compensation Policy (W & R)

Ms. Silva informed the Board that the Compensation Policy was reviewed and approved by the Board in September 2017. A staff report was included in the Board packet and will be attached to the meeting minutes. She explained that there are 3 changes that are being requested:

- 1. Amending the policy to reflect "market median", instead of "market average"
- 2. Setting the comparator agencies
- 3. Minor edits and language changes to section 6.5.7 for clarity and readability, to help reduce the possibility of pension spiking

Director Costa voiced concern regarding how salary increases affect PERS unfunded liability, and Ms. Silva explained that PERS unfunded liability will not be affected by these changes. Director Costa inquired if employees were informed of tonight's meeting and whether they had objections to the policy changes. GM Helliker informed the Board that he has met with employees, and they are glad that the comparator agencies will be kept constant.

GM Helliker informed the Board that employees have requested more dialogue with the next compensation study process and he has committed to having a workshop with the employees early on in the process. Director Tobin requested that the Board make a directive to complete another compensation study in two years. President Rich explained that at any time a motion can be made to begin the next compensation study.

Director Hanneman moved to approve proposed amendments to the Board of Directors' Compensation Policy regarding market position and other matters. Director Costa seconded the motion and it carried with 4 Aye votes (Costa, Hanneman, Miller, Rich) and 1 No vote (Tobin).

2. Compensation Study – Approval of Compensation Schedules (W & R) Ms. Silva informed the Board that Shellie Anderson, Bryce Consulting, will be presenting information on how the compensation schedules were developed after the Board selected market median as their target in June. A staff report was included in the Board packet and will be attached to the meeting minutes.

Ms. Anderson informed the Board that the compensation schedules were created based on market median of the 14 comparator agencies that were in the study. She explained that each classification was reviewed and the percentage difference under total compensation was then applied to the maximum base salary. She explained that this brought the District's total compensation average to less than 1% from the market median.

Ms. Anderson informed the Board that a matrix of salary ranges was created to provide some consistency with regard to the minimum and maximum salary ranges. She explained that each classification maximum base salary was then compared to the matrix and the range closest to the maximum base salary was then selected for that classification. This process was used to create Compensation Schedule B.

Ms. Anderson informed the Board that there are two ways to handle classifications that are over the market median: 1) y-rate the classification until the market catches up; or 2) create two separate compensation schedules – one for existing employees (schedule A) and one for new employees (schedule B). She explained that, if the first option was used, an employee who earns a promotion from a level I to a level II within their classification might end up making less than what they were earning as a level I. She explained that, with two compensation schedules, compensation schedule A would be frozen for existing employees while schedule B would have COLAs applied to it; therefore, when positions on schedule A caught up with schedule B, those positions would be removed from schedule A. Therefore, she recommends that the District maintain two separate compensation schedules.

Director Hanneman moved to approve the San Juan Water District Compensation Schedules A and B. Director Miller seconded the motion and it carried unanimously.

3. Collaboration/Integration Project Draft Request for Proposals (W & R) GM Helliker informed the Board that there are six agencies interested in participating in the Sacramento Region Water Utility Collaboration/Integration Study: Carmichael Water District (CWD), Citrus Heights Water District (CHWD), Rio Linda/Elverta Community Water District (RLECWD), Sacramento Suburban Water District (SSWD), San Juan Water District (SJWD), and the City of Folsom (Folsom).

GM Helliker explained that one item in the RFP that the committee discussed was four meetings of all the participating agencies' board of directors/city council. He commented that holding four meetings of all agencies would probably be very difficult to schedule, therefore, they will be recommending that only one final meeting be included in the scope of work for the consultant. In addition, each board can proceed with designating members to an ad hoc committee. He informed the Board that a per meeting cost will be obtained from the consultant in case the ad hoc committee requests more meetings. GM Helliker stated that if the Board was in agreement then the RFP will be revised. There were no objections.

GM Helliker informed the Board that the RFP will be released in a few weeks after the general managers confirm the revisions, the proposals will be received, a proposed cost allocation methodology will be developed, and the final contract will be brought back to the Board with the proposed cost allocation. He confirmed that the deliverables in the RFP did not change. He expects a contract will be in place with the consultant in November and the project should take about six months. In response to Director Costa's question about the composition on the committee, GM Helliker explained that it will be the Board's decision on who the representatives assigned to the committee are which could be two Board members or one Board member and a staff person.

In response to Director Miller's questions, Director Hanneman informed the Board that the 2x2 SSWD/SJWD ad hoc committee is going dormant. GM Helliker responded that the contract for the consultant will be brought back to the Board for a decision to participate in the study and designation of representatives to a new committee. In addition, Director Miller voiced concern regarding the controlling committee and the cost allocation being wholesale not just retail. President Rich and GM Helliker confirmed that the whole Board will decide the District's participation in the contract for the study. Director Hanneman explained, that by forming a new committee, the participating agencies will be brought into the discussions.

4. District Strategic Plan and FY 18-19 Operations Plan Report Card (W & R) GM Helliker informed the Board that the performance metrics in the Strategic Plan need to be updated since they pertain to FY 2018-19 targets once the FY 2019-20 Operations Plan is reviewed with the Board. He reported that the Strategic Plan goals and performance metrics continue to be relevant and more details regarding those items are included in the Operations Plan.

GM Helliker reported that the FY 2018-19 Operations Plan Report Card was included in the Board packet. He explained that there are some items that, for various reasons, were moved to the FY 2019-20 Operations Plan Report Card or changed such as the outsourcing of payroll.

V. NEW BUSINESS

1. FY 2019-20 Operations Plan (W & R)

GM Helliker reviewed the FY 2019-20 Operations Plan, which will be attached to the Board minutes. He reported that the amendment to the Reserve Policy regarding property tax revenues was on the Operations Plan; however, at the request of Director Costa, this item was further researched and will be discussed at the Finance Committee meeting.

GM Helliker informed the Board that the Urban Water Management Plan is due in 2021 and the demand analysis project that is being worked on will help with that plan. He explained that the demand analysis project is a wholesale project because it pertains to treatment plant capacity.

2. ACWA Region Elections 2020-21 Term (W & R)

GM Helliker informed the Board that the deadline to submit the ACWA Region elections ballot is September 30, 2019. He explained that the ballot contains the nominating committee's recommended slate and an option to select specific candidates for each position. Director Tobin commented that by voting for her for Vice Chair would be consistent with the resolution that the Board adopted in support of her as Vice Chair for Region 4. The Board discussed the option to select individual candidates instead of voting for the nominating committee's recommended slate.

Director Hanneman moved to cast a ballot for ACWA Region 4 with the following marked: Mark Emmerson for Chair; Pam Tobin for Vice Chair; and Bryan Busch, Thomas McGurk, John Mensinger, Kristin Sicke and Dan York for Board Members. Director Miller seconded the motion and it carried unanimously.

Director Tobin commented that the nomination paperwork for the ACWA Board Vice President position is due September 3rd, and a copy of the documents were given to the Board. She commended Mr. Zlotnick and the Board Secretary for their assistance in this process. GM Helliker commented that the Region Board ballots will be tabulated in October and then announced, and Vice President candidate interviews are September 16th. Mr. Zlotnick commented that the nominating committee will announce their slate to the Board at the September board meeting. Mr. Zlotnick informed the Board that a candidate, who is not on the nominating committee's recommended slate, could seek a floor nomination at the ACWA Fall Conference and there is a whole process to follow if that happens; otherwise, if there are no floor nominations then the nominating committee's recommended slate.

3. Active Shooter Training Update (W & R)

Ms. Silva informed the Board that staff has undergone Active Shooter training as well as Workplace Violence training. She reviewed some high-level tips with the Board which includes the philosophy of "run, hide, fight" during an active shooter situation.

VI. INFORMATION ITEMS

1. GENERAL MANAGER'S REPORT

1.1 General Manager's Monthly Report (W & R)

GM Helliker provided the Board with a written report for June and July which will be attached to the meeting minutes.

1.2 Miscellaneous District Issues and Correspondence

GM Helliker reported that Folsom Reservoir storage is about 78% full and 123% of average. He reported that the projected unimpaired inflow is 3.9 million acre feet (2.5 MAF is the average), which is 150% of normal.

GM Helliker reported that he and Mr. Zlotnick met with other participating agencies regarding the groundwater bank. He explained that one component of the regional water reliability plan was a recommendation to implement the groundwater bank and establish a governance committee. Therefore, Rob Swartz organized the meeting and they discussed the groundwater sustainability plan, which is on target to complete by 2022;

sustainable operation of the aquifer; the groundwater bank relationships, rules and contracts; and federal acknowledgment of the groundwater bank.

GM Helliker reported that the State Water Board is proceeding with a draft regulation for monthly reporting which will require monthly production data and the percentage of residential. He explained that the residential data requirement is being objected to since R-GPCD is no longer relevant. In addition, it was pointed out to the State Water Board that many of their reporting requirements are redundant.

GM Helliker reported that there are many letters being submitted on the Resiliency Portfolio from ACWA, RWA, NCWA and other agencies around the state.

GM Helliker informed the Board that the managers and leads attended a two-day leadership training session, in house, at the suggestion of President Rich. The feedback received from those who attended the training was very positive, and the managers and leads will implement the tools that they learned.

GM Helliker informed the Board that Jim Peifer will discuss the RWA Strategic Plan at the next Board meeting and the ACWA Committee assignments will be finalized.

2. DIRECTOR OF FINANCE'S REPORT

2.1 Miscellaneous District Issues and Correspondence

Ms. Silva reported that CalPERS announced a preliminary 6.7% return on investments for FY 2018-19, which is slightly below their target rate of 7%. She explained that they are on target for the long run on their newly reduced discount rate.

3. OPERATION MANAGER'S REPORT

3.1 Miscellaneous District Issues and Correspondence

Mr. Barela reminded the Board that in February he discussed staffing and not meeting their goals, and the Board authorized staff to include funding in this year's budget for outsourcing work for valve and hydrant maintenance. Therefore, staff has contracted with a company that will be performing maintenance work on approximately 300 hydrants and 300 valves. He reported that, with this additional assistance, staff is well on their way to reaching their five-year goals. In response to Director Tobin's comment regarding loss of water on unauthorized use of hydrants, Ms. Silva informed the Board that staff is working on the fee schedule for fines on items such as this.

4. LEGAL COUNSEL'S REPORT

4.1 Legal Matters No report.

VII. DIRECTORS' REPORTS

1. SGA

Director Tobin provided a written report which will be attached to the minutes.

2. RWA

Director Tobin provided a written report which will be attached to the minutes.

3. ACWA

3.1 Local/Federal Government/Region 4 - Pam Tobin

Director Tobin provided a written report which will be attached to the minutes.

- 3.2 JPIA Pam Tobin No report.
- **3.3 Energy Committee Ted Costa** No report.

4. CVP WATER USERS ASSOCIATION

Vice President Costa reported that the CVP Water Users Association met on August 9, 2019, however, he was unable to attend. Ms. Jennifer Buckman commented that the CVP Water Users Association now has a draft of the CVP-wide cost allocation which appears to assign more costs to the municipal & industrial users.

5. OTHER REPORTS, CORRESPONDENCE AND COMMENTS

There were no other matters discussed.

VIII. COMMITTEE MEETINGS

- 1. Public Information Committee June 28, 2019 The committee meeting minutes will be attached to the original board minutes.
- Finance Committee August 20, 2019
 The committee meeting minutes will be attached to the original board minutes.
- **3. Engineering Committee August 23, 2019** The committee meeting minutes will be attached to the original board minutes.

IX. UPCOMING EVENTS

- 1. ACWA Region 4 Program and Boat Tour September 17, 2019 Dixon, CA
- 2. Water Education Foundation 2019 Water Summit October 30, 2019 Sacramento, CA

President Rich called for Closed Session at 7:45 pm.

X. CLOSED SESSION

 Conference with legal counsel--anticipated litigation; Government Code sections 54954.5(c) and 54956.9(d)(4); potential for litigation involving the State Water Resources Control Board's proceedings related to the California Water Fix and the Bay-Delta Water Quality Control Plan Update; and pending litigation; Government Code sections 54954.5(c) and 54956.9(a); CDWR Environmental Impact Cases, Case No. JCCP No. 4942.

President Rich returned to Open Session at 8:10 pm.

XI. OPEN SESSION

There was no reportable action from the closed session.

ADJOURN

The meeting was adjourned at 8:10 p.m.

ATTEST:

DAN RICH, President Board of Directors San Juan Water District

TERI GRANT, Board Secretary

SAN JUAN WATER DISTRICT BOARD MEETING AGENDA August 28, 2019 6:00 p.m. 9935 Auburn Folsom Road Granite Bay, CA 95746

The Board may take action on any item on the agenda, including items listed on the agenda as information items. The Board may add an item to the agenda (1) upon a determination by at least three Board members that an emergency situation exists, or (2) upon a determination by at least four Board members (or by three Board members if there are only three Board members present) that the need to take action became apparent after the agenda was posted.

The public may address the Board concerning an agenda item either before or during the Board's consideration of that agenda item. Public comment on items within the jurisdiction of the Board is welcome, subject to reasonable time limitations for each speaker. Upon request, agenda items may be moved up to accommodate those in attendance wishing to address that item. Please inform the General Manager.

Documents and materials that are related to an open session agenda item that are provided to the District Board less than 72 hours prior to a regular meeting will be made available for public inspection and copying at the District office during normal District business hours.

In compliance with the American's with Disabilities Act, if you have a disability and need a disability-related modification or accommodation to participate in this meeting, please contact the Board Secretary at 916-791-0115. Requests must be made as early as possible, and at least one full business day before the start of the meeting.

Please silence cell phones and refrain from side conversations during the meeting.

I. ROLL CALL

II. PUBLIC FORUM

During the Public Forum, the Board may briefly respond to statements made or questions posed by the public, or ask District staff for clarification, refer the matter to District staff or ask District staff to report back at a future meeting. The Board will not take action on any matter raised during the Public Forum, unless the Board first makes the determinations to add the matter to the agenda.

FOWD Comments:

- FOWD Director Sarkovich wrote a letter to SJWD Director Costa dated August 15, 2019 that was distributed to all SJWD Board Members and that the CHWD & OVWC also provided comments on ... this item is not on the agenda ... Does SJWD Board intend to have discussion on the letter content and related Member Agency comments?
- Item VI.4 titled "Approve Amendment to Reserve Policy" was continued from your June 26, 2019 Board meeting to this meeting ... it is not on tonight's agenda ... the item called for the transfer of over \$1.5M from Wholesale Reserves to Retail Reserves ... What is the status of this item and proposed action?
- Item III.5 titled "Regional Water Meter Replacement Program MOU Amendment #1" was listed on your June 26, 2019 Board Agenda as both a Wholesale & Retail item ... How is this item related to wholesale operations and what percentage of the total project cost is being paid by wholesale?

III. CONSENT CALENDAR

All items under the Consent Calendar are considered to be routine and will be approved by one motion. There will be no separate discussion of these items unless a member of the Board, Audience, or Staff request a specific item removed after the motion to approve the Consent Calendar.

- 1. Minutes of the Board of Directors Meeting, June 26, 2019 (W & R) *Recommendation: Approve draft minutes*
- 2. Public Outreach Contract (W & R) *Recommendation: Approve the Public Outreach contract with Lucy & Company for FY 2019-20*
- 3. Treasurers Report Quarter Ending June 30, 2019 (W & R) *Recommendation: Receive & File*
- 4. Annual Paving Services Contract Amendment (R) **Recommendation: Authorization and approval for additional funding on** the second year contract renewal with Sierra National Asphalt (SNA)
- 5. Cityworks CMMS Implementation Contract & Licensing Agreement (W & R) **Recommendation:** Approve the Cityworks Computerized Maintenance Management System Implementation Contract and Cityworks Licensing Agreement for CMMS services
- 6. CMMS Implementation Services HDR Engineering, Inc. (W & R) **Recommendation: Approve Amendment No. 2 to HDR Engineering, Inc.** (HDR) for program services related to the implementation of the Cityworks Computer Maintenance Management System (CMMS)
- 7. Eastridge PRS Contract (W & R) *Recommendation: Approve a construction contract with Rawles Engineering, Inc. for the construction of the Eastridge PRS*
- 8. WTP On-Site Residuals Management Improvement Project Amendment No. 1 (W) **Recommendation: Approve Amendment No. 1 to Hydroscience** Engineers, Inc. related to the WTP On-Site Residuals Management Improvement Project
- 9. SSWD Antelope Transmission Pipeline Inspection (W)

FOWD Comment: Why is this a wholesale project (\$198,500) and not a part of the "Pump Back Project" paid by the agencies participating in the "Pump Back Project"?

 The anthracite and filter sand incident occurred in the 1990's, prior to this main installation – it was not an existing main impacted by the event – but a newly installed main creating the problem

Recommendation: Approve a contract with Aquam Pipe Diagnostics (Aquam) related to the Sacramento Suburban Water District (SSWD) Antelope Transmission Pipeline (ATP) Inspection

10. Retail Master Plan Update (R) **Recommendation: Approve a contract for completion of the Retail Master Plan Update**

IV. OLD BUSINESS

1. Compensation Policy (W & R)

Action: Consider a motion to approve proposed amendments to the Board of Directors' Compensation Policy regarding market position and other matters

2. Compensation Study – Approval of Compensation Schedules (W & R)

Action: Approve San Juan Water District Compensation Schedules A and B.

- 3. Collaboration/Integration Project Draft Request for Proposals (W & R) Information
- 4. District Strategic Plan and FY 18-19 Operations Plan Report Card (W & R) Review Strategic Plan and FY 18-19 Accomplishments

V. NEW BUSINESS

- 1. FY 2019-20 Operations Plan (W & R) Information
- 2. ACWA Region Elections 2020-21 Term (W & R) Consider candidates for Region 4 Board

Action: Consider a motion to cast a vote for candidates for ACWA Region 4

3. Active Shooter Training Update (W & R) Information

(W) – Wholesale (R) – Retail Page 2 of 4

SJWD Board of Directors Meeting Agenda August 28, 2019

VI. INFORMATION ITEMS

- 1. General Manager's Report
 - 1.1 General Manager's Monthly Report (W & R) Staff Report on District Operations
 - 1.2 Miscellaneous District Issues and Correspondence
- 2. Director of Finance's Report
 - 2.1 Miscellaneous District Issues and Correspondence
- 3. Operation Manager's Report
 - 3.1 Miscellaneous District Issues and Correspondence
- 4. Legal Counsel's Report
 - 4.1 Legal Matters

VII. DIRECTORS' REPORTS

- 1. SGA
- 2. RWA
- 3. ACWA
 - 3.1 Local Government/Federal Affairs/Region 4 Pam Tobin
 - 3.2 JPIA Pam Tobin
 - 3.3 Energy Committee Ted Costa
- 4. CVP Water Users Association
- 5. Other Reports, Correspondence, and Comments

VIII. COMMITTEE MEETINGS

- 1. Public Information Committee June 28, 2019
- 2. Finance Committee August 20, 2019

3. Engineering Committee – August 23, 2019

IX. UPCOMING EVENTS

- 1. ACWA Region 4 Program and Boat Tour September 17, 2019 Dixon, CA
- Water Education Foundation 2019 Water Summit October 30, 2019 Sacramento, CA

President Rich to call for Closed Session

(W) – Wholesale (R) – Retail

٠

÷

Page 3 of 4

SJWD Board of Directors Meeting Agenda August 28, 2019

X. CLOSED SESSION

 Conference with legal counsel--anticipated litigation; Government Code sections 54954.5(c) and 54956.9(d)(4); potential for litigation involving the State Water Resources Control Board's proceedings related to the California Water Fix and the Bay-Delta Water Quality Control Plan Update; and pending litigation; Government Code sections 54954.5(c) and 54956.9(a); CDWR Environmental Impact Cases, Case No. JCCP No. 4942.

XI. OPEN SESSION Report from Closed Session

XII. ADJOURN

UPCOMING MEETING DATES

September 25, 2019 October 23, 2019 November 13, 2019

I declare under penalty of perjury that the foregoing agenda for the August 28, 2019 regular meeting of the Board of Directors of San Juan Water District was posted by August 23, 2019, on the outdoor bulletin boards at the District Office Building, 9935 Auburn Folsom Road, Granite Bay, California, and was freely accessible to the public.

Teri Grant, Board Secretary

(W) – Wholesale (R) – Retail

Page 4 of 4

SJWD Board of Directors Meeting Agenda August 28, 2019 Data related to FOWD Comment No. 1 SJWD Board Meeting August 28, 2019



August 15, 2019

Mr. Ted Costa - Director San Juan Water District P.O. Box 2157 Granite Bay, CA 95746



Re: SJWD Water Right Water

Dear Ted:

The communities of Fair Oaks, Orange Vale, Citrus Heights and Granite Bay appreciate your strong support for providing a reliable water supply to meet our needs. In particular, you have stood out for your position that these communities own SJWD "Water Right Water". Examples of your strong and vocal advocacy of this position are:

- October 24, 2018 SJWD Board meeting, "Director Costa commented that he wants to make sure that it is known that the pre-1914 water rights are owned by the people of the San Juan Water District, which boundaries include the Citrus Heights and Fair Oaks Water Districts."
- October3, 2018 SJWD & SSWD Re-Organization Committee Meeting, "Director Costa additionally expressed that SJWD's pre-1914 water right belonged to the property owners of SJWD and the San Juan Family."

The FOWD Board of Directors fully supports your position on Water Right Water and wishes to inform you that protection of your position on Water Right Water is a top priority of the FOWD Board. It is my understanding that both the CHWD and OVWC Boards have the same position as FOWD on this issue. To be clear, a majority of the constituency that you represent feel that protection of Water Right Water for SJWD's existing service area is one of your most important goals.

Given the above, I am respectfully requesting your leadership in making the following the position of the SJWD Board of Directors and that you request that the following be added to SJWD Water Shortage Policy.

Page **1** of **2**

Member Agencies shall have first priority to all of the water annually available by virtue of SJWD Pre-Folsom Water Rights for use within their respective jurisdictions. SJWD may transfer water available under SJWD Pre-Folsom Water Rights for use outside of the 2018 SJWD jurisdictional boundaries only if such water is found to be surplus to the needs of all 2018 Member Agencies during the term of the transfer. SJWD Pre-Folsom Water Rights Water will always supply existing Member Agencies surface water needs first, unless different is agreed to by the individual Member Agency.

It is clearly understood that this is already the general position of the SJWD Board of Directors, but a majority of the people that you serve are requesting this reassuring language. Addition of this language, that supports your existing statements, will make a majority of your existing customers much more comfortable with SJWD leadership and will provide the Boards of the existing Member Agencies the ability to support many other opportunities for the SJWD Board.

Thank you in advance for your consideration of my request and please contact me if you would like to discuss.

Sincerely,

Misha Sarkovich FOWD Division 5 Director

c: Paul Helliker – SJWD Tom Gray - FOWD Citrus Heights Water District Orange Vale Water Company

Tom Gray

From:	Hilary Straus <hstraus@chwd.org></hstraus@chwd.org>	
Sent:	Monday, August 19, 2019 4:51 PM	
То:	Paul Helliker; Joe Duran	
Cc:	Tom Gray; Greg Zlotnick; Marcus Yasutake	
Subject:	RE: Letter from Misha Sarkovich (FOWD)	



Hi Paul,

Thanks for your email. CHWD and OV have reviewed the letter from Misha Sarkovich, FOWD, to Ted Costa dated August 15, 2019. We would first note that, in addition to the statements referenced in the FOWD letter, Director Costa made similar comments at the July 17, 2109 Citrus Heights Water District Board of Directors meeting relative to the "pre-1914 water rights" being committed to use within the existing boundaries of San Juan Water District. Like FOWD, we support those acknowledgements by Director Costa and FOWD's request to include language in the shortage agreement to more fully clarify the issue.

As discussed with you previously, the language of Paragraph 5(B) of the Wholesale Water Supply Agreements is, in our view, ambiguous in several respects. For example, that paragraph states: "San Juan may transfer water under San Juan's Water Rights and Entitlements for use outside the boundaries of San Juan that San Juan determines is surplus to the water supply needs of the Member Agencies during the term of the water transfer." This language begs several questions: (1) What if the San Juan boundaries (whether wholesale, retail, or both) expand over time to encompass new areas?; (2) If the expanded boundary retains the name of "San Juan Water District" is any water allocated to that area "transfer" water, or is it considered existing Member Agency use?; (3) In that case, would the expanded service area have equal "first priority" rights to all San Juan Water Rights and Entitlements as the Current member Agencies; (4) how does San Juan determine whether water is surplus to Member Agency needs?; (5) Is surplus determined based upon any factor beyond what Member Agencies annually request?; and the list goes on.

As we have shared, the view of CHWD and OV is that the pre-1914 (and 1928 permitted rights) were and have been established by and are dedicated to public use in the existing service areas of the existing Member Agencies. Indeed, the priority date of these rights are decades before San Juan Water District was even formed. Thus, the rights belong to the customers of all Family Members in the existing place of use.

As we have also discussed, we are concerned about many of the statements in the January 20, 2016 memorandum prepared by the Brenda Davis Law Group to Sacramento Suburban Water District. Among other conclusions, that memo provides that San Juan's entire Pre-1914 Water Right supply could be transferred or shared with new customers in an expanded San Juan service area with minimal legal hurdles, notwithstanding the rights of the existing Member Agencies. Obviously, this presents an issue of fundamental import to CHWD and OV, particularly in a shortage situation.

Like FOWD, we believe many of these concerns could be put to rest if Paragraph 5(B) is clarified. In addition to the FOWD proposal, in March 2019, we provided you with a slightly modified version of the proposed shortage agreement language which would simply clarify the meaning of the existing Water Supply Agreement language (thus, not require an amendment of those agreements):

"SJWD-W and the Member Agencies agree that Paragraph 5(B) of the 2008 Wholesale Water Supply Agreements between San Juan and, respectively, CHWD, Fair Oaks, and Orange Vale, as well as Paragraph _____ of the Wholesale Water Supply Agreement between San Juan and Folsom, shall be interpreted to mean that the existing Member Agencies for use within their respective jurisdictions as of January 1, 2019—shall have the first priority to all of the water annually available to San Juan by virtue of its Pre-Folsom Water Rights and its Contract Water sources.

In particular, Member Agencies shall have first priority to all of the water annually available by virtue of San Juan's Pre-Folsom Water Rights for use within their respective jurisdictions. San Juan may transfer water available under San Juan's Pre-Folsom Water Rights for use outside the 2018 San Juan jurisdictional boundaries only if such water is found to be surplus to the water supply needs of all Member Agencies during the term of the water transfer, as agreed to in writing by San Juan and the Member Agencies."

We believe our proposed changes, like those proposed by FOWD, are consistent with the historical use of the "pre Folsom Dam" water, as recognized by Director Costa. We would appreciate a chance to discuss these issues with you in person, at a time of mutual convenience.

Best,

Hilary and Joe

From: Paul Helliker [mailto:phelliker@sjwd.org]
Sent: Wednesday, August 14, 2019 3:14 PM
To: Hilary Straus <hstraus@chwd.org>; Joe Duran <jduran@orangevalewater.com>
Cc: Tom Gray <tgray@fowd.com>; Greg Zlotnick <gzlotnick@sjwd.org>; Marcus Yasutake <myasutake@folsom.ca.us>
Subject: FW: Letter from Misha Sarkovich (FOWD)

Hi, Hilary and Joe – you and your Boards are referenced in this letter, so I want to confirm whether or not this letter conveys a position that has been taken by your Boards. If so, could you please provide me with the reference to such a decision?

I am not clear how the proposed language on page 2 of this letter provides any more protection for the water supply needs of each Member Agency than does the language in the Wholesale Water Supply Agreement, which is:

"5B. Member Agencies to Have First Priority of Use. San Juan will operate San Juan's Water Treatment and Conveyance Facilities, and utilize San Juan's Water Rights and Entitlements, to provide a first priority of use to the Member Agencies. San Juan may use San Juan's Water Treatment and Conveyance Facilities, and utilize San Juan's Water Rights and Entitlements to provide water service to other water purveyors to the extent that such water service is surplus to the water supply needs of the Member Agencies. San Juan may transfer water under San Juan's Water Rights and Entitlements for use outside the boundaries of San Juan that San Juan determines is surplus to the water supply needs of the Member Agencies during the term of this water transfer. Prior to making suc determination, San Juan will request from [each Member Agency] information regarding the water supply needs of [the Member Agency] during the term of the proposed water transfer, and San Juan will account for this information in making its determination of the availability of surplus water. San Juan will use the net revenues from each transfer to defray the costs that are recovered through San Juan's wholesale rates ad charges under Section 11 of this Agreement. Such water transfers will not: (1) result in [the Member Agency] receiving during the term of the water transfer less water than the amount provided for under this Agreement, without the consent of [the Member Agency] or (2) increase the wholesale water rates and charges under section 11 of this Agreement.

If anything, Section 5B provides more comprehensive assurances than does the language in the letter, because it specifies that the Member Agencies have first priority of use of all water supplies managed by San Juan – not just the pre- and post-1914 water right water. Section 5B also specifies that if any transfers may not be conducted by San Juan if they result in any additional costs to any Member Agencies, without the consent of the Member Agency.

Thanks, Paul

From: Tom Gray [mailto:tgray@fowd.com] Sent: Wednesday, August 14, 2019 2:54 PM To: Paul Helliker <<u>phelliker@sjwd.org</u>> Subject: FW: Letter from Misha Sarkovich (FOWD)

Paul:

Please contact me if you wish to discuss.

Best Wishes,

Tom R. Gray General Manager Fair Oaks Water District 10326 Fair Oaks Boulevard Fair Oaks, CA 95628 (916) 967-5723 <u>tgray@fowd.com</u> "It is amazing what can be accomplished when you don't care who gets the credit"

From: Tom Gray Sent: Wednesday, August 14, 2019 2:45 PM To: <u>tedcosta@tedcosta.com</u> Cc: Misha Sarkovich (<u>msarkov@pacbell.net</u>) <<u>msarkov@pacbell.net</u>>; Inquiring Mind <<u>beovercomer@gmail.com</u>>; Paul Helliker (<u>phelliker@sjwd.org</u>) <<u>phelliker@sjwd.org</u>> Subject: Letter from Misha Sarkovich (FOWD)

Ted:

The attached letter was prepared at the direction of Misha and supports the position of the entire FOWD Board of Directors. Please contact Misha directly at <u>msarkov@pacbell.net</u> or 916-962-0944 if you wish to discuss – noting that this is Misha's private contact information.

Best Wishes,

Tom R. Gray General Manager Fair Oaks Water District 10326 Fair Oaks Boulevard Fair Oaks, CA 95628 (916) 967-5723 <u>tgray@fowd.com</u> "It is amazing what can be accomplished when you don't care who gets the credit" Data related to FOWD Comment No. 2 SJWD Board Meeting August 28, 2019 Data related to FOWD Comment No. 3 SJWD Board Meeting August 28, 2019



II. PUBLIC FORUM

A member of the public addressed the Board and voiced concern regarding the increasing cost of utility bills and suggested the Board figure out how to control the escalating costs.

III. CONSENT CALENDAR

All items under the consent calendar are considered to be routine and are approved by one motion. There will be no separate discussion of these items unless a member of the Board, audience, or staff request a specific item removed after the motion to approve the Consent Calendar.

President Rich removed Consent Item #6 from the agenda at the request of GM Helliker.

1. Minutes of the Board of Directors Meeting, May 22, 2019 (W & R) Recommendation: Approve draft minutes

2. Annual Paving Contract Renewal (W & R)

Recommendation: Authorization and approval to exercise the second year contract renewal with Sierra National Asphalt (SNA) for the annual paving services agreement in the amount of \$51,717.64

3. Annual Installation Services Contract (R)

Recommendation: Authorization and approval to award the Annual Installation Services agreement for FY 2019/20 to Rawles Engineering Inc. in the amount of \$217,940

4. Accessibility Transition Plan (W & R)

Recommendation: Accept the Accessibility Transition Plan

5. Regional Water Meter Replacement Program MOU – Amendment #1 (W & R)

Recommendation: Authorization of the General Manager to execute Amendment #1 to the Water Meter Consortium Memorandum of Understanding for the Regional Water Meter Replacement Planning Study for the amount of \$95,869 and authorizing a total budget of \$106,000 (includes 10% contingency)

6. 48-in Bypass Pipeline Rehabilitation Project (W)

Recommendation: Consider a motion to approve entering into an agreement with J. Fletcher Creamer & Son, Inc. for construction of the improvements

7. Hinkle Reservoir Outage Operations Planning Project (W)

Recommendation: Consider a motion to approve entering into a professional services agreement with HDR Engineering, Inc. for the amount of \$196,800 and

Data related to FOWD Comment No. 4 SJWD Board Meeting August 28, 2019

STAFF REPORT



To: Engineering Committee

From: Tony Barela, Operations Manager

Date: August 23, 2019

Subject: SSWD Antelope Transmission Pipeline Inspection

RECOMMENDED ACTION

Staff requests a recommendation from the Committee for a Board motion to approve a contract with Aquam Pipe Diagnostics (Aquam) related to the Sacramento Suburban Water District (SSWD) Antelope Transmission Pipeline (ATP) Inspection in the amount up to \$180,500 and authorizing a total budget of \$198,500 (includes 10% contingency).

BACKGROUND

In the late 1990s there was a large amount of anthracite and filter sand inadvertently released from the Water Treatment Plant (WTP) into the Wholesale Transmission System which then extended into all of the Wholesale Agencies Retail Distribution Systems. After the release there was a large cleanup effort throughout the Wholesale system to remove the material from the pipelines. However, periodically, sand reappears in the system, typically showing up in and clogging customer's service lines. These occurrences are becoming rare, but do occur.

Recently during flushing operations of the ATP, SSWD staff discovered sand and anthracite material discharging with the water. SSWD's staff collected the material and shared it with San Juan Water District (District) staff (See Figure 1). The material appears to be filter sand and anthracite from the WTP. There have been no releases of material from the plant since the 1990's release; therefore, we believe this to be material from that time.



Figure 1: Sand and Anthracite Material

Due to concerns of the sand material making its way into SSWD's Retail Service Area, SSWD has requested that the District perform a CCTV inspection of the pipeline to determine if the material has been removed or if there is a larger problem residing within the pipeline.

The District and SSWD staff have agreed that the initial CCTV inspection should include two 3,000-ft pipeline reaches that include the deepest low points ("bellies") in the 6.9 Mile long pipeline. These bellies or low spots in the pipeline are the most likely place where material may settle. Additionally, the District will inspect a 3,000-ft section of the Cooperative Transmission Pipeline (CTP) to ensure that there is isn't additional material in the pipeline that has not mobilized.

STAFF REPORT

To: Board of Directors

From: Lisa Brown, Customer Service Manager

Date: August 28, 2019

Subject: Lucy & Company FY2019-20 Public Information Agreement

RECOMMENDED ACTION

Approve the service agreement with Lucy & Company for public information and marketing services to be provided in fiscal year 2019-2020. Services shall not exceed \$105.530.

BACKGROUND

The Public Information Committee recommended that public information and marketing services be provided by Lucy & Company for fiscal year 2019-20. The scope of work entails activities for both retail and wholesale. Retail work shall include assistance with the WaterGram, development and posting of electronic media, assistance with outreach materials, video creation, team meeting participation and project management. Services shall not exceed \$72,365. Wholesale work shall include assistance with the consumer confidence report production, development and posting of electronic media, assistance with media relations, and project management. Services shall not exceed \$33,165.

FINANCIAL CONSIDERATIONS

Funding for recommended services are included in the FY2019-20 public information operations budget.

ATTACHMENT

Services Agreement Lucy & Co 2019-20 Public Outreach Scope

AGREEMENT BETWEEN SAN JUAN WATER DISTRICT AND LUCY & CO FOR SERVICES RELATING TO RETAIL AND WHOLESALE PUBLIC OUTREACH 2019-2020

THIS AGREEMENT is made this <u>July 25, 2019</u>, in Granite Bay, California, between the San <u>Juan Water District</u> ("District"), a California public agency, and Lucy & Co, a California Corporation/ ("Consultant"), concerning <u>Retail and Wholesale Public Outreach 2019-2020 (the</u> "Work"). The parties agree as follows:

1. <u>Scope of Work</u>. Consultant shall perform the work described in <u>Exhibit A</u> attached hereto and incorporated herein, and described as follows: Retail & Wholesale Public Outreach 2019-2020 (the "Work"). Consultant shall: (a) provide all labor, equipment, material and supplies required or necessary to properly, competently, and completely perform the Work under this Agreement; and (b) determine the method, details and means of doing the Work.

2. <u>Compensation</u>.

a. In exchange for the Work, District shall pay to Consultant a fee based on the fee arrangement described on Exhibit A attached hereto and incorporated herein.

b. The total fee for the Work shall not exceed \$105,530. There shall be no compensation for extra or additional work or services by Consultant unless approved in advance in writing by District. Consultant's fee shall include all of Consultant's costs and expenses related to the Work.

c. At the end of each month, Consultant shall submit to District an invoice for the Work performed during the preceding month. The invoice shall include a brief description of the Work performed, the dates of Work, number of hours worked and by whom (if payment is based on time), and an itemization of any reimbursable expenditures. If the Work is satisfactorily completed and the invoice is accurately computed, District shall pay the invoice within 30 days of its receipt.

3. <u>Term and Termination</u>.

a. This Agreement shall take effect on the above date and continue in effect until completion of the Work, unless sooner terminated as provided below. Time is of the essence in this Agreement. Consultant shall complete the Work no later than June 30, 2020.

b. This Agreement may be terminated at any time upon 10 days' advance written notice. In the event of such termination, Consultant shall be fairly compensated for all work performed to the date of termination as calculated by District based on the above fee and payment provisions. Compensation under this subsection shall not include any termination-related expenses, cancellation or demobilization charges, or lost profit associated with the expected completion of the Work or other such similar payments relating to Consultant's claimed benefit of the bargain.

4. <u>Professional Ability of Consultant</u>. Consultant represents that it is specially trained and experienced, and possesses the skill, ability, knowledge and certification, to competently perform the Work provided by this Agreement. District has relied upon Consultant's training, experience, skill, ability, knowledge and certification as a material inducement to enter into this Agreement. All Work

performed by Consultant shall meet the standard of care and quality ordinarily to be expected of competent professionals in Consultant's field.

5. <u>Conflict of Interest</u>. Consultant (including its principals, associates and professional employees) represents and acknowledges that: (a) it does not now and shall not acquire any direct or indirect investment, interest in real property or source of income in the area covered by this Agreement or that would be affected in any manner or degree by the performance of Consultant's services under this Agreement; and (b) no person having any such interest shall perform any portion of the Work. The parties agree that Consultant is not a designated employee within the meaning of the Political Reform Act and District's conflict of interest code because Consultant will perform the Work independent of the control and direction of the District or of any District official, other than normal contract monitoring, and Consultant possesses no authority with respect to any District decision beyond the rendition of information, advice, recommendation or counsel. Consultant shall not engage in any conduct or other employment or business that would be incompatible with or unreasonably interfere with its obligations under this Agreement, that would create a conflict of interest, or that would reflect unfavorably upon the interests of District.

6. <u>Consultant Records</u>.

a. Consultant shall keep and maintain all ledgers, books of account, invoices, vouchers, canceled checks, and other records and documents evidencing or relating to the Work and charges for services, expenditures and disbursements for the Work for a minimum period of three years (or for any longer period required by law) from the date of final payment to Consultant under this Agreement. District may inspect and audit such books and records, including source documents, to verify all charges, payments and reimbursable costs under this Agreement.

b. In accordance with California Government Code section 8546.7, the parties acknowledge that this Agreement, and performance and payments under it, are subject to examination and audit by the State Auditor General for three years following final payment under the Agreement.

7. <u>Ownership of Documents</u>.

a. Every report, study, spreadsheet, worksheet, plan, blueprint, specification, drawing, map, photograph, computer model, computer disk, magnetic tape, CAD data file, GIS data file, computer software and any other document or thing prepared by Consultant under this Agreement and provided to District ("Work Product") shall be the sole and exclusive property of District, and District shall have the perpetual, world-wide right to use, reuse, reproduce, publish, display, broadcast and distribute the Work Product and to prepare derivative and additional documents or works based on the Work Product without further compensation to Consultant or any other party. Consultant may retain a copy of any Work Product and use, reproduce, publish, display, broadcast and distribute and prepare derivative and additional documents or works based on any Work Product; provided, however, that Consultant shall not provide any Work Product to any third party without District's prior written approval, unless compelled to do so by legal process.

b. If any Work Product is copyrightable, Consultant may copyright the same, except that, as to any Work Product that is copyrighted by Consultant, District reserves a royalty-free, nonexclusive, world-wide, and irrevocable license to use, reuse, reproduce, publish, display, broadcast and distribute the Work Product and to prepare derivative and additional documents or works based on the Work Product. If District reuses or modifies any Work Product for a use or purpose other than that intended by the scope of work under this Agreement, then District shall hold Consultant harmless against all claims, damages, losses and expenses arising from such reuse or modification.

c. For Work Product provided to District in paper format, upon request by District, Consultant agrees to provide the Work Product to District in an appropriate and usable electronic format (e.g., Word file, Excel spreadsheet, Adobe pdf, AutoCAD file).

8. <u>Compliance with Laws; Safety of Work.</u>

a. Consultant shall perform the Work in compliance with all applicable federal, California, and local laws and regulations, including applicable anti-discrimination and anti-harassment laws, and to give all notices required by any such law or regulation. Consultant also shall possess, maintain and comply with all federal, state and local permits, licenses, certificates, and approvals that may be required for it to perform the Work. In accordance with California Code of Regulations Title 13, section 2022.1(g), Consultant shall comply with all federal, state and local air pollution control laws and regulations applicable to the Consultant and its Work.

b. To the extent applicable to the Work, Consultant shall be solely responsible for all safety of the Work and workers under its direction and control during the performance of the Work. The requirements of this subsection 8.b shall apply continuously and not be limited to normal working hours. Consultant shall comply with all federal, state and local safety laws, regulations, ordinances, and codes applicable to the Work. All labor, materials and supplies employed by Consultant on the Work shall be in strict accordance with all applicable State, Federal and local laws, rules, regulations, and codes. Consultant shall carefully instruct all personnel working in potentially hazardous work areas as to potential dangers and shall provide such necessary safety equipment and instruction as is necessary to prevent injury to personnel and damage to property. If applicable to the Work under this Agreement, Consultant shall have at least the following safety programs in place: (i) an Injury/Illness Prevention Program that complies with the requirements of Section 3203 of Title 8 of the California Code of Regulations; (ii) a written Hazard Communication Program that complies with the requirements of Section 5194 of Title 8 of the California Code of Regulations, including the requirements of 8 C.C.R. section 5194(e) and Proposition 65; and (iii) a Confined Space Entry Program that complies with the requirements of Sections 5156-5158 of Title 8 of the California Code of Regulations. Nothing in this subsection 8.b is intended to limit Consultant's obligations and liability for complying with any applicable federal or state safety laws, regulations, ordinances, and codes not specifically enumerated or mentioned herein.

c. Consultant may perform some of the Work pursuant to funding provided to District by various federal and/or state grant and/or loan agreement(s) that impose certain funding conditions on District and sub-recipients (the "Funding Conditions"). For any such Work, if District informs Consultant about the Funding Conditions, then Consultant shall comply with and be subject to the Funding Conditions that apply to District's contractors and consultants performing the Work, including, but not limited to, provisions concerning record keeping, retention, and inspection, audits, state or federal government's right to inspect Consultant's work, nondiscrimination, workers' compensation insurance, drug-free workplace certification, and, compliance with the Americans with Disabilities Act and related State laws.

9. <u>**Confidentiality of Documents and Information.**</u> Consultant shall keep in strict confidence all Work Product and other documents and information provided to, shared with or created by Consultant in connection with the performance of the Work under this Agreement or during its time as

a District consultant (collectively "Information"). Consultant shall not use any Information for any purpose other than the performance of the Work under this Agreement, unless otherwise authorized in writing by District. Consultant shall not disclose any Information to any person or entity not connected with the performance of the Work under this Agreement, unless otherwise authorized in advance in writing by District.

10. Professional Liability Insurance. Consultant shall maintain professional liability insurance as shall protect against claims based on alleged errors or negligent acts or omissions which may arise from the Work or from Consultant's operations or performance under this Agreement, whether any such claim is made during or subsequent to the term of this Agreement, and whether such operations or performance be by Consultant or its employees, subcontractors, agents or anyone else employed by any of the foregoing. Coverage is to be endorsed to include contractual liability. Industry standard requires a \$2,000,000 per claim and \$2,000,000 aggregate minimum. District will accept a \$1,000,000 per claim and \$1,000,000 aggregate minimum from Consultant. Said policy shall be continued in full force and effect during the term of this Agreement and for a period of five years following the completion of the Work. In the event of termination of said policy, new coverage shall be obtained for the required period to insure for the prior acts of Consultant during the course of performing services under the terms of this Agreement. Consultant shall provide to District a certificate of insurance on a form acceptable to the District indicating the deductible or self-retention amounts and the expiration date of said policy, and shall provide renewal certificates within 10 days after expiration of each policy term. Any deductible or self-insured retention must not exceed \$50,000, unless authorized in writing by District prior to Consultant beginning the Work. The insurance is to be placed with insurers licensed to do business by and in good standing with the California Department of Insurance, with a current A.M. Best's rating of A:VII or better unless otherwise approved in advance by District.

11. <u>General Insurance</u>.

a. Consultant, at its sole cost and expense, shall procure and maintain for the duration of this Agreement the following types and limits of insurance: [NOTE: The general liability limits below may be adjusted depending on the overall cost and complexity of the Work, the cost of obtaining the recommended amount of coverage, and the risks involved in the Work.]

Туре	Limits	Scope
Commercial General Liability	\$2,000,000 per occurrence, or the full per occurrence limits of the policies available, whichever is greater, for general liability, blanket contractual liability, bodily injury, personal injury and property damage.	At least as broad as ISO Occurrence Form CG 0001.
Automobile Liability	\$2,000,000 per accident for bodily injury, including death, and property damage.	At least as broad as ISO Business Auto Coverage Form CA 0001 (Code 1, any auto).
Workers' Compensation	California statutory limits.	
Employer's Liability	\$1,000,000 per accident for bodily	

b. If Commercial General Liability Insurance or other form with a general aggregate limit or products-completed operations aggregate limit is used, either the general aggregate limit shall apply separately to the Work/location (with the ISO CG 2503, or ISO CG 2504, or insurer's equivalent endorsement provided to District), or the general aggregate limit and products-completed operations aggregate limit shall be twice the required occurrence limit.

c. The general liability and automobile liability policies will be endorsed to name District, and its directors, officers, employees, authorized volunteers, and agents, as additional insureds regarding liability arising out of this Agreement using an ISO endorsement form at least as broad as CG 2010 1185 or both CG 20 37 and CG 20 38 04 13 forms (if later revisions used) as respects: liability arising out of activities performed by or on behalf of Consultant; products and completed operations of Consultant; premises owned, occupied or used by Consultant; and automobiles owned, leased, hired or borrowed by Consultant. The policies shall contain no special limitations on the scope of protection afforded to District, and its directors, officers, employees, authorized volunteers, and agents.

d. Each insurance policy will be endorsed to state that coverage will not be canceled, except after 30 days' prior written notice to the District (10 days for non-payment of premium).

e. The workers' compensation policy will be endorsed to include a waiver of subrogation against the District and its directors, officers, employees, authorized volunteers, and agents.

f. If Consultant's firm owns no motor vehicles, Consultant agrees to obtain Business Automobile liability insurance in compliance with this Agreement should any motor vehicle be acquired during the term of this Agreement. Such Business Automobile coverage shall be at least as broad as Insurance Services Office Automobile Liability form CA 0001 (3-06 ed.) Code 1, any auto. Non-Owned and Hired Automobile liability insurance is waived if Consultant's firm does not own any motor vehicles and such coverage is provided by a hired and non-owned auto endorsement to the Commercial General Liability policy described in Section 11(a), above.

g. Consultant's coverage will be endorsed to be primary and apply separately to each insurer against whom claim is made or suit is brought, except with respect to the limits of the insurer's liability, and District's insurance or self-insurance, if any, will be excess and will not contribute with Consultant's insurance (at least as broad as ISO endorsement CG 20 01).

h. Insurance is to be written on policy forms acceptable to District and be placed with insurers with a current A.M. Best's rating of A:VII or better and that are admitted to do business and in good standing in California, unless otherwise acceptable upon notice to and approval by District. In the case of Workers' Compensation and Employer's Liability Insurance, coverage provided by the California State Compensation Insurance Fund is acceptable.

i. No later than its execution of this Agreement and then annually thereafter, Consultant will provide to District the following proofs of insurance: (a) certificate(s) of insurance evidencing all required coverages under this Section 11 on Acord Form 25 or insurer's equivalent; and (b) additional insured endorsement(s), signed by an insurer representative evidencing the required coverages and endorsements required hereunder. Consultant may not commence the Work until District has approved all insurance coverages and documentation, unless otherwise agreed by District in writing. District reserves the right to review and reject any certificates or endorsements that are not in compliance with this Section 11 and to require Consultant to obtain the appropriate coverages and amendatory

endorsements prior to starting the Work.

j. The requirements as to the types, limits, and District's approval of insurance coverage to be maintained by the Consultant are not intended to and shall not in any manner limit or qualify the liabilities and obligations assumed by Consultant under this Agreement. In addition, in the event any change is made in the insurance carrier, policies or nature of coverage required under this Agreement, Consultant shall notify District prior to making such changes.

k. Consultant shall ensure that all required insurance coverages are maintained throughout the term of this Agreement. If any of the required coverages expire during the term of this Agreement, Consultant shall deliver renewal certificates and any required endorsements to District at least 10 days before the expiration date.

l. Consultant's insurance shall apply separately to each insured against whom claim is made or suit is brought, except with respect to the limits of the insurer's liability.

m. Insurance deductibles or self-insured retentions must be declared by Consultant, and such deductibles and retentions shall be approved by District before Consultant commences the Work. At the election of District, Consultant shall either: (1) reduce or eliminate such deductibles or self-insured retentions; or (2) procure a bond which guarantees payment of losses and related investigations, claims administration, and defense costs and expenses.

n. Consultant shall, upon demand of District, deliver to District such policy or policies of insurance required under this Section 11 and the receipts for payment of premiums thereon.

12. <u>Indemnification</u>.

a. To the fullest extent permitted by law, Consultant shall immediately indemnify, defend (with counsel approved by District), protect, and hold harmless District, and its directors, officers, employees, authorized volunteers, and agents from and against any and all actions, judgments, legal or administrative proceedings, arbitrations, claims, demands, damages, liabilities, interest, and costs (including, without limitation, attorney's, expert witness and consultant fees and expenses, fines, penalties, and litigation costs and expenses) of every nature ("claims" or "claim"), arising out of, pertaining to or in any way connected with the negligence, recklessness or willful misconduct of Consultant's, or its employees', agents' or subcontractors', negligence, recklessness or willful misconduct arising out of or in any manner directly or indirectly connected with the Work to be performed under this Agreement, however caused, regardless of any negligence of District, or its directors, officers, employees, authorized volunteers, or agents (including passive negligence), except if caused by the sole negligence or willful misconduct or active negligence of District, or its directors, officers, employees, authorized volunteers, or agents, or as otherwise provided or limited by law.

b. Consultant's obligations under this indemnification provision shall survive the completion of Work under, or the termination of, this Agreement. Submission of insurance certificates or submission of other proof of compliance with the insurance requirements in this Agreement does not relieve Consultant from liability under this provision. The obligations of this provision shall apply whether or not such insurance policies shall have been determined to be applicable to any claims.

c. By executing this Agreement, Consultant specifically acknowledges that: (1) the duty to defend provided in this indemnification provision is a separate and distinct obligation from

Consultant's duty to indemnify District; (2) Consultant shall defend District and other indemnified parties in any legal, equitable, administrative, or special proceedings asserting a claim covered by this indemnity, including any claims under the Americans with Disabilities Act or other federal or state disability access or discrimination laws; (3) Consultant shall pay and satisfy any judgment, award or decree that may be rendered against District, or its directors, officers, employees, authorized volunteers, or agents, in any and all suits, actions, or other legal or administrative proceedings asserting a claim covered by this indemnity and otherwise not barred by subsection (a) of this Section 12; and (4) Consultant shall reimburse District, or its directors, officers, employees, authorized volunteers, or agents, for any and all legal expenses and costs incurred by each of them in connection therewith or in enforcing the indemnity herein provided.

13. <u>Subcontractors</u>. No subcontract shall be awarded nor any subcontractor engaged by Consultant without District's prior written approval. Consultant shall be responsible for requiring and confirming that each approved subcontractor meets the minimum insurance requirements specified in Sections 10 and 11 of this Agreement. Any approved subcontractor shall be covered by Consultant's insurance in accordance with the insurance requirements of Sections 10 and 11 of this Agreement or such subcontractor shall obtain the required insurance coverages and provide proof of same to District in the manner provided in Section 11 of this Agreement.

14. <u>Independent Contractor</u>. It is expressly understood and agreed by the parties that Consultant's relationship to District is that of an independent contractor. All persons hired by Consultant and performing the Work shall be Consultant's employees or agents. Consultant and its officers, employees, subcontractors, and agents are not District employees, and they are not entitled to District employment salary, wages or benefits. Consultant shall pay, and District shall not be responsible in any way for, the salary, wages, workers' compensation, unemployment insurance, disability insurance, tax withholding, and benefits to and on behalf of Consultant's employees. Consultant shall, to the fullest extent permitted by law, indemnify District, and its directors, officers, employees, authorized volunteers, and agents, from and against any and all liability, penalties, expenses and costs resulting from any adverse determination by the United States Internal Revenue Service, California Franchise Tax Board or other federal or state agency concerning Consultant's independent contractor status.

15. <u>Entire Agreement</u>. This Agreement and the attached exhibits represent the sole, final, complete, exclusive, and integrated expression and statement of the terms of the agreement between District and Consultant concerning the Work. There are no written or oral agreements, conditions, representations, warranties, or promises with respect to the subject matter of this Agreement except those contained in or referred to in this writing. No modification of this Agreement shall be effective unless and until such modification is evidenced by a writing signed by both parties to this Agreement.

16. <u>Successors and Assignment</u>. This Agreement shall be binding on, and inure to the benefit of, the heirs, successors, and assigns of the parties. However, Consultant agrees that it will not subcontract, assign, transfer, convey, or otherwise dispose of this Agreement or any part thereof, or its rights, title or interest therein, or its power to execute the same without the prior written consent of District, which shall be given or refused in the District's sole discretion.

17. <u>Severability</u>. If any part of this Agreement is held to be void, invalid, illegal or unenforceable, then the remaining parts will continue in full force and effect and be fully binding, provided that each party still receives the benefits of this Agreement.

18. <u>No Waiver of Rights</u>. Any waiver at any time by either District or Consultant of its rights as to a breach or default of this Agreement shall not be deemed to be a waiver as to any other breach or default. No payment by District to Consultant shall be considered or construed to be an approval or acceptance of any Work or a waiver of any breach or default.

19. <u>Interpretation</u>. District and Consultant each had the opportunity to consult independent counsel in the negotiation and execution of this Agreement. For the purposes of interpretation of this Agreement, neither party will be deemed to have been its drafter.

20. <u>Governing Law and Venue</u>. This Agreement will be governed by and construed in accordance with the laws of the State of California. The state superior or federal district court where District's office is located shall be venue for any litigation concerning the enforcement or construction of this Agreement.

21. <u>Notices</u>. Any notice or other communication required or permitted to be given under this Agreement will be in writing and will be deemed to be properly given if delivered, mailed or sent by facsimile or e-mail in the manner provided in this Section 21, to the following persons:

Consultant:
Lucy & Co
Attn: Lucy Eidam
1614 19 th Street
Sacramento, CA 95811
E-mail: lucy@lucycompanypr.com

If sent by mail, any notice, delivery or other communication will be effective or deemed to have been given three days after it has been deposited in the United States mail, with postage prepaid, and addressed as set forth above. If sent by e-mail, any notice, delivery or other communication will be deemed to have been given only after it has been confirmed in writing as received. If delivered personally or by commercial overnight delivery service, any such notice, delivery or other communication will be deemed to have been given on the date of delivery. Either party may change that party's address or designated representative by giving written notice of the change to the other party in the manner provided in this Section 21.

22. The following provisions apply to certain services performed by Consultant as part of the Work that may constitute "public work" subject to the prevailing wage and related laws, including inspection and land surveying work subject to Labor Code sections 1720(a) and 1770, et seq., and maintenance work as defined under section 16000 of Title 8 of the California Code of Regulations ("Prevailing Wage Work"). If Consultant is unsure as to the applicability of these sections, District recommends that Consultant consult with its attorney or contact the Department of Industrial Relations for clarification. If Consultant performs Prevailing Wage Work under this Agreement, then Consultant agrees that it will comply with the following provisions:

a. <u>Prevailing Wages</u>. The prevailing rates of per diem wages shall be those determined by the Department of Industrial Relations, Division of Labor Statistics and Research, Prevailing Wage Unit. If the prevailing wage for a category of work subject to the State prevailing wage laws has not been established by the Department of Industrial Relations' Prevailing Wage Unit, Consultant should obtain a determination of the wages to be paid from the Unit. Consultant agrees to pay all workers performing

Prevailing Wage Work not less than the general prevailing rate of per diem wages for work of a similar character in the locality of District, and not less than the general rate of per diem wages for holiday and overtime work, as established pursuant to the California Labor Code and regulations and orders issued thereunder. A copy of the applicable prevailing rate of per diem wages is available to any interested person at the administrative offices of District or from the Department of Industrial Relations, Division of Labor Statistics and Research, Prevailing Wage Unit. Consultant shall obtain and post a copy of such prevailing wage rates at the job site. Consultant also shall comply with the provisions of California Labor Code section 1775, including but not limited to provisions which require Consultant to (a) forfeit as a penalty not more than the sum of two hundred dollars (\$200) and not less than forty dollars (\$40) for each calendar day or portion thereof for each worker (whether employed by Consultant or subcontractor) paid less than the stipulated prevailing rates for any Prevailing Wage Work done under this Agreement in violation of the provisions of the California Labor Code; and (b) pay each such worker the difference between the prevailing wage rate and the amount paid to each such worker for each calendar day or portion thereof for which said worker was paid less than the prevailing rate.

b. <u>Eight-Hour Day Limitation</u>. Consultant agrees that 8 hours' labor shall constitute a day's work, and that no worker in the employ of Consultant or any subcontractor performing or contracting to perform Prevailing Wage Work shall work more than 8 hours in any one calendar day and 40 hours in any one calendar week; provided that subject to California Labor Code section 1815, a worker may perform Prevailing Wage Work in excess of 8 hours per day or 40 hours per week at not less than one and one-half times the basic rate of pay. Except as provided above for overtime, Consultant shall forfeit as a penalty the sum of \$25 for each worker employed in the execution of this Agreement by it or by any subcontractor under it and performing Prevailing Wage Work for each calendar day during which such worker is required or permitted to work more than 8 hours in any one day and 40 hours in any one calendar week in violation of California Labor Code sections 1810 through 1815.

c. <u>Payroll Records</u>. Consultant and each subcontractor shall keep an accurate payroll record showing the name, address, social security number, work classification, straight time and overtime hours worked each day and week, and the actual per diem wages paid to each journeyperson, apprentice, worker or other employee employed in connection with Prevailing Wage Work, and shall make such payroll records available for inspection, in accordance with the requirements of California Labor Code section 1776. Consultant shall be responsible to ensure compliance with section 1776, whose provisions are incorporated herein by this reference. Consultant's failure to comply with the requirements of Labor Code section 1776 may result in the imposition of the penalties provided in subdivision (h) thereof.

d. <u>Employment of Apprentices</u>. Consultant shall comply with, and take such actions as necessary to effectuate, the employment of apprentices' requirements as set forth in California Labor Code sections 1777.5, 1777.6 and 1777.7 in connection with Prevailing Wage Work.

IN WITNESS WHEREOF, the parties execute this Agreement on the day and year first above written.

SAN JUAN WATER DISTRICT:

LUCY & CO:

By: _

Paul Helliker, General Manager

By: _____

Lucy Eidam, President

2019-20 PUBLIC OUTREACH SCOPE

SAN JUAN WATER

PRESENTED BY

The log

6 1 3



Introduction

Lucy & Company developed the following scope and estimated budget for the 2019/20 fiscal year to continue to assist San Juan Water District with their public outreach communications.

For fiscal year 2019/20, San Juan staff will continue to manage activities in-house like updating and uploading information to the website, working with regional partners and managing the majority of the public affairs activities.

Lucy & Company will help:

- Position San Juan Water District as a leading, customer service-oriented water provider, delivering high-quality water supplies at fair rates.
- **Provide information in a transparent manner** to sustain and/or build trust among customers and stakeholders.
- Educate and inform customers about their water supply and water quality.
- **Raise awareness about capital improvement projects,** why they are necessary and why it is important to invest in them.
- **Promote customer service and events** in a timely manner to extend these opportunities to customers and encourage their participation.

	San Juan Retail	
Task	Activities	Frequency
 Newsletter/WaterGram Three trifold, full-length newsletter inserts Three, 1/3-page inserts 	 Create and maintain annual and ongoing production calendars Develop content outlines Write and edit copy Facilitate design and design edits Provide final delivery of files for production (assumes client pays for direct costs for delivery) Design one additional bill insert 	Year-round with monthly activities
Electronic Media (social media and e-blasts)	 Provide bi-weekly editorial content for Facebook and Twitter Develop recommendations for paid Facebook boosts and advertisements to help amplify events and calls to action and announce timely news Develop content outlines for monthly e- blasts Provide copy for e-blasts to share retail news (includes one to two topics; one major news announcement and/or event updates, up to 12 e-blasts) Revise content for, program and send bi- monthly e-blasts with WaterGram content (6) Track metrics and provide report and recommendations in annual analytics report (end of year) 	Bi-monthly for social media and monthly e- blasts
Outreach Materials	 Provide ongoing assistance with outreach materials development as needed including videos, flyers, infographics and photoshoots (includes up to two additional materials as needed) Facilitate design and design edits Update style guide to reflect brand used consistently in materials and design PPT template Develop rates one-sheet Develop rates video 	Ongoing One-time activity, complete by February 2020 Assumes up to six
Team Meetings	• Prepare for and participate in planning meetings with the PI committee, San Juan	Assumes up to six meetings
	 staff and/or board of directors For team meeting, provide recaps with summary of next steps, as applicable 	

finalize report content, design, printing, production and delivery Proof and edit report for quality control and make design edits Coordinate delivery and reporting of delivery for compliance (assumes client pays for direct costs for delivery) Quarterly Electronic Media Develop and distribute quarterly e-blasts to San Juan's stakeholder contact database Quarterly Outreach Materials Develop one outreach mailer to update wholesale agency customers about capital improvement and other projects One-time project Develop outline and copy; facilitate edits Design newsletter One-time project Coordinate delivery) Develop and provide outreach toolkits for each agency's use on a semi-annual basis (spring/fall) Semi-annual basis (spring/fall)		San Juan Wholesale	
finalize report content, design, printing, production and delivery Proof and edit report for quality control and make design edits Coordinate delivery and reporting of delivery for compliance (assumes client pays for direct costs for delivery) Quarterly Electronic Media Develop and distribute quarterly e-blasts to San Juan's stakeholder contact database Quarterly Outreach Materials Develop one outreach mailer to update wholesale agency customers about capital improvement and other projects One-time project Develop outline and copy; facilitate edits Design newsletter One-time project Coordinate delivery) Develop and provide outreach toolkits for each agency's use on a semi-annual basis (spring/fall) Semi-annual basis (spring/fall)	Task	Activities	Frequency
 b) to San Juan's stakeholder contact database Maintain Wholesale database Maintain Wholesale database Outreach Materials Develop one outreach mailer to update wholesale agency customers about capital improvement and other projects Develop outline and copy; facilitate edits Design newsletter Coordinate changes from wholesale agency members Coordinate delivery with printer/mail house (assumes client pays for direct costs for delivery) Develop and provide outreach toolkits for each agency's use on a semi-annual basis (spring/fall) Develop up to three videos and coordinate half day photoshoot of new staff (Intake, treatment, distribution + ½ day photoshoot) 	CCR	 finalize report content, design, printing, production and delivery Proof and edit report for quality control and make design edits Coordinate delivery and reporting of delivery for compliance (assumes client 	One-time project
 berefor one outeration materies to topeated and the projects Develop outline and copy; facilitate edits Design newsletter Coordinate changes from wholesale agency members Coordinate delivery with printer/mail house (assumes client pays for direct costs for delivery) Develop and provide outreach toolkits for each agency's use on a semi-annual basis (spring/fall) Develop up to three videos and coordinate half day photoshoot of new staff (Intake, treatment, distribution + ¹/₂ day photoshoot) 	Electronic Media	to San Juan's stakeholder contact database	Quarterly
	Outreach Materials	 wholesale agency customers about capital improvement and other projects Develop outline and copy; facilitate edits Design newsletter Coordinate changes from wholesale agency members Coordinate delivery with printer/mail house (assumes client pays for direct costs for delivery) Develop and provide outreach toolkits for each agency's use on a semi-annual basis (spring/fall) Develop up to three videos and coordinate half day photoshoot of new staff (Intake, treatment, distribution + 1/2) 	
Project forecasting and reporting Monthly	Project Management	 Project forecasting and reporting 	Monthly

Budget Estimates

Retail: \$72,365 Wholesale: \$33,165 Total: \$105,530

San Juan Retail

Tasks	Total Hours	President	Project Manager	Project Coordinator	Biz Admin	Total Fees	Dire	ect Costs	Proj	ect TOTAL
Newsletter	115.00	25	65	25		\$ 17,375	\$	4,370	\$	21,745
Electronic Media	160.00	24	64	72		\$ 22,680	\$	-	\$	22,680
Outreach Materials	83.00	12	46	25		\$ 12,120	\$	3,530	\$	15,650
Team Meetings	36.00	24	12			\$ 6,240	\$	-	\$	6,240
ProjectManagement	36.00	12	12		12	\$ 5,100	\$	950	\$	6,050
SUBTOTAL	430.00	97.00	199.00	122.00	12.00	\$ 63,515	\$	8,850	\$	72,365
GRAND TOTAL	430.00	97.00	199.00	122.00	12.00	\$ 63,515	\$	8,850	\$	72,365

San Juan Wholesale

2019 Rates		\$185	\$150	\$120	\$90					
Tasks	Total Hours	President	Project Manager	Project Coordinator	Biz Admin	Total Fees	Direct	t Costs	Projec	t TOTAL
CCR	20.00	6	8	6		\$ 3,030	\$	600	\$	3,630
Electronic Media	53.00	10	28	15		\$ 7,850	\$	-	\$	7,850
Outreach Materials	70.00	15	35	20		\$ 10,425	\$	3,300	\$	13,725
Project Management	48.00	24	12		12	\$ 7,320	\$	640	\$	7,960
SUBTOTAL	191.00	55.00	83.00	41.00	12.00	\$ 28,625	\$	4,540	\$	33,165
GRAND TOTAL	191.00	55.00	83.00	41.00	12.00	\$ 28,625	\$	4,540	\$	33,165

Terms

- Cost estimate does not include services outside the scope of work as described.
- This scope is based on a time and materials basis and tasks will be billed at an hourly rate and will not exceed the budget without advance notice and approval from client.
- Any new tasks will be estimated and approved by the client prior to proceeding.
- Budget and hourly rates are based on a 12-month project as outlined. Activities extending past that period will be subject to new cost estimates, if applicable.
- Copy and design fees based on two rounds of revisions after presentation of first draft.

To: Board of Directors

From: Donna Silva, Director of Finance

Date: August 28, 2019

Subject: Treasurer's Report – Quarter Ending June, 2019

RECOMMENDED ACTION

This report is for information only and will be filed with the meeting minutes.

BACKGROUND

The purpose of the treasurer's report is to update the Board and the public on the status of the District's cash balances and investments, and highlight material changes from one period to another. The scope of this report covers the final quarter of fiscal year 2018-2019, ending June 30, 2019.

The District's investment objectives are established by the Board approved Investment Policy. The Investment Policy is guided and constrained by the California Government Code. The Board periodically reviews and adjusts the Investment Policy to ensure ongoing compliance with the government code and to maximize investment flexibility as permitted. The current Investment Policy has the following objectives for the portfolio:

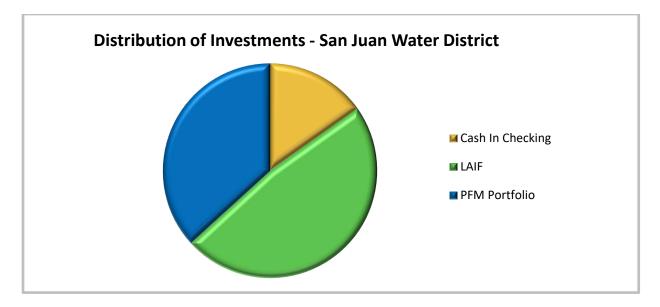
- 1. Safety
- 2. Liquidity
- 3. Yield

Attached is the quarterly Treasurer's Report for the three months ended June 30, 2019.

At March 31, 2019, the end of the previous quarter, the value of the District's total portfolio was \$25.15 million. Since that time, the value of the District's portfolio decreased by about \$568,000 for an ending balance of \$24.6 million as of June 30, 2019. Cash and short-term investments decreased by \$903,720. Medium term investments decreased by \$305,206 and long-term investments increased by \$640,929.

The funds are currently held as follows:

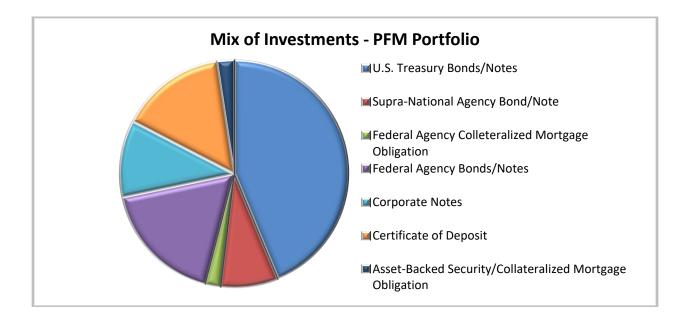
Cash at Banking Institutions	\$	2,048,455
Local Agency Investment Fund (LAIF)		13,145,598
PFM Managed Investment Portfolio		<u>9,383,750</u>
	<u>\$</u>	24,577,803

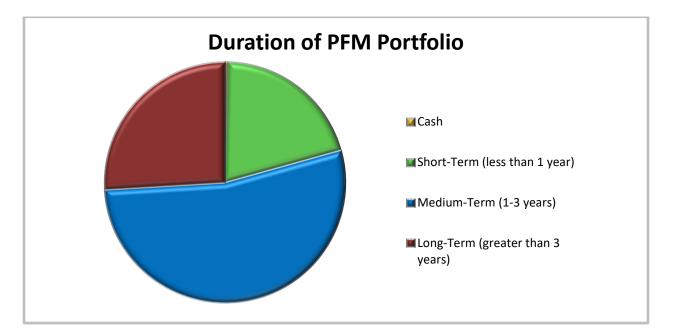


The overall portfolio is diversified with 38% invested in marketable securities (PFM Portfolio), 53% invested in short-term investments that are considered liquid (LAIF) and 8% on deposit with US Bank. Staff, in conjunction with your financial advisors, periodically review the mix of liquid and long-term investments and adjusts the portfolio according to the market conditions and the District's short term cash needs. Staff made a transfer of \$1,000,000 to LAIF on May 29, 2019.

All securities held are in conformance with those permitted by the District's Investment Policy. There are sufficient funds to meet the District's expenditure requirements for the next six months.

The mix and duration of investments are displayed in the following charts:





Continuing the trend from the last two quarters, interest rates continued to decrease.. A recession does not appear to be imminent, U.S. and global economic growth is expected to moderate in the second half of the calendar year amid elevated risks to the economy. The District's portfolio managers will continue to maintain a portfolio duration in line with the benchmark in order to minimize risk and optimize performance relative to the benchmark in the event yields continue to decline.

The portfolio is performing well and continues to outperform the benchmark (Bank of America Merrill Lynch "BAML" 0-5 year Treasury Index) on an historical basis.

	Duration (years)	Quarter Ending 06/30/2019	Past Year	Since Inception
San Juan Water District	2.13	1.58%	4.54%	1.79%
BAML 0-5 Year Treasury Index	2.10	1.60%	4.39%	1.51%

Total Returns - period ending June 30, 2019

San Juan Water District Treasurer's Report June 30, 2019

	Yield %	Par Value	Cost	Current Market Value	Maturity Date
CASH & DEMAND DEPOSITS - US Bank:	na	2,048,454.55	2,048,454.55	2,048,454.55	na
LOCAL AGENCY INVESTMENT FUND (LAIF)	1.111%	13,145,597.58	13,145,597.58	13,145,597.58	na
PFM MONEY MARKET ACCOUNT	na	274,268.76	274,268.76	274,268.76	na
LONG-TERM INVESTMENTS (PFM Investment Portfolio)):				
U.S. Treasury Bonds/Notes:					
US Treasury Notes	1.23%	80,000.00	81,328.13	79,734.40	7/31/2020
US Treasury Notes	1.42%	130,000.00	137,261.72	131,015.56	8/15/2020
US Treasury Notes	1.15%	170,000.00	176,189.06	170,511.36	2/28/2021
US Treasury Notes	1.85%	50,000.00	49,005.86	49,630.85	4/30/2021
US Treasury Notes	1.81%	5,000.00	4,919.34	4,962.50	5/31/2021
US Treasury Notes	1.67%	400,000.00	395,671.88	397,000.00	5/31/2021
US Treasury Notes	1.71%	55,000.00	53,768.95	54,291.00	7/31/2021
US Treasury Notes	1.75%	45,000.00	44,084.18	44,499.02	10/31/2021
US Treasury Notes	1.78%	150,000.00	150,591.80	150,527.40	1/31/2022
US Treasury Notes	2.10%	85,000.00	84,206.44	85,375.19	3/31/2022
US Treasury Notes	2.82%	200,000.00	193,437.50	200,882.80	3/31/2022
US Treasury Notes	2.75%	250,000.00	242,626.95	251,103.50	3/31/2022
US Treasury Notes	1.83%	150,000.00	152,044.92	151,769.55	6/30/2022
US Treasury Notes	1.74%	250,000.00	253,095.70	252,070.25	7/31/2022
US Treasury Notes	2.76%	225,000.00	215,815.43	225,158.18	9/30/2022
US Treasury Notes	2.80%	185,000.00	178,828.52	186,618.75	10/31/2022
US Treasury Notes	2.74%	185,000.00	175,027.34	183,518.52	2/28/2023
US Treasury Notes	2.44%	155,000.00	149,290.43	153,710.40	3/31/2023
US Treasury Notes	2.28%	95,000.00	90,977.34	93,174.20	7/31/2023
US Treasury Notes	2.44%	160,000.00	151,993.75	156,924.96	7/31/2023
US Treasury Notes	2.25%	145,000.00	148,811.91	151,689.29	9/30/2023
US Treasury Notes	2.52%	150,000.00	151,517.58	156,304.65	11/15/2023
US Treasury Notes	2.52%	260,000.00	255,348.44	264,154.02	11/30/2023
US Treasury Notes	2.56%	15,000.00	15,044.53	15,564.84	12/31/2023
US Treasury Notes	1.90%	125,000.00	125,566.41	126,362.25	4/30/2024
Subtotal		3,720,000.00	3,676,454.11	3,736,553.44	
Supra-National Agency Bond/Note					
Int'I Bank of Reconstruction & Dev Notes	1.60%	100,000.00	100,540.00	99,928.60	10/7/2019
Int'I Bank of Reconstruction & Dev Notes	1.64%	180,000.00	179,568.00	179,095.14	9/12/2020
Inter-American Development Bank	1.81%	175,000.00	176,622.09	175,434.00	11/9/2020
International Finance Corp Note	2.35%	80,000.00	79,764.80	80,423.20	1/25/2021
Int'I Bank of Reconstruction & Dev Notes	2.83%	90,000.00	89,789.40	91,663.38	7/23/2021
Subtotal		625,000.00	626,284.29	626,544.32	
Federal Agency Colleteralized Mortgage Obligation	on				
FHLMC Series KP03 A2	1.10%	775.80	783.54	774.47	7/1/2019
Fannie Mae Series 2015-M13 ASQ2	1.08%	145.01	146.46	144.74	9/1/2019
FNA 2018-M5 A2	2.27%	73,937.02	75,407.72	75,389.83	9/25/2021
FHLMC Multi-family Structured P	2.20%	100,000.00	100,625.00	101,432.60	1/25/2022
FHLMC Multi-family Structured P	2.46%	100,000.00	100,250.00	101,474.15	6/25/2022
FHLMC Series K721 A2	2.61%	100,000.00	100,851.56	102,617.37	8/25/2022
Subtotal		374,857.83	378,064.28	381,833.16	

continued	Yield %	Par Value	Cost	Current Market Value	Maturity Date
Federal Agency Bonds/Notes:					
FNMA Benchmark Note	0.93%	260,000.00	259,563.20	259,684.88	8/2/2019
FHLB Global Note	0.94%	240,000.00	239,539.20	239,688.48	8/5/2019
FNMA Notes	1.05%	100,000.00	99,844.00	99,810.20	8/28/2019
FJLB Notes	1.38%	135,000.00	134,968.95	134,630.10	11/15/2019
FNMA Notes	1.60%	170,000.00	169,484.90	169,151.36	7/30/2020
Fannie Mae Notes	2.55%	100,000.00	99,851.00	101,166.50	4/13/2021
Fannie Mae Notes	2.98%	260,000.00	258,770.20	270,788.18	9/12/2023
Federal Home Loan Bank Notes	2.72%	50,000.00	51,485.00	53,193.55	12/8/2023
Fannie Mae Notes	2.58%	35,000.00	34,869.80	36,051.72	2/5/2024
Subtotal		1,350,000.00	1,348,376.25	1,364,164.97	_
Corporate Notes:					
Cisco Systems Inc Corp Notes	2.81%	155,000.00	152,327.80	155,088.82	2/28/2021
PEPSICO Inc. Corp (Callable) Note	2.01%	55,000.00	54,989.00	54,984.93	4/15/2021
Bank of New Year Mellon Corp	1.99%	175,000.00	178,101.00	175,961.80	4/15/202
Bank of America Corp Note	2.40%	90,000.00	90,674.10	90,560.97	4/19/202
Goldman Sachs Group Corp Notes	2.53%	80,000.00	87,671.20	84,556.24	7/27/202
American Honda Finance Corp Notes	1.84%	130,000.00	129,112.10	128,505.78	9/9/202
Citigroup Inc Corp (Callable) Note	2.72%	90,000.00	90,614.70	90,933.39	12/8/202
Apple Inc Bonds	3.01%	130,000.00	128,070.80	131,562.21	2/9/202
American Express Credit (Callable) Notes	3.29%	100,000.00	97,840.00	101,068.20	3/3/202
Amazon.com Inc. Bonds	2.66%	100,000.00	99,037.00	100,970.20	2/22/202
Subtotal		1,105,000.00	1,108,437.70	1,114,192.54	_
Certificate of Deposit:					
Skandinav Enskilda Banken NY CD	1.85%	215,000.00	214,916.15	214,860.90	8/2/201
Credit Suissue New York Cert Depos	2.67%	100,000.00	100,000.00	100,272.90	2/7/202
Nordea Bank AB NY CD	2.72%	135,000.00	135,000.00	135,485.06	2/20/202
Bank of Nova Scottia Houston CD	3.10%	150,000.00	149,943.00	151,258.20	6/5/202
Bank of Montreal Chicago Cert Depos	3.23%	160,000.00	160,000.00	161,112.64	8/3/202
Westpac Banking Corp NY CD	2.05%	195,000.00	195,000.00	194,727.59	8/3/202
Sumitomo Mitsui Bank NY Cert Depos	3.46%	90,000.00	89,877.60	91,388.16	10/16/202
Swedbank (New York) Cert Depos	2.30%	180,000.00	180,000.00	179,469.36	11/16/202
MUFG Bank LTD/NY Cert Depos	2.99%	100,000.00	100,000.00	101,540.69	2/26/202
Subtotal	-	1,325,000.00	1,324,736.75	1,330,115.50	
Asset-Backed Security/Collateralized Mortgage C	bligation:				
Harot 2017-4 A3	2.06%	44,768.51	44,762.21	44,709.46	11/21/202
Harot 2019-1 A3	2.83%	100,000.00	99,997.32	101,437.91	3/20/202
Hyundai Auto Receivalbes Trust	2.67%	40,000.00	39,994.74	40,421.70	6/15/202
Harot 2019-2 A3	2.52%	100,000.00	99,996.27	101,121.69	6/21/202
Narot 2019-A A3	2.91%	65,000.00	64,990.15	66,152.94	10/15/202
Narot 2019-B A3	2.51%	100,000.00	99,977.39	101,101.99	11/15/202
Copar 2019-1 A3	2.52%	100,000.00	99,979.74	101,132.91	11/15/202
Subtotal		549,768.51	549,697.82	556,078.60	-
TOTAL LONG TERM INVESTMENTS	-	9,049,626.34	9,012,051.20	9,109,482.53	_
-	-	, ,	, ,	, -,	-
TOTAL CASH & INVESTMENTS AT 03/31/2019	-	24,517,947.23	24,480,372.09	24,577,803.42	-

To: Board of Directors

From: George Machado, Field Services Manager

Date: August 28, 2019

Subject: Authorization & approval & revise the year 2 extension, with Sierra National Asphalt Inc. for annual paving services

RECOMMENDED ACTION

Authorization and approval for additional funding on the second year contract renewal with Sierra National Asphalt (SNA). The remaining contract balance was overstated by \$40,156.65. Staff is requesting an addition of \$40,156.65 to cover this requirement; this amount will be added to the 2nd year extension total. The staff recommendation was reviewed by the Finance Committee, which recommends approval by the Board of Directors.

BACKGROUND

On June 14, 2017, San Juan Water District Board of Directors adopted a motion to approve a contract award to Sierra National Asphalt for paving services in the amount of \$114,120. The contract included two one-year extension provisions. On June 27, 2018, the Board approved the 1st renewal in the amount of \$100,373.

On June 26, 2019, San Juan Water District Board of Directors adopted a motion to approve the 2nd renewal in the amount of \$51,717.64.

The unused contract balance was stated as \$63,282.36 on the staff report dated June 26, 2019. The actual balance is \$23,125.71; the difference \$40,156.65 (\$63,282.36-\$23,125.71) is to be added to the current extension.

Contract Amount	Date	Do	llar Adjustment	Duration Adjustment Days	Completion Date
Original Contract	July 1, 2017	\$	114,120.00	365	June 30, 2018
Amendment 01	July 1, 2018	\$	100,373.00	365	June 30, 2019
Amendment 02	July 1, 2019	\$	51,717.64	365	June 30, 2020
Amendment 02 Addition	August 28, 2019	\$	40,156.65	0	June 30, 2020
Proposed Revised Contract		\$	306,367.29	1,095	June 30, 2020

The following detail summarizes our proposed 2nd amendment:

SNA's current contract price of \$13.31 / SQFT, will remain in place for FY2019/20. The Board has approved funding of \$51,717.64 to date with the additional requested funding of \$40,156.65. The proposed revised contract value will be \$306,367.29 once approved.

FINANCIAL CONSIDERATIONS

The additional funding requested is in the retail budget for FY2019/20.

ATTACHMENT - Construction contract change order 2 revised

San Juan Water District 9935 Auburn Folsom Road Granite Bay, CA 95746

Change Order No.2



Project Name: Annual Paving Services

Carmichael. CA 95608

Sierra National Asphalt Inc. 5433 El Camino Ave. Suite 4

Date: July 1, 2019

Contractor:

Project Manager: George Machado/Tom Clark

Upon mutual acceptance and execution of this document by San Juan Water District, hereinafter referred to as "District," and Sierra National Asphalt Inc. hereinafter referred to as "Contractor," Contractor is hereby directed to make the following described changes from the plans and specifications or do the following described work not included in the plans and specifications of this contract. All new work shall be done in accordance with the applicable provisions of the plans and specifications, except as specifically modified by this contract change order.

NOTE: This change order is not effective until approved by the District.

ITEM #	DESCRIPTION	CREDIT/COST
1	Change Order 2 will exercise the final contract extension and the second renewal option; change 2 authorization incluces two increases: \$51,717.64 approved on June 26, 2019 and \$40,156.65 approved on August 28, 2019 for a total of \$91,874.29; the agreement is extended through June 30, 2020. The price for Asphalt paving will remain at \$13.31/ SQFT and cover all work for the periods July 1, 2019 through June 30, 2020. There are no other changes.	\$91,874.29
	NET CHANGE ORDER ADJUSTMENT	\$91,874.29

CONTRACT TIME SUMMARY:		
	<u>Days</u>	Completion Date
Original Contract:	365	June 30, 2018
Current Contract	365	June 30, 2019
This Change (Calendar Days):	365	June 30, 2020
Revised Contract:	1095	
Original Contract Amount	\$ 114,120.00	
Net change (previous) Change order 01	\$ 100,373.00	
Contract summary prior to this Change	\$ 214,493.00	
Contract adjustment Change order 02	\$ 91,874.29	
NEW CONTRACT AMOUNT (including all change orders)	\$ 306,367.29	

Acceptance of this Change order 02 constitutes acceptance of the Change Order as full and complete satisfaction of any direct or indirect additional
costs incurred to you in connection with performance of the changed work. The time for performance of the contract will be changed by 365 calendar
days by reason of the performance of the work required by this Change Order. Except as hereinabove expressly provided, Contractor further agrees that
the performance of the work specified in this Change Order or the rescheduling of other project work made necessary by this Change Order, shall not
constitute a delay which will extend the time limit for completion of the work as said term is used in the Contract between the District and Contractor for
the project.

We, the undersigned contractor, have given careful consideration to the change proposed and hereby agree. If this change order is approved, we will provide all equipment, furnish all materials, except as may otherwise be noted above, and perform all services necessary for the work above specified, and will accept as full payment therefor the prices shown above.

San Juan W Approved By:	ater District	Date:	
	Paul Helliker, General Manager		
Contractor: Approved By:	Sierra National Asphalt Inc.	Date:	
	Jeremy Myers / GM		

To: Engineering Committee

From: Tony Barela, Operations Manager

Date: August 23, 2019

Subject: Cityworks Computer Maintenance Management System

RECOMMENDED ACTION

Staff requests a recommendation from the Committee for a Board motion to approve the Cityworks Computerized Maintenance Management System Implementation Contract and Cityworks Licensing Agreement for CMMS services in the amount of:

- 1. Implementation Contract: \$50,400 and authorizing a total budget of \$55,440 (includes 10% contingency).
- 2. Licensing Agreement: 3-Year Contract at \$15,000/Year for a total authorized budget of \$45,000.

BACKGROUND

The District utilizes a Computerized Maintenance Management System (CMMS) to manage work orders to facilitate projects, manage assets in the system, track leak repairs, track equipment improvements in the system and, amongst other items, track staff time related to these tasks.

The current CMMS was implemented in 2006, primarily for distribution and pump station asset management. In 2012, the system was expanded to include assets at the District's Water Treatment Plant. An official standardized management strategy or Design Guide had not been created at the time of the 2006 implementation which caused differences in asset, maintenance, and data management in the system.

In September, 2018 the District entered into a contract with HDR Engineering, Inc. to:

- 1. Develop a CMMS Design Guide for Standardized Districtwide Operations, and
- 2. Evaluate CMMS Platform Options compared to the District's current CMMS to determine best fit for the District.

During the course of the project, the District evaluated eleven different CMMS Programs. They were compared based on compatibility with District operations, level of service provided, technical abilities, and cost. The eleven systems were then narrowed down to four CMMS program providers that were invited to present to the District's CMMS Workgroup. The four companies invited back included Lucity, NexGen, Cityworks, and Maintenance Connection. Upon completion of the presentations, follow-up discussions, and negotiations, Staff is recommending that the District contract with Cityworks for ongoing CMMS services.

The Cityworks platform is well established in the water industry and will cost effectively meet the current and future needs of the District related to asset management and

regulatory compliance. Cityworks implementation will include installation of the Cityworks software and databases, workflow review for CMMS applications, asset and work order database configuration, and training. Implementation will be in concert with HDR Engineering, Inc. (separate contract) who will be managing the overall project and formatting the data from the current system for implementation into the new CMMS.

The implementation project will be encompassed under three different agreements:

- 1) Cityworks implementation Services
- 2) Cityworks Licensing Agreement (Annual Platform Cost)
- 3) HDR Engineering, Inc. for Implementation Support (See Staff Report Titled CMMS Implementation Services – HDR Engineering, Inc., Dated August 23, 2019)

FINANCIAL CONSIDERATIONS

This project is included in the FY19/20 Budget. Project costs are allocated 25/75 Wholesale/Retail.

To:Engineering CommitteeFrom:Tony Barela, Operations ManagerDate:August 23, 2019Subject:CMMS Implementation Services – HDR Engineering, Inc.

RECOMMENDED ACTION

Staff requests a recommendation from the Committee for a Board motion to approve Amendment No. 2 to HDR Engineering, Inc. (HDR) for program services related to the implementation of the Cityworks Computer Maintenance Management System (CMMS) in the amount of \$118,970 and authorizing a total budget of \$128,500 (includes 8% contingency).

BACKGROUND

The District utilizes a Computerized Maintenance Management System to manage work orders to facilitate projects, manage assets in the system, track leak repairs, track equipment improvements in the system and, amongst other items, track staff time related to these tasks.

The current CMMS was implemented in 2006, primarily for distribution and pump station asset management. In 2012, the system was expanded to include assets at the District's Water Treatment Plant. An official standardized management strategy or Design Guide had not been created at the time of the 2006 implementation which caused differences in asset, maintenance, and data management in the system.

Upon completion of a competitive RFP process, in September, 2018 the District entered into a contract with HDR to:

- 1. Develop a CMMS Design Guide to Standardized Districtwide Operations, and
- 2. Evaluate CMMS Platform Options compared to the District's current CMMS to determine best fit for the District.

During the course of the project, the District evaluated eleven different CMMS Programs. They were compared based on compatibility with District operations, level of service provided, technical abilities, and cost. Upon completion of the evaluations, Staff selected Cityworks for CMMS services. The Cityworks contract is discussed in the Staff Report titled *Cityworks Computer Maintenance Management System*, Dated August 23, 2019.

In accordance with the proposed Amendment #2, HDR will provide overall management of the CMMS implementation and will provide conversion services for reformatting and transferring data from the current CMMS program to the Design Guide standardized format for input into the new CMMS program. Additionally, HDR will provide workflow and report development assistance and post implementation services.

FINANCIAL CONSIDERATIONS

This project is included in the FY19/20 Budget. Project costs are allocated 25/75 Wholesale/Retail.

To: Engineering Committee

From: Rob Watson, Engineering Services Manager

Date: August 23, 2019

Subject: Eastridge PRS Improvements Project (R)

RECOMMENDED ACTION

Staff recommends a motion to award a construction contract to Rawles Engineering, Inc. for the amount of \$84,500.00 with a construction contingency of \$8,450.00 (10%) for an authorized total construction budget of \$92,950.00.

BACKGROUND

This project involves constructing a new Pressure Reducing Station (PRS) consisting of control valve, piping and fittings, isolation valves, flowmeter, tie-in connections, enclosure and appurtenances. The PRS is located at the intersection of Eastridge Drive and Old Auburn Road in Roseville.

This PRS is needed to allow the Retail Service Area (RSA) to supply sufficient flow and pressure for the new Wellquest assisted living facility being constructed at 9747 Sierra College Blvd. This PRS will convey supply from the Bacon Zone to provide the Sierra Zone with the necessary additional capacity to meet the 3,250-GPM fire flow that South Placer Fire District requires for the development project. The design was completed inhouse, and the project was Bid in July 2019.

STATUS

Four (4) contractors attended the pre-bid meeting, and all four Bid for the project. Bids were received on July 16th, 2019, and the Bid outcome is summarized as follows:

Bidder	Bid Amount
Flowline Contractors, Inc.	\$99,187.00
Blackrock Industries, Inc.	\$85,965.00
JJM Engineering Constructors, Inc.	\$156,005.00
Rawles Engineering, Inc.	\$84,500.00

Rawles Engineering, Inc. (Rawles) was the lowest responsive, responsible bidder. Rawles's bid documents were reviewed and found to be complete and in order, including license, insurance and bonds.

FINANCIAL CONSIDERATIONS

This Project is not part of the District's approved FY 19/20 Retail CIP. This project will be funded by the developer as is it needed to supply fire flow capacity to their project.

To: Engineering Committee

From: Tony Barela, Operations Manager

Date: August 23, 2019

Subject: WTP On-Site Residuals Management Improvement Project - Amendment No. 1

RECOMMENDED ACTION

Staff requests a recommendation from the Committee for a Board motion to approve Amendment No. 1 to HydroScience Engineers, Inc. for engineering design services related to the WTP On-Site Residuals Management Improvement Project in the amount of \$72,870 and authorizing a total budget of \$80,200 (includes 10% contingency).

BACKGROUND

In August, 2018 the District advertised for engineering services to evaluate the District WTP solids handling practices compared to current regulatory compliance requirements. Two proposals were received during the competitive RFP process and HydroScience Engineers, Inc. was selected to complete the study. The study was completed in July, 2019.

The study concluded that storm water runoff control from the site is the primary concern for the drying area to prevent treatment process constituents from leaving the site. To be in compliance with the latest Environmental Protection Agency (EPA)/State Water Resource Control Board (SWRCB) National Pollution Discharge Elimination System (NPDES) Permit, storm water runoff should be contained onsite and transferred back to the headworks of the WTP for treatment.

Amendment No. 1 is for engineering design services which will include the following:

- Site grading plan
- Runoff Collection Swale
- Lift Station & Associated Piping/Valving
- Electrical and Process Controls

The proposed design will collect runoff from the site and direct the water to a lift station which will discharge to the Backwash EQ Basin which returns water back the treatment process.

Additional improvements were recommended in the report; those improvements shall be included in the next 5-Year financial plan and implemented in conformance with future approved budgets.

FINANCIAL CONSIDERATIONS

This project is included in the FY19/20 Budget. Project costs are 100% Wholesale.

To: Engineering Committee

From: Tony Barela, Operations Manager

Date: August 23, 2019

Subject: SSWD Antelope Transmission Pipeline Inspection

RECOMMENDED ACTION

Staff requests a recommendation from the Committee for a Board motion to approve a contract with Aquam Pipe Diagnostics (Aquam) related to the Sacramento Suburban Water District (SSWD) Antelope Transmission Pipeline (ATP) Inspection in the amount up to \$180,500 and authorizing a total budget of \$198,500 (includes 10% contingency).

BACKGROUND

In the late 1990s there was a large amount of anthracite and filter sand inadvertently released from the Water Treatment Plant (WTP) into the Wholesale Transmission System which then extended into all of the Wholesale Agencies Retail Distribution Systems. After the release there was a large cleanup effort throughout the Wholesale system to remove the material from the pipelines. However, periodically, sand reappears in the system, typically showing up in and clogging customer's service lines. These occurrences are becoming rare, but do occur.

Recently during flushing operations of the ATP, SSWD staff discovered sand and anthracite material discharging with the water. SSWD's staff collected the material and shared it with San Juan Water District (District) staff (See Figure 1). The material appears to be filter sand and anthracite from the WTP. There have been no releases of material from the plant since the 1990's release; therefore, we believe this to be material from that time.



Figure 1: Sand and Anthracite Material

Due to concerns of the sand material making its way into SSWD's Retail Service Area, SSWD has requested that the District perform a CCTV inspection of the pipeline to determine if the material has been removed or if there is a larger problem residing within the pipeline.

The District and SSWD staff have agreed that the initial CCTV inspection should include two 3,000-ft pipeline reaches that include the deepest low points ("bellies") in the 6.9 Mile long pipeline. These bellies or low spots in the pipeline are the most likely place where material may settle. Additionally, the District will inspect a 3,000-ft section of the Cooperative Transmission Pipeline (CTP) to ensure that there is isn't additional material in the pipeline that has not mobilized.

FINANCIAL CONSIDERATIONS

Currently SSWD is receiving approximately half of their scheduled water deliveries to maintain a slow velocity in the pipeline to prevent any additional material from reaching their distribution system. The water being delivered to SSWD is related to their Take-or-Pay contract with PCWA. Unless SSWD increases their flows beyond the scheduled deliveries at the completion of this project to make up for the reduced flows.

This project is unplanned and is therefore not included in the FY19/20 Budget. Understanding that SSWD may be receiving a benefit from having their pipeline inspected, there may be a cost share for the project. Staff will work with SSWD management to determine a fair cost share between the two agencies.

The initial contract with Aquam includes the cost of inspection for the first 6,000 feet of the ATP and 3,000 feet of the CTP; approximately \$48,500. If it's determine that there is significant material in the pipeline and that the entire pipeline needs to be inspected, the contract will be extended appropriately for the additional inspection services. The total \$198,500 budget listed here is an up to and not to exceed amount as needed to complete the inspection. Project costs are 100% Wholesale.

To:	Engineering Committee
From:	Rob Watson, P.E.
	Engineering Services Manager
Date:	August 23, 2019
Subject:	Retail Master Plan Update Project

RECOMMENDED ACTION

Staff requests a recommendation from the Committee for a Board motion to approve entering into a Professional Services Agreement with HDR Engineering, Inc., for the Retail Master Plan Update Project in the amount of \$279,763.00 with a total authorized budget of \$308,000.00 which includes a 10% contingency.

BACKGROUND

The existing Retail Master Plan (RMP) was prepared in the 2005-2007 timeframe and is now outdated. An update is needed based on current and projected water demands as well as other contributory factors such as changes in the previously approved capital improvement program, changes in water demands, completion of a majority of the prior planned projects, regulatory changes, operational changes, and changes in the cost of construction. Additionally, with an updated RMP the District can better prepare for the future, develop a renewed capital facilities improvements plan and viable implementation schedule, as well as subsequently use the new Retail Master Plan to prepare a newly updated financial plan as needed to properly plan and fund the necessary capital improvements.

CURRENT STATUS

On July 24, 2019, the District issued an RFP requesting proposals for professional engineering services to complete the planned RMP Update Project. Three firms submitted proposals on August 20th, 2019. Each Technical Proposal was independently reviewed by members of a four person panel who ranked them on the basis of project-specific criteria such as; project understanding, work plan, experience and qualifications, and project schedule. The reviewers unanimously ranked HDR Engineering, Inc. as the top Technical Proposal. Subsequent to the technical ranking, the Cost Proposals were opened and reviewed. The following table summarizes the proposed costs from each firm.

Consulting Firm	Proposed Cost
PB Engineering, Inc.	\$248,076
HDR Engineering, Inc.	\$279,763
West Yost Associates	\$280,141

Based on the reviewer's evaluation it was determined that interviews would not be necessary, and that HDR Engineering, Inc. is the recommended consultant to complete the project.

FINANCIAL CONSIDERATIONS

The Project was budgeted at \$308,000 in the District's adopted FY 2019/2020 Retail Budget. This requested contract approval is within the budgeted amount.

AGENDA ITEM IV-1

STAFF REPORT

To: Board of Directors

From: Donna Silva, Director of Finance

Date: August 28, 2019

Subject: Proposed Amendments to Compensation Policy Regarding Market Position and Other Matters

RECOMMENDED ACTION

Approve proposed amendment to San Juan Water District Compensation Policy.

BACKGROUND

The Compensation Policy was last reviewed and updated on September 13, 2017. Section 6.5.3 Methodology states that "Upon review of the survey results, the board will determine the desirable labor market position of the top of the range. The target position will be at least equal to market average as calculated in the survey".

CURRENT STATUS

Since the policy was last amended, staff has identified 3 potentially necessary amendments as follows.

 The San Juan Water District recently conducted a Compensation Survey. During the process of deciding the desired market position for total compensation, staff recommended using market median instead of market average. Staff felt that using market median would be a better barometer of than market and help reduce the effect of severe outliers which can occur when using market average. At its June 26, 2019 Board meeting the Board of Directors identified market median as the desired market position for the District's total compensation. This is in conflict with the Compensation Policy, as market median is lower than market average.

In order to eliminate this conflict, staff recommends amending the Compensation Policy to reflect "market median", instead of "market average".

2. The current Compensation Policy does not specifically identify the agencies against which the District's compensation will be compared. The purpose of selecting survey employers, or comparator agencies, is to define as accurately as possible the District's labor market. A labor market consists of those employers with whom the District might compete with for

employees. The criteria typically utilized in identifying those employers includes the following:

- **Employer Size**: as a general rule, the more similar employers are in size and complexity, the greater the likelihood that comparable positions exist within both organizations. Specifically, agencies of similar size to the District are likely to have departmental structures and organization of positions more similar to the district than organizations that are significantly larger or smaller in size.
- Nature of Services Provided: As a general rule, similar organizations are selected as survey employers, because they provide similar services. This is important because they are most likely to compete with one another for employees, they are most likely to have comparable jobs and are most likely to have similar organization characteristics.
- **Geographic Proximity**: This factor is particularly important because it identifies those employers that the District must directly compete with to recruit and retain quality staff.

Changing survey agencies with each compensation study has both pro's and con's. While it does allow the Board to consider the District's recent experiences with retention and recruitment, it also creates uncertainty for staff and can result in significant swings in survey results. Staff recommends the board consider defining in this policy the specific survey agencies that will be used for all compensation studies. If there is a significant shift in the labor market, the Board can always amend the policy.

Staff recommends the following agencies:

Carmichael Water District	Elk Grove Water District
Citrus Heights Water District	Fair Oaks Water District
City of Fairfield	Placer County Water Agency
City of Folsom	Sacramento County
City of Roseville	Sacramento Suburban Water District
City of Vallejo	South San Joaquin Irrigation District
El Dorado Irrigation District	Stockton East Water District

3. When the policy was amended in September of 2017 language was added requiring staff to use the CalPERS assumed increase in salaries as the basis for the annual compensation study. The intent was to reduce the possibility of pension spiking. Staff is proposing minor edits and language changes to section 6.5.7 for clarity and readability.

The Board may choose to approve all or select changes recommended by staff.

Attachments:

Compensation Policy with proposed changes



Section	HR-6 Human Resources	Approval Date	9/13/17
Policy	HR-6.5 Employee Compensation Policy	Latest Revision	

HR-6.5 Employee Compensation Policy

6.5.1 Compensation Philosophy

It is the intention of the District to recruit and retain talented, results-driven employees to support the District's mission, values and goals. A compensation program is necessary to provide each employee with fair and equitable compensation for the skills the employee brings to the District and the position in which they serve. In order to provide each employee with fair and equitable compensation, the District has developed a systematic method to establish and maintain a compensation program by defining the process and clarifying the role and responsibility of the General Manager in that process. Pursuant to California Government Code section 61051(d) and 61060(f), the General Manager has the responsibility to determine the compensation of employees subject to approval by the Board as given during the annual budget process.

6.5.2 Process

To ensure consistency in setting compensation, it is necessary to compare the District to other survey agencies in the appropriate labor market. In order to achieve that goal, the District will conduct a compensation survey with oversight and approval by the Personnel Committee at regular intervals (approximately every four years or sooner as deemed necessary or as directed by the Board). Following the methodology prescribed below, the standard process will consist of:

- Selection of a study lead (consultant, agency, staff member, etc.);
- Determination of classes to be surveyed (or all as required);
- Prepare survey criteria and contact survey agencies;
- Collect, analyze and determine comparability of survey data; and
- Present recommendations of study lead.
- Recommendations will be evaluated and implemented at the Board of Directors' discretion, taking to account the District's standard methodology criteria as outlined in section 6.5.3.

6.5.3 Survey Agencies

To ensure consistency from one compensation survey to another the District will utilize the following survey agencies:

Carmichael Water District	Elk Grove Water District
Citrus Heights Water District	Fair Oaks Water District
City of Fairfield	Placer County Water Agency

<u>City of Folsom</u> <u>City of Roseville</u> <u>City of Vallejo</u> <u>El Dorado Irrigation District</u> Sacramento County Sacramento Suburban Water District South San Joaquin Irrigation District Stockton East Water District

6.5.34 Methodology

- In order to maintain a fair and equitable compensation program, the District has established a standard methodology to be used in conducting compensation studies. Total compensation program includes: base salary; longevity and other specialized pay (such as, but not limited to auto allowance and incentives); District contribution towards health, dental, or vision insurance(s); and District payment of employee retirement or deferred compensation contribution. In addition, studies may include life insurance, short and long term disability, retirement formula, paid time off (holidays, vacation, sick and administrative leave) and training/educational programs. The total compensation program will be used when comparing the District's pay level to survey agencies as described below, which may include public and private sector when data is available. The intent of utilizing total compensation is to determine modifications other than salary which may be determined necessary.
- Survey agencies will include those providing similar services of similar size (number of employees, connections, population and budget) or otherwise deemed to be comparable within a radius identified based on position to the extent possible.
- Cost of living differences between surveyed agencies and the Sacramento Metropolitan Area will be evaluated to determine if significant wage differences require an adjustment to the data.
- Upon review of the survey results, the Board will determine the desirable labor market position of the top of the range. The target position will be at least equal to market <u>average-median</u> as calculated in the survey.

6.5.4<u>5</u> Authority and Responsibility

The General Manager (or his/her designee) is responsible for preparing a compensation budget in accordance with this Policy, as well as all applicable District Policies, which will be included as part of the annual budget review process. The General Manager will have the authority to fix and alter employee compensation in accordance with the intent of this policy and within the budgetary guidelines approved by the Board of Directors.

The General Manager may change or alter the compensation budget during the year by either: 1) requesting the Board of Directors to authorize the General Manager to make such changes at budget adoption; or 2) submitting an amended compensation budget, explaining reasons and recommendations for the change, and receiving Board approval for the change.

The General Manager will have full operational authority to implement this policy up to the limits of the approved compensation budget, which includes:

- Determining staffing requirements, titles, positions, responsibilities and organization structure. All new positions require Board approval.
- Recommending pay/salary ranges and/or total compensation to the Board for approval

- Setting goals and conducting performance reviews.
- Establishing annual pay/salary adjustments, including annual merit increases and cost-of-living adjustments (COLA) in accordance with section 6.5.7 of this policy.
- Implementing and managing Board approved incentive pay programs.
- Creating programs for position upgrades and special assignments.
- Providing pay/salary and benefit benchmarking information and studies for Board review.

The General Manager will ensure the equitable and uniform implementation of this policy including reporting to the Board at least annually, typically during the budget process.

The Board of Directors is responsible for reviewing the compensation budget as part of the District's annual budget and has the authority to consider, amend as needed, and approve that budget.

6.5.<u>56</u> Salary Ranges

The District has established pay ranges for the various job classifications of employees. In doing this, several factors were considered, including the prevailing rates for similar positions in other water districts, the level of responsibility, technical qualifications and the relative degree of interaction/decision-making. Employee salary ranges may be changed from time to time by the Board of Directors.

6.5.67 Step Increases

Each position at the District has a salary range. The low end of the range is designed to correspond to an apprentice level for the position. The high end of the range is designed to correspond to a journey level for the position. An employee progresses through the salary range based on their performance in the position.

When an employee is not at the top of their salary range, they are eligible for a step increase. The amount of the step increase is based on their performance the previous 12 months. Any step increase applied to an employee's salary increases the base salary amount for that employee.

Step increases are provided to eligible employees during the first full pay period in February. Those employees that are paid at the top of their salary range are not eligible for any salary step increases.

6.5.78 Anti-Spiking Policy Related to Salaries

The intent of the Board of Directors is to reduce the possibility of increasing the retirement liability of the District, as well as forbid the policy of spiking salaries for the purpose of increasing retirement. The Board of Directors recognizes the benefits of allowing the General Manager the authority to award step increases based on actual work performance and merit. The Board further desires to keep employee salaries at pace with inflation.

The assumptions used by CalPERS in calculating the actuarial projections in retirement costs includes a component related to the amount of increase in salary each employee will receive. The assumptions are based on the age of employee, and number of years of service. Each year, the actuarial valuation is

updated using actual salary costs, so the actuarial assumptions are not interdependent from year to year. <u>The total CalPERS table will be used to calculate the assumed base salary increase for each</u> employee. This will form the proposed compensation budget, and will ensure that salary increases do not exceed those assumed by CalPERS.

The intent of the Board of Directors is to reduce the possibility of increasing the retirement liability of the District, as well as forbid the policy of spiking salaries for the purpose of increasing retirement. The Board of Directors recognizes the benefits of allowing the General Manager the authority to award step increases based on actual work performance and merit. The Board further desires to keep employee salaries at pace with inflation.

-The General Manager has the authority to determine the specific advancement within the salary range for each employee, and to determine and award an Annual Cost of Living Adjustment (generally based on the CPI West index) under the condition that the total increase for all employees does not exceed the total assumed increase used by CalPERS. The total assumed increase used by CalPERS will be included in the proposed compensation budget. Upon Board approval of the budget, the General Manager has the authority to award a combination of merit and COLA increases within the total amount of the compensation budget. The assumed step increase used by CalPERS is defined as the total assumed increase in payroll costs for the district. Should the total increase in payroll costs for recommended step increases exceed the estimated assumed merit increase used by CalPERS, the General Manager will obtain Board approval prior to implementation.

Any COLA awarded will be implemented effective as of July 1st of during the first pay period of the new fiscal year.

Revision History:

Revision Date	Description of Changes	Requested By

То:	Board of Directors
From:	Paul Helliker, General Manager Donna Silva, Director of Finance
Date:	August 28, 2019
Subject:	Compensation Study – Approval of Compensation Schedules

RECOMMENDED ACTION

Review results of Compensation Study and approve San Juan Water District Compensation Schedules A and B.

BACKGROUND

Board policy #HR-6.5 "Employee Compensation" states that it is the intention of the District to recruit and retain talented, results-driven employees to support the District's mission, values and goals.

One way to achieve this intention is through the market position of the District's Compensation package. In 2001 the Board set salary ranges at the 75th percentile. In 2006 the Board set the compensation level for District positions to be 10% above the market average, and did the same again after the 2015 compensation study.

Subsequent to the 2015 compensation study, the Board of Directors amended the Compensation Policy to state that the target position will be set by the Board after reviewing the survey results.

The policy requires periodic Compensation Studies (approximately every four years or sooner as deemed necessary or as directed by the board). Since it has been four years since the last compensation study, the District hired Bryce Consulting to perform a new study. The study was done in conjunction with the Carmichael Water District, in order to realize cost savings since both Districts use similar comparator agencies.

The compensation study performed by Bryce Consulting was prepared using the parameters contained within the Board's Compensation Policy and the comparator agencies selected and approved by the Board at their meeting on February 25, 2019.

The study was reviewed by the Personnel Committee on May 20, 2019, and by the Board of Directors at the May 22, 2019, Board Meeting. The Board decided to

hold the item over to the June 26, 2019, Board Meeting in order to have more time to study the results. At the June 26, 2019 the Board decided that the target market position was "market median". Since the existing compensation policy says that it will be at least "market average", staff brought forth an amendment to the policy, which was on this evenings agenda, prior to this item, proclaiming that it would not be less than "market median".

CURRENT STATUS

Upon receiving Board direction, Bryce Consulting prepared a new compensation schedule, to reflect market median. While preparing the new compensation schedule the consultant noticed that adjusting total compensation down to market median would mean unreasonably drastic reductions to hourly rates for some positions. Some positions would have had base pay so low that they would have been very difficult to recruit for when needed. Instead of adjusting total compensation to market median, the consultant adjusted the top end of the pay scale by the amount that total compensation was above market median. The result is a District wide compensation schedule that is 2% above median, but has pay rates that are above minimum wage and in line with the market. Total compensation under this methodology is still below market average.

After creating the new compensation schedule as described above, the consultant applied the District's annual cost of living adjustment (COLA) to the new compensation schedule. The consultant recommended awarding a COLA to the new schedule as most, if not all, of the comparator agencies will be applying COLA's as well, and if the District did not, then it would fall behind its target market position. The COLA adjustment of 2.3% reflects the change in the Consumer Price Index Western Cities B for the month of March 2019.

CalPERS requires that all employees be compensated at a rate that is within an approved compensation schedule. It is customary for entities that lower their market position to have two compensation schedules. At the consultants' recommendation, staff has created **Compensation Schedule A** (a modified version of the existing compensation schedule) and **Compensation Schedule B** (reflecting the Board directed market adjustment). Schedule B would be on the website as it reflects what is available to prospective employees.

Compensation Schedule A is "frozen", meaning no COLA's can be applied to it and no new positions can be added. Schedule B is for new employees hired after August 28, 2019 and for positions with maximum pay rates greater than those on Schedule A. Existing employees remain on Schedule A until the maximum pay for their position is lower than or equal to the maximum pay for their position on Schedule B. At that time, the employee moves in Schedule B and the position is eliminated from Schedule A. Schedule A, as presented this evening already has had 8 positions removed, since the maximum pay on Schedule B is greater than it was on Schedule A. Additionally, 3 positions have been eliminated, appearing on neither Schedule A nor B. These positions, the Custodian, Field Technician and Groundskeeper have not been utilized in many years and are no longer needed.

Since Compensation Schedule A has had positions removed, and is being declared frozen, as described above, it is before the Board for approval this evening.

Existing employees in positions that have maximum pay greater than the new compensation schedule, continue to be compensated in accordance with the ranges on Schedule A. They can continue to receive merit increases and COLA's until they reach the top of their frozen range. If an employee is promoted, they promote into the position on Schedule A. Promoting into Schedule B would eliminate all incentive for employee growth, as they would be given greater responsibility and less pay.

Attachments:

Proposed Compensation Schedule A Proposed Compensation Schedule B



SAN JUAN WATER DISTRICT COMPENSATION SCHEDULE - A*

Effective: August 28, 2019 for all employed hired on or before August 28, 2019 *

Distribution Operator III\$ 32.65\$ 39.18Distribution Operator IV\$ 35.12\$ 42.15Engineering Technician I\$ 31.10\$ 37.33Engineering Technician II\$ 34.29\$ 41.15Engineering Technician III\$ 37.80\$ 45.37Facilities Maintenance Helper\$ 23.77\$ 28.52Facilities Maintenance Worker I\$ 31.10\$ 37.33Facilities Maintenance Worker I\$ 31.10\$ 37.33Facilities Maintenance Worker II\$ 33.45\$ 40.14Finance & Administrative Services Analyst\$ 44.83\$ 53.79Information Technology Technician II\$ 35.12\$ 42.15Maintenance Chief\$ 26.86\$ 32.24Purchasing Agent\$ 35.12\$ 40.14Utilities Coordinator\$ 35.12\$ 42.15	Non Exampt Positions		Hourly Rate Range				
Accounting Technician II \$ 25.59 \$ 30.71 Accounting Technician III \$ 28.20 \$ 33.85 Accounting Technician III \$ 31.10 \$ 37.33 CMMS/GIS Coordinator \$ 35.12 \$ 42.15 Chief Operator \$ 48.24 \$ 57.88 Construction Inspector I \$ 32.65 \$ 39.18 Construction Inspector II \$ 35.12 \$ 46.47 Customer Service Technician I \$ 22.65 \$ 27.19 Customer Service Technician II \$ 24.95 \$ 29.95 Customer Service Technician III \$ 27.52 \$ 33.03 Distribution Operator I \$ 26.86 \$ 32.24 Distribution Operator II \$ 35.12 \$ 42.15 Engineering Technician II \$ 31.10 \$ 37.33 Engineering Technician II \$ 32.65 \$ 39.18 Distribution Operator IV \$ 35.12 \$ 42.15 Engineering Technician II \$ 34.29 \$ 41.15 Engineering Technician II \$ 34.29 \$ 41.15 Engineering Technician III \$ 33.45 \$ 40.14 Finance & Administrative Services Analyst \$ 44.83 \$ 53.79	Non-Exempt Positions	Mi	Minimum Maximum		aximum		
Accounting Technician II \$ 28.20 \$ 33.85 Accounting Technician III \$ 31.10 \$ 37.33 CMMS/GIS Coordinator \$ 35.12 \$ 42.15 Chief Operator \$ 48.24 \$ 57.88 Construction Inspector I \$ 32.65 \$ 39.18 Construction Inspector II \$ 35.12 \$ 42.15 Construction Inspector III \$ 35.12 \$ 46.47 Customer Service Technician I \$ 22.65 \$ 27.19 Customer Service Technician II \$ 24.95 \$ 29.95 Customer Service Technician III \$ 27.52 \$ 33.03 Distribution Operator I \$ 26.86 \$ 32.24 Distribution Operator II \$ 35.12 \$ 42.15 Engineering Technician II \$ 31.10 \$ 37.33 Engineering Technician II \$ 31.10 \$ 37.33 Engineering Technician III \$ 34.29 \$ 41.15 Engineering Technician III \$ 33.45 \$ 40.14 Finance & Administrative Services Analyst \$ 44.83 \$ 53.79 Information Technology Technician II \$ 31.46 \$ 38.23 Information Technology Technician II \$ 31.86 \$ 38.23<	Accountant	\$	\$ 37.80		45.37		
Accounting Technician III \$ 31.10 \$ 37.33 CMMS/GIS Coordinator \$ 35.12 \$ 42.15 Chief Operator \$ 48.24 \$ 57.88 Construction Inspector I \$ 32.65 \$ 39.18 Construction Inspector II \$ 35.12 \$ 42.15 Construction Inspector III \$ 35.12 \$ 42.15 Construction Inspector III \$ 38.72 \$ 46.47 Customer Service Technician I \$ 22.65 \$ 27.19 Customer Service Technician II \$ 24.95 \$ 29.95 Customer Service Technician III \$ 24.95 \$ 29.95 Customer Service Technician III \$ 24.95 \$ 35.12 Distribution Operator I \$ 32.65 \$ 39.18 Distribution Operator II \$ 32.65 \$ 39.18 Distribution Operator IV \$ 31.10 \$ 37.33 Engineering Technician II \$ 34.29 \$ 41.15 Engineering Technician III \$ 34.29 \$ 41.15 Engineering Technician III \$ 33.45 \$ 40.14 Finance & Administrative Services Analyst \$ 44.83 \$ 53.79 Information Technology Technician I \$ 31.86 \$ 38.23	Accounting Technician I	\$	25.59	\$	30.71		
CMMS/GIS Coordinator \$ 35.12 \$ 42.15 Chief Operator \$ 48.24 \$ 57.88 Construction Inspector I \$ 32.65 \$ 39.18 Construction Inspector II \$ 35.12 \$ 42.15 Construction Inspector III \$ 38.72 \$ 46.47 Customer Service Technician I \$ 22.65 \$ 27.19 Customer Service Technician II \$ 24.95 \$ 29.95 Customer Service Technician III \$ 24.95 \$ 29.95 Customer Service Technician III \$ 24.95 \$ 32.24 Distribution Operator I \$ 26.86 \$ 32.24 Distribution Operator III \$ 32.65 \$ 39.18 Distribution Operator IV \$ 35.12 \$ 42.15 Engineering Technician II \$ 31.10 \$ 37.33 Engineering Technician III \$ 34.29 \$ 41.15 Engineering Technician III \$ 37.80 \$ 45.37 Facilities Maintenance Worker I \$ 31.10 \$ 37.33 Facilities Maintenance Worker I \$ 31.10 \$ 37.33 Facilities Maintenance Worker I \$ 31.86 \$ 38.23 Information Technology Technician II \$ 31.86 \$ 38.23 <td>Accounting Technician II</td> <td>\$</td> <td>28.20</td> <td>\$</td> <td>33.85</td>	Accounting Technician II	\$	28.20	\$	33.85		
Chief Operator \$ 48.24 \$ 57.88 Construction Inspector I \$ 32.65 \$ 39.18 Construction Inspector II \$ 35.12 \$ 42.15 Construction Inspector III \$ 38.72 \$ 46.47 Customer Service Technician I \$ 22.65 \$ 27.19 Customer Service Technician II \$ 24.95 \$ 29.95 Customer Service Technician III \$ 27.52 \$ 33.03 Distribution Operator I \$ 26.86 \$ 32.24 Distribution Operator II \$ 29.61 \$ 35.54 Distribution Operator III \$ 32.65 \$ 39.18 Distribution Operator IV \$ 35.12 \$ 42.15 Engineering Technician II \$ 31.10 \$ 37.33 Engineering Technician III \$ 34.29 \$ 41.15 Engineering Technician III \$ 37.80 \$ 45.37 Facilities Maintenance Worker I \$ 31.10 \$ 37.33 Facilities Maintenance Worker I \$ 31.10 \$ 37.33 Facilities Maintenance Worker II \$ 31.86 \$ 38.23 Information Technology Technician II \$ 35.12 \$ 42.15 Maintenance Chief \$ 47.06 \$ 56.48 </td <td>Accounting Technician III</td> <td>\$</td> <td>31.10</td> <td>\$</td> <td>37.33</td>	Accounting Technician III	\$	31.10	\$	37.33		
Construction Inspector I \$ 32.65 \$ 39.18 Construction Inspector II \$ 35.12 \$ 42.15 Construction Inspector III \$ 38.72 \$ 46.47 Customer Service Technician I \$ 22.65 \$ 27.19 Customer Service Technician II \$ 24.95 \$ 29.95 Customer Service Technician III \$ 27.52 \$ 33.03 Distribution Operator I \$ 26.86 \$ 32.24 Distribution Operator II \$ 26.86 \$ 32.24 Distribution Operator II \$ 32.65 \$ 39.18 Distribution Operator IV \$ 35.12 \$ 42.15 Engineering Technician I \$ 31.10 \$ 37.33 Engineering Technician II \$ 34.29 \$ 41.15 Engineering Technician III \$ 37.80 \$ 45.37 Facilities Maintenance Worker I \$ 31.10 \$ 37.33 Facilities Maintenance Worker I \$ 31.10 \$ 37.33 Facilities Maintenance Worker II \$ 31.86 \$ 38.23 Information Technology Technician II \$ 31.86 \$ 32.24 Purchasing Agent \$ 35.12 \$ 42.15 <td>CMMS/GIS Coordinator</td> <td>\$</td> <td>35.12</td> <td>\$</td> <td>42.15</td>	CMMS/GIS Coordinator	\$	35.12	\$	42.15		
Construction Inspector II \$ 35.12 \$ 42.15 Construction Inspector III \$ 38.72 \$ 46.47 Customer Service Technician I \$ 22.65 \$ 27.19 Customer Service Technician II \$ 24.95 \$ 29.95 Customer Service Technician III \$ 27.52 \$ 33.03 Distribution Operator I \$ 26.86 \$ 32.24 Distribution Operator III \$ 29.61 \$ 35.54 Distribution Operator III \$ 32.65 \$ 39.18 Distribution Operator III \$ 31.10 \$ 37.33 Engineering Technician I \$ 31.10 \$ 37.33 Engineering Technician III \$ 34.29 \$ 41.15 Engineering Technician III \$ 37.80 \$ 45.37 Facilities Maintenance Helper \$ 31.10 \$ 37.33 Facilities Maintenance Worker I \$ 31.10 \$ 37.33 Facilities Maintenance Worker II \$ 31.86 \$ 38.23 Information Technology Technician II \$ 31.86 \$ 38.23 Information Technology Technician II \$ 31.86 \$ 32.24 Purchasing Agent \$ 33.45 \$ 40.1	Chief Operator	\$	48.24	\$	57.88		
Construction Inspector III \$ 38.72 \$ 46.47 Customer Service Technician I \$ 22.65 \$ 27.19 Customer Service Technician II \$ 24.95 \$ 29.95 Customer Service Technician III \$ 27.52 \$ 33.03 Distribution Operator I \$ 26.86 \$ 32.24 Distribution Operator II \$ 26.86 \$ 32.24 Distribution Operator III \$ 29.61 \$ 35.54 Distribution Operator IV \$ 35.12 \$ 42.15 Engineering Technician I \$ 31.10 \$ 37.33 Engineering Technician II \$ 31.20 \$ 45.37 Facilities Maintenance Helper \$ 23.77 \$ 28.52 Facilities Maintenance Worker I \$ 31.10 \$ 37.33 Facilities Maintenance Worker II \$ 31.10 \$ 37.33 Facilities Maintenance Worker II \$ 31.86 \$ 38.23 Information Technology Technician II \$ 31.86 \$ 38.23 Information Technology Technician I \$ 31.86 \$ 32.24 Purchasing Agent \$ 33.45 \$ 40.14 Utilities Coordinator \$ 35.12 \$ 42.15<	Construction Inspector I	\$	32.65	\$	39.18		
Customer Service Technician I \$ 22.65 \$ 27.19 Customer Service Technician II \$ 24.95 \$ 29.95 Customer Service Technician III \$ 27.52 \$ 33.03 Distribution Operator I \$ 26.86 \$ 32.24 Distribution Operator II \$ 26.86 \$ 32.24 Distribution Operator III \$ 29.61 \$ 35.54 Distribution Operator III \$ 32.65 \$ 39.18 Distribution Operator IV \$ 31.10 \$ 37.33 Engineering Technician I \$ 31.10 \$ 37.33 Engineering Technician III \$ 37.80 \$ 45.37 Facilities Maintenance Helper \$ 31.10 \$ 37.33 Facilities Maintenance Worker I \$ 31.10 \$ 37.33 Facilities Maintenance Worker II \$ 33.45 \$ 40.14 Finance & Administrative Services Analyst \$ 44.83 \$ 53.79 Information Technology Technician II \$ 35.12 \$ 42.15 Maintenance Chief \$ 47.06 \$ 56.48 Meter Technician \$ 26.86 \$ 32.24 Purchasing Agent \$ 33.45 \$ 40.14 Utilities Coordinator \$ 35.12 \$ 42.15 <	Construction Inspector II	\$	35.12	\$	42.15		
Customer Service Technician III \$ 24.95 \$ 29.95 Customer Service Technician III \$ 27.52 \$ 33.03 Distribution Operator I \$ 26.86 \$ 32.24 Distribution Operator II \$ 29.61 \$ 35.54 Distribution Operator III \$ 32.65 \$ 39.18 Distribution Operator IV \$ 35.12 \$ 42.15 Engineering Technician I \$ 31.10 \$ 37.33 Engineering Technician III \$ 34.29 \$ 41.15 Engineering Technician III \$ 37.80 \$ 45.37 Facilities Maintenance Helper \$ 31.10 \$ 37.33 Facilities Maintenance Worker I \$ 31.10 \$ 37.33 Facilities Maintenance Worker II \$ 33.45 \$ 40.14 Finance & Administrative Services Analyst \$ 44.83 \$ 53.79 Information Technology Technician II \$ 35.12 \$ 42.15 Maintenance Chief \$ 47.06 \$ 56.48 Meter Technician \$ 32.24 \$ 22.65 \$ 27.19 Water Efficiency Helper \$ 22.65 \$ 27.19 Water Efficiency Lead Worker \$ 30.33 \$ 36.40 Water Efficiency Technician II \$	Construction Inspector III	\$	38.72	\$	46.47		
Customer Service Technician III \$ 27.52 \$ 33.03 Distribution Operator I \$ 26.86 \$ 32.24 Distribution Operator II \$ 29.61 \$ 35.54 Distribution Operator III \$ 32.65 \$ 39.18 Distribution Operator IV \$ 35.12 \$ 42.15 Engineering Technician I \$ 31.10 \$ 37.33 Engineering Technician III \$ 34.29 \$ 41.15 Engineering Technician III \$ 37.80 \$ 45.37 Facilities Maintenance Helper \$ 31.10 \$ 37.33 Facilities Maintenance Worker I \$ 31.10 \$ 37.33 Facilities Maintenance Worker II \$ 31.10 \$ 37.33 Facilities Maintenance Worker II \$ 31.86 \$ 38.23 Information Technology Technician II \$ 35.12 \$ 42.15 Maintenance Chief \$ 47.06 \$ 56.48 Meter Technician \$ 35.12 \$ 42.15 Water Efficiency Helper \$ 22.65 \$ 27.19 Water Efficiency Lead Worker \$ 30.33 \$ 36.40 Water Treatment Plant Operator II \$ 30.33 \$ 36.40 Water Treatment Plant Operator II \$ 38.72 \$ 42.	Customer Service Technician I	\$	22.65	\$	27.19		
Distribution Operator I \$ 26.86 \$ 32.24 Distribution Operator II \$ 29.61 \$ 35.54 Distribution Operator III \$ 32.65 \$ 39.18 Distribution Operator IV \$ 35.12 \$ 42.15 Engineering Technician I \$ 31.10 \$ 37.33 Engineering Technician II \$ 34.29 \$ 41.15 Engineering Technician III \$ 37.80 \$ 45.37 Facilities Maintenance Helper \$ 31.10 \$ 37.33 Facilities Maintenance Worker I \$ 31.10 \$ 37.33 Facilities Maintenance Worker II \$ 31.86 \$ 38.23 Information Technology Technician II \$ 31.86 \$ 38.23 Information Technology Technician I \$ 31.86 \$ 32.24 Purchasing Agent \$ 33.45 \$ 40.14 Utilities Coordinator \$ 35.12 \$ 42.15 Water Efficiency Helper \$ 22.65 \$ 27.19 Water Efficiency Technician I \$ 30.33 \$ 36.40 Water Treatment Plant Operator I \$ 32.65 \$ 39.18 Water Treatment Plant Operator II \$ 35.12 \$ 42.15 Water Treatment Plant Operator II \$ 35.12 <	Customer Service Technician II	\$	24.95	\$	29.95		
Distribution Operator II \$ 29.61 \$ 35.54 Distribution Operator III \$ 32.65 \$ 39.18 Distribution Operator IV \$ 35.12 \$ 42.15 Engineering Technician I \$ 31.10 \$ 37.33 Engineering Technician II \$ 34.29 \$ 41.15 Engineering Technician III \$ 37.80 \$ 45.37 Facilities Maintenance Helper \$ 23.77 \$ 28.52 Facilities Maintenance Worker I \$ 31.10 \$ 37.33 Facilities Maintenance Worker II \$ 31.10 \$ 37.33 Facilities Maintenance Worker II \$ 33.45 \$ 40.14 Finance & Administrative Services Analyst \$ 44.83 \$ 53.79 Information Technology Technician I \$ 31.86 \$ 38.23 Information Technology Technician I \$ 31.86 \$ 32.24 Purchasing Agent \$ 33.45 \$ 40.14 Utilities Coordinator \$ 35.12 \$ 42.15 Water Efficiency Helper \$ 22.65 \$ 27.19 Water Efficiency Technician I \$ 30.33 \$ 36.40 Water Treatment Plant Operator I \$ 32.65 \$ 39.18 Water Treatment Plant Operator II \$ 35	Customer Service Technician III	\$	27.52	\$	33.03		
Distribution Operator III \$ 32.65 \$ 39.18 Distribution Operator IV \$ 35.12 \$ 42.15 Engineering Technician I \$ 31.10 \$ 37.33 Engineering Technician II \$ 34.29 \$ 41.15 Engineering Technician III \$ 37.80 \$ 45.37 Facilities Maintenance Helper \$ 23.77 \$ 28.52 Facilities Maintenance Worker I \$ 31.10 \$ 37.33 Facilities Maintenance Worker II \$ 33.45 \$ 40.14 Finance & Administrative Services Analyst \$ 44.83 \$ 53.79 Information Technology Technician II \$ 31.86 \$ 38.23 Information Technology Technician II \$ 35.12 \$ 42.15 Maintenance Chief \$ 47.06 \$ 56.48 Meter Technician \$ 33.45 \$ 40.14 Utilities Coordinator \$ 35.12 \$ 42.15 Water Efficiency Helper \$ 22.65 \$ 27.19 Water Efficiency Technician II \$ 30.33 \$ 36.40 Water Efficiency Technician II \$ 30.33 \$ 36.40 Water Treatment Plant Operator II \$ 32.65 \$ 39.18 Water Treatment Plant Operator II \$ 35.12 </td <td>Distribution Operator I</td> <td>\$</td> <td>26.86</td> <td>\$</td> <td>32.24</td>	Distribution Operator I	\$	26.86	\$	32.24		
Distribution Operator IV \$ 35.12 \$ 42.15 Engineering Technician I \$ 31.10 \$ 37.33 Engineering Technician II \$ 34.29 \$ 41.15 Engineering Technician III \$ 37.80 \$ 45.37 Facilities Maintenance Helper \$ 23.77 \$ 28.52 Facilities Maintenance Worker I \$ 31.10 \$ 37.33 Facilities Maintenance Worker II \$ 33.45 \$ 40.14 Finance & Administrative Services Analyst \$ 44.83 \$ 53.79 Information Technology Technician I \$ 31.86 \$ 38.23 Information Technology Technician II \$ 35.12 \$ 42.15 Maintenance Chief \$ 47.06 \$ 56.48 Meter Technician \$ 26.86 \$ 32.24 Purchasing Agent \$ 35.12 \$ 42.15 Water Efficiency Helper \$ 22.65 \$ 27.19 Water Efficiency Technician I \$ 30.33 \$ 36.40 Water Treatment Plant Operator I \$ 35.12 \$ 42.15 Water Treatment Plant Operator II \$ 35.12 \$ 42.15	Distribution Operator II	\$	29.61	\$	35.54		
Engineering Technician I \$ 31.10 \$ 37.33 Engineering Technician II \$ 34.29 \$ 41.15 Engineering Technician III \$ 37.80 \$ 45.37 Facilities Maintenance Helper \$ 23.77 \$ 28.52 Facilities Maintenance Worker I \$ 31.10 \$ 37.33 Facilities Maintenance Worker I \$ 31.10 \$ 37.33 Facilities Maintenance Worker II \$ 33.45 \$ 40.14 Finance & Administrative Services Analyst \$ 44.83 \$ 53.79 Information Technology Technician I \$ 35.12 \$ 42.15 Maintenance Chief \$ 47.06 \$ 56.48 Meter Technician \$ 33.45 \$ 40.14 Utilities Coordinator \$ 35.12 \$ 42.15 Water Efficiency Helper \$ 22.65 \$ 27.19 Water Efficiency Lead Worker \$ 30.33 \$ 36.40 Water Treatment Plant Operator II \$ 35.12 \$ 42.15 Water Treatment Plant Operator III \$ 35.12 \$ 42.15	Distribution Operator III	\$	32.65	\$	39.18		
Engineering Technician II \$ 34.29 \$ 41.15 Engineering Technician III \$ 37.80 \$ 45.37 Facilities Maintenance Helper \$ 23.77 \$ 28.52 Facilities Maintenance Worker I \$ 31.10 \$ 37.33 Facilities Maintenance Worker I \$ 31.10 \$ 37.33 Facilities Maintenance Worker II \$ 31.10 \$ 37.33 Facilities Maintenance Worker II \$ 33.45 \$ 40.14 Finance & Administrative Services Analyst \$ 44.83 \$ 53.79 Information Technology Technician I \$ 31.86 \$ 38.23 Information Technology Technician II \$ 35.12 \$ 42.15 Maintenance Chief \$ 47.06 \$ 56.48 Meter Technician \$ 26.86 \$ 32.24 Purchasing Agent \$ 33.45 \$ 40.14 Utilities Coordinator \$ 35.12 \$ 42.15 Water Efficiency Helper \$ 22.65 \$ 27.19 Water Efficiency Technician I \$ 30.33 \$ 36.40 Water Treatment Plant Operator I \$ 38.72 \$ 46.47 Water Treatment Plant Operator III \$ 38.72 \$ 46.47 <td>Distribution Operator IV</td> <td>\$</td> <td>35.12</td> <td>\$</td> <td>42.15</td>	Distribution Operator IV	\$	35.12	\$	42.15		
Engineering Technician III \$ 37.80 \$ 45.37 Facilities Maintenance Helper \$ 23.77 \$ 28.52 Facilities Maintenance Worker I \$ 31.10 \$ 37.33 Facilities Maintenance Worker II \$ 33.45 \$ 40.14 Finance & Administrative Services Analyst \$ 44.83 \$ 53.79 Information Technology Technician I \$ 31.86 \$ 38.23 Information Technology Technician II \$ 35.12 \$ 42.15 Maintenance Chief \$ 47.06 \$ 56.48 Meter Technician \$ 26.86 \$ 32.24 Purchasing Agent \$ 33.45 \$ 40.14 Utilities Coordinator \$ 35.12 \$ 42.15 Water Efficiency Helper \$ 32.66 \$ 39.18 Water Efficiency Technician II \$ 30.33 \$ 36.40 Water Efficiency Technician II \$ 32.65 \$ 39.18 Water Treatment Plant Operator II \$ 35.12 \$ 42.15 Water Treatment Plant Operator III \$ 30.33 \$ 36.40	Engineering Technician I	\$	31.10	\$	37.33		
Facilities Maintenance Helper\$ 23.77\$ 28.52Facilities Maintenance Worker I\$ 31.10\$ 37.33Facilities Maintenance Worker II\$ 33.45\$ 40.14Finance & Administrative Services Analyst\$ 44.83\$ 53.79Information Technology Technician I\$ 31.86\$ 38.23Information Technology Technician II\$ 35.12\$ 42.15Maintenance Chief\$ 47.06\$ 56.48Meter Technician\$ 26.86\$ 32.24Purchasing Agent\$ 35.12\$ 42.15Water Efficiency Helper\$ 22.65\$ 27.19Water Efficiency Lead Worker\$ 32.66\$ 39.18Water Efficiency Technician II\$ 30.33\$ 36.40Water Treatment Plant Operator II\$ 35.12\$ 42.15Water Treatment Plant Operator III\$ 38.72\$ 46.47	Engineering Technician II	\$	34.29	\$	41.15		
Facilities Maintenance Worker I\$ 31.10\$ 37.33Facilities Maintenance Worker II\$ 33.45\$ 40.14Finance & Administrative Services Analyst\$ 44.83\$ 53.79Information Technology Technician I\$ 31.86\$ 38.23Information Technology Technician II\$ 35.12\$ 42.15Maintenance Chief\$ 47.06\$ 56.48Meter Technician\$ 26.86\$ 32.24Purchasing Agent\$ 35.12\$ 40.14Utilities Coordinator\$ 35.12\$ 42.15Water Efficiency Helper\$ 22.65\$ 27.19Water Efficiency Lead Worker\$ 32.66\$ 39.18Water Efficiency Technician II\$ 30.33\$ 36.40Water Treatment Plant Operator II\$ 35.12\$ 42.15Water Treatment Plant Operator III\$ 38.72\$ 46.47	Engineering Technician III	\$	37.80	\$	45.37		
Facilities Maintenance Worker II\$ 33.45\$ 40.14Finance & Administrative Services Analyst\$ 44.83\$ 53.79Information Technology Technician I\$ 31.86\$ 38.23Information Technology Technician II\$ 35.12\$ 42.15Maintenance Chief\$ 47.06\$ 56.48Meter Technician\$ 26.86\$ 32.24Purchasing Agent\$ 35.12\$ 40.14Utilities Coordinator\$ 35.12\$ 42.15Water Efficiency Helper\$ 22.65\$ 27.19Water Efficiency Lead Worker\$ 32.66\$ 39.18Water Efficiency Technician II\$ 30.33\$ 36.40Water Treatment Plant Operator II\$ 35.12\$ 42.15Water Treatment Plant Operator III\$ 38.72\$ 46.47	Facilities Maintenance Helper	\$	23.77	\$	28.52		
Finance & Administrative Services Analyst\$ 44.83\$ 53.79Information Technology Technician I\$ 31.86\$ 38.23Information Technology Technician II\$ 35.12\$ 42.15Maintenance Chief\$ 47.06\$ 56.48Meter Technician\$ 26.86\$ 32.24Purchasing Agent\$ 33.45\$ 40.14Utilities Coordinator\$ 35.12\$ 42.15Water Efficiency Helper\$ 22.65\$ 27.19Water Efficiency Lead Worker\$ 32.26\$ 39.18Water Efficiency Technician II\$ 30.33\$ 36.40Water Treatment Plant Operator II\$ 35.12\$ 42.15Water Treatment Plant Operator III\$ 38.72\$ 46.47	Facilities Maintenance Worker I	\$	31.10	\$	37.33		
Information Technology Technician I\$ 31.86\$ 38.23Information Technology Technician II\$ 35.12\$ 42.15Maintenance Chief\$ 47.06\$ 56.48Meter Technician\$ 26.86\$ 32.24Purchasing Agent\$ 33.45\$ 40.14Utilities Coordinator\$ 35.12\$ 42.15Water Efficiency Helper\$ 22.65\$ 27.19Water Efficiency Lead Worker\$ 32.66\$ 39.18Water Efficiency Technician II\$ 30.33\$ 36.40Water Treatment Plant Operator II\$ 35.12\$ 42.15Water Treatment Plant Operator III\$ 38.72\$ 46.47	Facilities Maintenance Worker II	\$	33.45	\$	40.14		
Information Technology Technician II \$ 35.12 \$ 42.15 Maintenance Chief \$ 47.06 \$ 56.48 Meter Technician \$ 26.86 \$ 32.24 Purchasing Agent \$ 33.45 \$ 40.14 Utilities Coordinator \$ 35.12 \$ 42.15 Water Efficiency Helper \$ 22.65 \$ 27.19 Water Efficiency Lead Worker \$ 32.66 \$ 39.18 Water Efficiency Technician I \$ 27.52 \$ 33.03 Water Efficiency Technician II \$ 30.33 \$ 36.40 Water Treatment Plant Operator I \$ 35.12 \$ 42.15 Water Treatment Plant Operator III \$ 38.72 \$ 46.47	Finance & Administrative Services Analyst	\$	44.83	\$	53.79		
Maintenance Chief \$ 47.06 \$ 56.48 Meter Technician \$ 26.86 \$ 32.24 Purchasing Agent \$ 33.45 \$ 40.14 Utilities Coordinator \$ 35.12 \$ 42.15 Water Efficiency Helper \$ 22.65 \$ 27.19 Water Efficiency Lead Worker \$ 32.66 \$ 39.18 Water Efficiency Technician I \$ 27.52 \$ 33.03 Water Efficiency Technician II \$ 30.33 \$ 36.40 Water Treatment Plant Operator I \$ 35.12 \$ 42.15 Water Treatment Plant Operator III \$ 38.72 \$ 46.47	Information Technology Technician I	\$	31.86	\$	38.23		
Meter Technician\$ 26.86\$ 32.24Purchasing Agent\$ 33.45\$ 40.14Utilities Coordinator\$ 35.12\$ 42.15Water Efficiency Helper\$ 22.65\$ 27.19Water Efficiency Lead Worker\$ 32.66\$ 39.18Water Efficiency Technician I\$ 27.52\$ 33.03Water Efficiency Technician II\$ 30.33\$ 36.40Water Treatment Plant Operator II\$ 35.12\$ 42.15Water Treatment Plant Operator III\$ 38.72\$ 46.47	Information Technology Technician II	\$	35.12	\$	42.15		
Purchasing Agent\$ 33.45\$ 40.14Utilities Coordinator\$ 35.12\$ 42.15Water Efficiency Helper\$ 22.65\$ 27.19Water Efficiency Lead Worker\$ 32.66\$ 39.18Water Efficiency Technician I\$ 27.52\$ 33.03Water Efficiency Technician II\$ 30.33\$ 36.40Water Treatment Plant Operator I\$ 32.65\$ 39.18Water Treatment Plant Operator II\$ 35.12\$ 42.15Water Treatment Plant Operator III\$ 38.72\$ 46.47	Maintenance Chief	\$	47.06	\$	56.48		
Utilities Coordinator\$ 35.12\$ 42.15Water Efficiency Helper\$ 22.65\$ 27.19Water Efficiency Lead Worker\$ 32.66\$ 39.18Water Efficiency Technician I\$ 27.52\$ 33.03Water Efficiency Technician II\$ 30.33\$ 36.40Water Treatment Plant Operator I\$ 32.65\$ 39.18Water Treatment Plant Operator II\$ 35.12\$ 42.15Water Treatment Plant Operator III\$ 38.72\$ 46.47	Meter Technician	\$	26.86	\$	32.24		
Water Efficiency Helper\$ 22.65\$ 27.19Water Efficiency Lead Worker\$ 32.66\$ 39.18Water Efficiency Technician I\$ 27.52\$ 33.03Water Efficiency Technician II\$ 30.33\$ 36.40Water Treatment Plant Operator I\$ 32.65\$ 39.18Water Treatment Plant Operator II\$ 35.12\$ 42.15Water Treatment Plant Operator III\$ 38.72\$ 46.47	Purchasing Agent	\$	33.45	\$	40.14		
Water Efficiency Lead Worker\$ 32.66\$ 39.18Water Efficiency Technician I\$ 27.52\$ 33.03Water Efficiency Technician II\$ 30.33\$ 36.40Water Treatment Plant Operator I\$ 32.65\$ 39.18Water Treatment Plant Operator II\$ 35.12\$ 42.15Water Treatment Plant Operator III\$ 38.72\$ 46.47	Utilities Coordinator	\$	35.12	\$	42.15		
Water Efficiency Technician I\$ 27.52\$ 33.03Water Efficiency Technician II\$ 30.33\$ 36.40Water Treatment Plant Operator I\$ 32.65\$ 39.18Water Treatment Plant Operator II\$ 35.12\$ 42.15Water Treatment Plant Operator III\$ 38.72\$ 46.47	Water Efficiency Helper	\$	22.65	\$	27.19		
Water Efficiency Technician II\$ 30.33\$ 36.40Water Treatment Plant Operator I\$ 32.65\$ 39.18Water Treatment Plant Operator II\$ 35.12\$ 42.15Water Treatment Plant Operator III\$ 38.72\$ 46.47	Water Efficiency Lead Worker	\$	32.66	\$	39.18		
Water Treatment Plant Operator I\$ 32.65\$ 39.18Water Treatment Plant Operator II\$ 35.12\$ 42.15Water Treatment Plant Operator III\$ 38.72\$ 46.47	Water Efficiency Technician I	\$	27.52	\$	33.03		
Water Treatment Plant Operator II\$ 35.12\$ 42.15Water Treatment Plant Operator III\$ 38.72\$ 46.47	Water Efficiency Technician II	\$	30.33	\$	36.40		
Water Treatment Plant Operator III\$ 38.72\$ 46.47	Water Treatment Plant Operator I	\$	32.65	\$	39.18		
	Water Treatment Plant Operator II	\$	35.12	\$	42.15		
Water Treatment Plant Operator IV\$ 42.68\$ 51.23	Water Treatment Plant Operator III	\$	38.72	\$	46.47		
	Water Treatment Plant Operator IV	\$	42.68	\$	51.23		

Exempt Positions	Annual Rate Range
(Annual Salaries based on 2080 Hours)	Minimum Maximum
Associate Engineer	\$ 110,635.20 \$ 132,766.40
Customer Service Manager	\$ 107,952.00 \$ 129,521.60
Engineering Services Manager	\$ 137,758.40 \$ 165,297.60
Field Services Manager	\$ 118,996.80 \$ 142,792.00
General Manager (Contract)	\$ 191,590.00 \$ 191,590.00
Operations Manager	\$ 148,262.40 \$ 177,923.20
Senior Engineer	\$ 121,971.20 \$ 146,348.80
Water Resources Manager	\$ 102,606.40 \$ 127,233.60
Water Treatment Plant Manager	\$ 127,371.20 \$ 151,748.80

* This is a frozen Compensation Schedule. No COLA's may be applied to this schedule. This schedule is for employees hired on or before August 28, 2019 if the maximum pay for the position is greater than the maximum pay for the same position on Schedule B. When maximum pay on Schedule B is equal to or greater than maximum pay on Schedule A, the position is eliminated from Schedule A and the employee pay is governed by Schedule B. Until that time, employees may move within these ranges from either COLA's or merit pay increases, but the range itself is frozen and closed to new employees.



SAN JUAN WATER DISTRICT COMPENSATION SCHEDULE - B

EFFECTIVE: August 28, 2019 for all employees hired after August 28, 2019 and those hired prior if maximum pay on this schedule is greater than maximum pay on Schedule A

Non Exampt Desitions		Hourly Rate Range			
Non-Exempt Positions		Minimum		Maximum	
Accountant	\$	34.02	\$	40.82	
Accounting Technician I	\$	24.01	\$	28.81	
Accounting Technician II	\$	26.52	\$	31.83	
Accounting Technician III	\$	29.30	\$	35.16	
Admin. Assistant - Board Secretary	\$	36.47	\$	43.76	
CMMS/GIS Coordinator	\$	34.70	\$	41.64	
Chief Operator	\$	45.85	\$	55.02	
Construction Inspector I	\$	29.30	\$	35.16	
Construction Inspector II	\$	32.36	\$	38.84	
Construction Inspector III	\$	35.75	\$	42.90	
Customer Service Technician I	\$	21.96	\$	26.35	
Customer Service Technician II	\$	24.25	\$	29.10	
Customer Service Technician III	\$	26.79	\$	32.15	
Distribution Lead Worker	\$	38.33	\$	46.00	
Distribution Operator I	\$	25.74	\$	30.89	
Distribution Operator II	\$	28.44	\$	34.13	
Distribution Operator III	\$	31.41	\$	37.70	
Distribution Operator IV	\$	34.70	\$	41.64	
Electrical & Instrumentation Technician	\$	42.34	\$	50.81	
Engineering Technician I	\$	27.33	\$	32.79	
Engineering Technician II	\$	30.19	\$	36.22	
Engineering Technician III	\$	33.35	\$	40.01	
Facilities Maintenance Helper	\$	22.17	\$	26.61	
Facilities Maintenance Worker I	\$	27.06	\$	32.47	
Facilities Maintenance Worker II	\$	29.89	\$	35.87	
Finance & Administrative Services Analyst	\$	41.09	\$	49.31	
Information Technology Technician I	\$	26.52	\$	31.83	
Information Technology Technician II	\$	29.30	\$	35.16	
Maintenance Chief	\$	44.72	\$	53.67	
Meter Technician	\$	25.24	\$	30.28	
Pump Station Lead	\$	42.34	\$	50.81	
Pump Station Technician	\$	38.33	\$	46.00	
Purchasing Agent	\$	29.59	\$	35.51	
Utilities Coordinator	\$	34.70	\$	41.64	
Water Efficiency Helper	\$	21.10	\$	25.32	
Water Efficiency Lead Worker	\$	31.41	\$	37.70	
Water Efficiency Technician I	\$	25.74	\$	30.89	
Water Efficiency Technician II	\$	28.44	\$	34.13	
Water Treatment Plant Operator I	\$	25.74	\$	30.89	
Water Treatment Plant Operator II	\$	28.44	\$	34.13	
Water Treatment Plant Operator III	\$	31.41	\$	37.70	
Water Treatment Plant Operator IV	\$	34.70	\$	41.64	

Exempt Positions	Annual Rate Range			
(Annual Salaries based on 2080 Hours)	Minimum		Maximum	
Associate Engineer	\$ 98,259.20	\$	114,894.40	
Customer Service Manager	\$ 105,331.20	\$	126,401.60	
Director of Finance	\$ 144,830.40	\$	173,804.80	
Engineering Services Manager	\$ 136,448.00	\$	163,737.60	
Field Services Manager	\$ 107,993.60	\$	129,584.00	
General Manager (Contract)	\$ 191,588.80	\$	191,588.80	
Information Technology Manager	\$ 105,331.20	\$	126,401.60	
Operations Manager	\$ 144,830.40	\$	173,804.80	
Safety/Regulatory Compliance Specialist	\$ 90,729.60	\$	108,888.00	
Senior Engineer	\$ 108,534.40	\$	130,228.80	
Water Resources Manager	\$ 105,331.20	\$	126,401.60	
Water Treatment Plant Manager	\$ 110,718.40	\$	132,849.60	

AGENDA ITEM IV-3

REQUEST FOR PROPOSAL

CONSULTANT SERVICES FOR A SACRAMENTO REGION WATER UTILITY COLLABORATION/INTEGRATION STUDY

A. INTRODUCTION:

A consortium of nine water supply agencies in the Sacramento Region is seeking a consultant for professional services to assist with the preparation of a Sacramento Region Water Utility Collaboration/Integration Study (Study). The nine agencies consist of Carmichael Water District, Citrus Heights Water District, City of Folsom, Del Paso Manor Water District, Fair Oaks Water District, Orange Vale Water Company, Rio Linda/Elverta Community Water District, Sacramento Suburban Water District (SSWD) and San Juan Water District (SJWD) (Agencies). For organizational purposes, SSWD will serve as the lead or coordinating agency for an evaluation of collaboration/integration opportunities considered in this feasibility and planning study.

STUDY OBJECTIVE: Identify ways the Agencies can become more efficient in working together to minimize cost to their customers and optimize the use of their water supplies, personnel, equipment, infrastructure and other resources, as well as improve their ability to influence state and federal policies. As part of the Study, the selected consultant should identify opportunities for coordinating or integrating policies, programs, services, projects and activities to create efficiencies, improve results and achieve an overall cost benefit to the Agencies' customers. The Scope of Work is a threshold study of the range of alternatives, which include potential integration of selected projects, programs and services, up to and including integration or consolidation of two or more of the Agencies into a single organization.

Background

In 2013, SSWD and San Juan Water District entered into an agreement to begin identifying opportunities to improve collaboration and potentially merge operations into one consolidated district. A Phase 1 Study, focused on high-level evaluation of three options, was completed in 2014. A Phase 2A Study, focused on governance and organizational design of one alternative, was completed in 2015.

At the June 2015 Joint Board Meeting, the SSWD Board of Directors made a decision to suspend all work on the consolidation analysis until SSWD coordinated with the SJWD Wholesale Customer Agencies (Citrus Heights Water District, Fair Oaks Water Districts, Orange Vale Water Company, and City of Folsom) to ensure that a process be developed whereby Wholesale Customer Agencies' issues and concerns can be addressed, and evaluate the independent research on SJWD water rights that SSWD commissioned. SSWD has determined that the design of this proposed Study will address these concerns, and SSWD is ready to move forward with further analysis as proposed in this RFP.

In March 2018, SSWD received correspondence from the SJWD General Manager, on behalf of the Board of Directors of SJWD, inquiring about the status of the merger discussions previously conducted by SSWD and SJWD. At SSWD's March 2018 regular Board meeting, the Board approved implementation of a 2X2 Committee to meet with SSWD's General Manager and develop goals and discussion points.

Due to interests of other local water agencies to move forward in discussions pertaining to collaboration/integration opportunities, it has now evolved into a broader level of involvement in the Sacramento Region.

Structure and Meetings

As noted, SSWD will be responsible for administration of the project, and will be the primary contact for the consultant. The project will be overseen by a Steering Committee, composed of at least one executive from each of the Agencies. The consultant will meet with the Steering Committee as necessary, but at least once to initiate the project, and then at the end of each Activity phase. In addition, during the analysis phase of the consultant's work, the consultant will need to communicate with each agency's subject matter expert staff as required.

The consultant will also need to plan to present the results of each Activity phase to a facilitated joint meeting of the Boards of Directors/City Councils of the Agencies (a maximum of 4 meetings total for the Boards/Councils).

The consultant needs to identify in the proposal the intersection points with Agency personnel throughout the Study.

B. REQUESTED SCOPE OF WORK:

1. SERVICES DESIRED:

The following is a requested scope of work to be utilized in submitting a response.

Scope of Work Activity 1: Describe the current environment

(a) Describe the utilities, background

Document the operational responsibilities of the various Agencies related to water services. Document the service standards, policies, procedures and organizational staffing for each agency. Provide an overview of how customers receive their water supplies in the areas served by the Agencies.

(b) Inventory services offered by each Agency

Create a template to be completed by the Agencies to identify the services offered by each Agency (i.e. water treatment and distribution, meter reading and billing, water efficiency on system and per customer basis, budgeting and accounting, etc.) Identify program/service operating goals, operating costs, water supply costs, performance data and key projects that are either planned or in execution.

Request for Proposal Consultant Services for a Sacramento Region Water Utility Collaboration/Integration Study Page 2 Inventory Agency Capital Improvement Programs and Advanced Planning Efforts for Infrastructure and Significant Asset Management, including expected future costs.

(c) Inventory current collaborations

Create an inventory of current collaborations between/among the Agencies

(d) Describe existing financial approaches

Prepare a description of the current financial environment of the Agencies, including debt capacity and obligations, credit ratings, rate structure, financial policies, asset base, reserve levels, number of customers, annual revenues, property tax receipts, operating rates and connection fees and other relevant factors. Create a template to be completed by the Agencies to obtain information.

(e) Identify stakeholders

Identify current stakeholders of the Agencies and their interests {including customers (particularly those in Disadvantaged Communities), developers, employees and other stakeholders).

(f) Review and Revise Problem Statements

Evaluate the problem statements defined by the Agencies and recommend any additions or edits. The problem statements will help inform the scope of the Study. The draft list of problem statements accompanies this RFP as Attachment C.

Scope of Work Activity 2: Conduct benchmarking

(a) Conduct peer benchmarking

Conduct a peer benchmarking study to compare key indicators for the Agencies, such as staffing, functions provided, organization structure, and collaborative efforts. Consult with the Agencies in establishing criteria for choosing the peer agencies.

(b) Identify and performance measures to evaluate collaboration/integration alternatives/options

Ascertain evaluative benchmarks for the peer agencies and compare with the Agencies. At a minimum, benchmarks need to cover the following aspects of the projects/programs/organizations being assessed: 1) Legal; 2) Financial; 3) Management/Governance; and 4) Operational.

Scope of Work Activity 3: Identify opportunities for the future

(a) Identify economies of scale

Request for Proposal Consultant Services for a Sacramento Region Water Utility Collaboration/Integration Study Page 3 Identify services or purchases that are amenable to savings due to scale. Describe the potential benefits and challenges of combining such services.

(b) Identify opportunities and challenges for service integration

Identify opportunities and challenges for integrating services within the Agencies. Specify which services could be integrated, the associated costs and benefits, and key factors that would need to be addressed. Recognize that there will be a growth in service connections in the future. Provide a framework for next steps and phasing of implementation.

(c) Identify opportunities and challenges for facilities integration

Identify opportunities and challenges for combining or integrating facilities (i.e., buildings and grounds, but not water treatment and distribution) that would create cost savings to the Agencies and their customers. Describe the potential benefit and the factors that would need to be addressed in integrating such facilities Recognize that there will be a growth in service connections in the future. Provide a framework for next steps and phasing of implementation.

Deliverables

It is understood that the consultant will begin the Study by completing the scope of work activity #1, followed by activity #2 and finish with activity #3. The consultant shall provide to the Steering Committee a report at the completion of each of the three activities in the scope of work, detailing the information collected, the analysis conducted and any results or recommendations. The consultant shall also provide the Steering Committee a final report, integrating the results of the three activities and a summary of the complete project.

2. MINIMUM QUALIFICATIONS OF CONSULTANT:

It is expected that the proposer will have experience with public sector projects of similar nature and scope, including the ability (whether directly or through a subconsultant) to address relevant legal, financial, management/governance and operational issues. The successful proposer will demonstrate experience with a minimum of three municipally-directed projects pertaining specifically to evaluation of utility services.

3. INSURANCE REQUIREMENTS:

The firm or individual selected to perform the work will be required to provide with the contract insurance and indemnification in the amount shown in Exhibit B within Attachment A.

Attachments: A – Professional Services Agreement B – Conflict of Interest form

- C Initial list of Problem Statements

Attachment C Initial List of Problem Statements

Problem Statements

- 1. Water supplies in the American River basin are becoming more variable and likely less reliable than in the past, due in part to climate change, environmental regulatory requirements and competing demands.
- 2. The areas served by the participating agencies were extensively developed during the second half of the last century and the water supply infrastructure installed at that time is in need of repair and replacement.
- 3. During normal to wet years, various water agencies in the Sacramento region have more water available under their water rights and contracts than necessary to meet customer demands, and use of this surplus water is not optimized.
- 4. Water supply infrastructure among the agencies in this analysis has varying levels of underutilized collection, treatment, storage and delivery capacity.
- 5. The agencies in this analysis face various financial and operational challenges in providing services to their customers and performing business functions.
- 6. The agencies in this analysis face increasing operational costs.
- 7. The sizes of the agencies in this analysis limit their ability to dedicate staff time to legislative, policy and regulatory issues.

Goals

The participating agencies will collaborate to:

- 1. Enhance water supply reliability by optimizing the use of surface water and groundwater supplies. Plan for and develop resilient responses to changes in water supplies that result from climate change and new regulatory requirements.
- 2. Repair, replace and improve water supply infrastructure and related agency assets in the most efficient and cost-effective manner possible.

- 3. Provide excellent service and the best value to customers.
- 4. Achieve more effective advocacy and the best outcomes possible on legislation and regulations in both Sacramento and Washington, D.C.

AGENDA ITEM IV-4

STRATEGIC PLAN 2018-2022



SAN JUAN WATER DISTRICT Granite Bay, California



Intentionally Left Blank

TABLE OF CONTENTS

FOREWORD	1
STRATEGIC PLAN PARTICIPANTS	2
MISSION STATEMENT	3
VISION STATEMENT	3
DISTRICT OVERVIEW	4
SAN JUAN WATER DISTRICT TIMELINE	5
SAN JUAN WATER DISTRICT COLLABORATIONS	7
GOALS	8
CORE VALUES	20

FOREWORD

Welcome to the San Juan Water District's Strategic Plan. With its 150⁺ year history and now more than 60 years of operation as San Juan Water District, the District continues to provide reliable water supply for communities in Sacramento and Placer Counties. Meeting the needs of our customers for reliable, high quality water supplies in an ever-changing regulatory and hydrologic environment can be challenging and requires thoughtful planning, as elucidated in this Strategic Plan.

Our mission, vision and values are the foundation for our operations and articulate our dedication to high quality service and environmental protection. The Strategic Plan encompasses these elements and outlines the goals and objectives that we will pursue to meet our mission and achieve our vision. The Plan incorporates the principles of fiscal responsibility, customer service and operational excellence.

This plan is our roadmap for the next two to five years, and will guide our decisions on annual budgets and operating plans. The Board of Directors and District management and staff will implement these plans to ensure efficient and effective operations that meet our commitment to our retail and wholesale customers, and our goal of protecting our water rights and supplies for years to come.

Martin Hanneman President, Board of Directors

Helliker

Paul Helliker General Manager

STRATEGIC PLAN PARTICIPANTS

Ted Costa, SJWD Director Marty Hanneman, SJWD Director Ken Miller, SJWD Director Dan Rich, SJWD Director Pam Tobin, SJWD Director Paul Helliker, SJWD General Manager Donna Silva, SJWD Finance Director Tony Barela, SJWD Operations Manager Rob Watson, SJWD Engineering Services Manager Lisa Brown, SJWD Customer Service Manager George Machado, SJWD Field Services Manager Greg Turner, SJWD Water Treatment Plant Superintendent Greg Zlotnick, SJWD Water Resources Manager Chris von Collenberg, SJWD IT Manager Teri Grant, SJWD Board Secretary/Administrative Assistant Marcus Yasutake, City of Folsom Tom Gray, Fair Oaks Water District Sharon Wilcox, Orange Vale Water Company Joe Duran, Orange Vale Water Company John Wingerter, Orange Vale Water Company Dan York, Sacramento Suburban Water District Einar Maisch, Placer County Water Agency Tom Gohring, Water Forum Ellen Cross, Strategy Driver, Inc., Facilitator

MISSION STATEMENT

Our mission is to ensure the delivery of a reliable water supply of the highest quality at the lowest reasonable price.



VISION STATEMENT

To be a recognized industry leader in the treatment and distribution of a reliable supply of safe and clean drinking water, while protecting and retaining the District's water rights and supply.

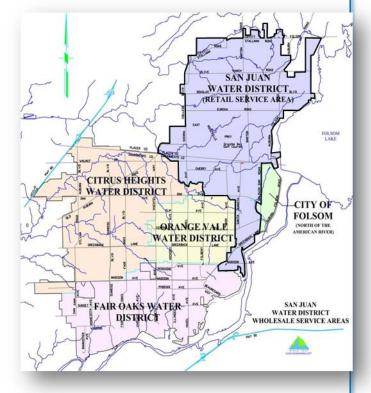
DISTRICT OVERVIEW

The San Juan Water District (District) began as the North Fork Ditch Company, which started providing water to the area in 1854. The San Juan Water District, as it exists today, was formed as the result of petitions being presented to the Board of Supervisors of Sacramento and Placer Counties by Citrus Heights Water District, Fair Oaks Water District, Orange Vale Water Company and a group of homeowners in South Placer County. An election was then held within the boundaries of the sponsoring petitioners on February 10, 1954. At this election, voters approved the formation of the San Juan Water District by nearly a two-thirds majority and elected five Directors. The District is a community services district formed under Section 60000 et seq., Title 5, Division 3 of the California Government Code.

The District provides both wholesale and retail water service. The wholesale area (which includes the District's 17 square mile retail area) covers approximately 46 square miles in northeastern Sacramento and southeastern Placer Counties. The District wholesales

water to San Juan Retail, Citrus Heights and Fair Oaks Water Districts, Orange Vale Water Company, and to the City of Folsom for its customers north of the American River. The District serves a population of approximately 151,000 within its wholesale service area.

The District's existing water supply consists of three separate raw water contracts. The first source of water is a settlement contract with the U.S. Bureau of Reclamation (Reclamation) that provides, in perpetuity, for the delivery of 33,000 acre-feet of water from the American River based upon the District's water rights, which date from 1853 and 1928. The second source is a longterm contract with Reclamation for 24,200 acre-feet of Central Valley Project water that expires February 28, 2045, but which can be renewed. The third source is a contract with Placer County Water Agency for



up to 25,000 acre-feet of water. All sources of surface water are either stored or flow through Folsom Lake and delivery is taken at Folsom Dam outlets, either by gravity or pumped by Reclamation's Folsom Pumping Plant.

SAN JUAN WATER DISTRICT TIMELINE

- 1853: Notice of appropriation of 3,000 miner's inches (about 60 CFS) from the North Fork of the American River for mining and agriculture posted at dam site by North Fork American River and Mining Company
- 1854: Construction of rock diversion dam on North Fork American River at Tamaroo Bar commenced; first water diversions
- 1889: Orange Vale Mutual Water Company signs a water supply contract with North Fork Ditch Company



- 1916: Hinkle Reservoir constructed on 15.4 acres of land purchased in 1902 from the Hinkle family
- 1917: Fair Oaks Irrigation District formed to irrigate 4,000 acres with water purchased from North Fork Ditch Company
- 1920: Citrus Heights Irrigation District formed to irrigate 3,157 acres with water purchased from North Fork Ditch Company
- 1928: Notice of appropriation of about 6,600 acre-feet filed in February. (This diversion right was limited to 15 cfs from June 1 thru November 1 when the final license was issued in the 1960's.)
- 1949: Congress authorizes Folsom Dam to create one-million acre foot reservoir
- 1954: Settlement agreement between Reclamation and North Fork Ditch Company: providing for Reclamation to deliver 33,000 acre feet per year at a maximum rate of 75 CFS from Folsom Reservoir
- Feb. 10, 1954: Voters create San Juan Suburban Water District
- May 25, 1954: New San Juan Suburban Water District acquires North Fork Ditch Company's water system and water rights

SAN JUAN WATER DISTRICT TIMELINE (con't)

- May 5, 1956: Folsom Dam dedicated
- 1957: First water deliveries from Folsom Reservoir to Hinkle Reservoir
- 1962: San Juan enters into Central Valley Project (CVP) water service contract with Reclamation for additional supplies
- 1967: San Juan and Reclamation agree to reduce the CVP water service contract entitlement
- 1972: San Juan enters into contract with Placer County Water Agency for supplemental water supply
- 1979: The water treatment plant constructed and begins operating, built with a portion of the \$4.2 million bonds issued in 1973



- 1992: Congress passes Central Valley Project Improvement Act, requiring water meters for San Juan customers
- 1996: San Juan enters into Warren Act Contract with Reclamation for delivery of PCWA contract water
- 1997: Cooperative Transmission Pipeline completed and operational, providing significant increased benefits for transmission capacity and reliability for San Juan, its wholesale customer agencies and other regional partners
- 2000: Water Forum Agreement signed
- 2001: Regional Water Authority established
- 2011: Solar Facility Project completed
- 2017: Water Treatment Plant renovated after permit upgrade in 2013 to 150 MGD

SAN JUAN WATER DISTRICT COLLABORATIONS

"Through Orange Vale Water Company's collaborative relationship with San Juan Water District, the Wholesale Metering Project was a huge success. The new meters provided greater accuracy in monitoring water supply and demand for our customers, enhancing overall customer confidence." – Sharon Wilcox, Former General Manager, Orange Vale Water Company

"Sacramento Suburban Water District [SSWD] has enjoyed a long and successful relationship with San Juan Water District [SJWD]. The districts have worked together on multiple fronts for many decades. With the construction of the Cooperative Transmission Pipeline [CTP] in 1996, and its extension, the Antelope Transmission Pipeline, the water transmission systems of both districts were connected. Since these transmission pipelines were built, SJWD has treated SSWD surface water and delivered it to SSWD as part of a successful SSWD conjunctive use program. In 2014 and 2015, a pump station on the CTP was constructed allowing SSWD's groundwater supplies to be pumped into SJWD in extraordinary drought and emergency situations." – Dan Bills, Finance Director, Sacramento Suburban Water District

"San Juan Water District was a founding member of the Regional Water Authority in 2001 and remains a valued partner to this day." – John Woodling, Executive Director, Regional Water Authority

"Through our yearlong efforts, San Juan Water District and South Placer Fire Protection District managed a successful multi-agency effort to redefine how residential fire sprinkler systems are designed and installed to provide greater confidence in their life safety operation while reducing possible cross connection water quality concerns for all new developments." –Chief Mike Ritter, South Placer Fire Protection District

GOALS

The District has adopted the following goals to guide its operations. Each of these goals tells us what we want to achieve and where we are going. The objectives that relate to each goal define what we need to accomplish in the near term. Each year, District staff prepare a budget and operational plan for approval by the Board, which allocate the resources and specify the tasks necessary to achieve these objectives. Finally, performance metrics define the quantifiable indicators which we will use to measure our progress in meeting these goals.

- Ensure Water Supply Reliability
- Optimize Operations and Delivery for High Quality and Reliable Water
- Ensure Customer Service through Consistent Access and Timely Responsiveness
- Operate the District Sustainably and in a Financially Sound Manner while Maintaining a Fair Rate Structure
- Provide a Capable High Quality Work Force and Ensure a Safe Work Environment

GOAL A: Ensure Water Supply Reliability

Ensure a high-quality water supply now and into the future that is reliable and sustainable, and while protecting the District's water rights and contracts.

Strategic Objectives

- 1. Partner with RWA agencies and other water Districts in California to promote legislation and regulations that allow the District to accomplish its mission.
- 2. Develop and implement a water transfer plan, including groundwater banking and substitution transfers.
- 3. Re-initiate merger discussions with SSWD.
- 4. Plan for future droughts and climate change impacts, including implementing a robust emergency plan for Folsom operations.
- 5. Strategically protect water rights and other District supplies in proceedings such as those associated with the California WaterFix and the Bay-Delta Water Quality Control Plan, including promoting the Modified Flow Management Standard.
- 6. Update the Urban Water Management Plan, to assess supply and demand conditions and future needs.
- 7. Apply for federal and state grants for studies and projects to provide reliable water supplies.

Performance Metrics

Key Performance Indicator	FY2019 Target
Amount of water transferred in groundwater substitution transfers	4,000 acre-feet
Amount of water transferred in conserved water transfers	5,000 acre-feet
Percent of grant applications we expect to be approved	> 75%
Rate of success in achieving positions adopted by Board on regulations and legislation	> 75%



GOAL B: Optimize Operations and Delivery for High Quality and Reliable Water

Meet or surpass public health and regulatory requirements, operate the District's treatment and delivery systems in a sound and sustainable manner and maintain and improve the District's infrastructure to meet the needs of our customers.

Strategic Objectives

- 1. Update the infrastructure master plan(s) to prioritize & implement infrastructure rehabilitation/replacement and align with future rate study by 2019.
- 2. Update Operations & Maintenance Programs and enhance technology that focuses on Prioritized, Predictive and Preventative Maintenance.
- 3. Implement Capital Improvement Program.
- Implement the Hinkle Reservoir Replacement Project. Coordinate with Wholesale Customer Agencies and regional partners for optimized operation during construction.
- 5. Complete a review and update Safety and Regulatory Compliance Program.
- 6. Collaborate with Wholesale Customer Agencies to optimize water reliability and operation for mutual benefit.
- 7. Meet or surpass State and Federal drinking water quality goals and standards and meet all regulatory reporting goals.
- Maintain an active Emergency Preparedness Program to plan for and manage the District's functions during an emergency and allow for an efficient and effective recovery following an emergency.

Performance Metrics

Key Performance Indicator	FY2019 Target
Capital Improvement Projects Completed	100%
CMMS Optimization	Implement an evaluation of the current CMMS program, the District's use of the program and potential improvements to optimize the program.
% of water quality goals met	100%
% of water quality regulations met	100%
Meets 80% Turbidity Reduction Standard	100%
% of water system valves exercised annually	10%
% Backflows Tested & Certified	100%
# Residential Meters Tested	120
# Hydrant Maintenance Completed	150



GOAL C: Ensure Customer Service through Consistent Access and Timely Responsiveness

Provide excellent service to our retail area customers, and promote the wise and efficient use of water. Continue to build positive relationships with Wholesale Customer Agencies.

Strategic Objectives

- 1. Optimize availability of District information to promote transparency and customer education for common District functions and services (including rates, budget, capital projects, maintenance, value of water, etc.)
- 2. Implement a long-term efficiency program, which includes a robust customer engagement program that meets the State's regulatory requirements.
- 3. Provide accurate and timely billing for water service.
- 4. Ensure efficient migration of utility billing system to accounting and financial system.
- 5. Provide excellent customer service via a transparent and interactive service portal and timely response to requests.
- 6. Complete customer satisfaction survey every 5 years achieving an 85% good or excellent customer satisfaction rating for customer service.
- 7. Focus interactions with Wholesale Customer Agencies to promote and increase transparency, communication and collaboration where appropriate.

Performance Metrics

Key Performance Indicator	FY2019 Target
Utilize internal website transparency tools to ensure all transparency requirements are met.	Review website each January for compliance.
Utilize multiple forms of communication including social media, website, e-blasts, newsletters, bill inserts, bill messages, town hall meetings, neighborhood meetings, and Chambers of Commerce.	Create bi-monthly WaterGram, monthly e-blast, monthly bill message, and bill inserts as necessary. Conduct annual town hall meeting and neighborhood meetings and Chamber events as requested.
Meet statewide water reduction target.	413 GPCD by December 31, 2020.
Develop list of efficiency workshop topics and create a marketing plan for each event.	January of each year.
Maintain bill accuracy.	Evaluate each billing packet for 99% accuracy or greater
Implement safeguards in billing system to prevent risk of fraud/theft and secure customer information including isolation of at risk job tasks and creating internal system software security protocols.	Evaluate billing process annually for risks.
Implement a billing system portal that will provide customers comprehensive information 24/7 regarding water use, bill pay services and customer transactions.	Evaluate customer service features annually for effectiveness and usability.

GOAL D: Operate the District Sustainably and in a Financially Sound Manner while Maintaining a Fair Rate Structure

Manage the District's finances to meet funding needs and ensure that retail and wholesale water rates are fair and reasonable.

Strategic Objectives

- 1. Implement, monitor and report on the Five Year Financial Plan against actual financial performance, to determine if rates should be adjusted to maintain a fair rate structure.
- 2. Develop and manage annual operating and capital budgets in alignment with the Strategic Plan. Maintain reserves at or above Board policy levels.
- 3. Provide monthly reporting and semi-annual forecasting of budget to actual financial data to the public and the Board of Directors.
 - Proactively explore and implement strategies to control costs and maximize efficiency such as: minimize debt; if debt must be issued – seek favorable debt instruments and terms to reduce debt service costs; and reduce/eliminate Unfunded Pension Liability.
- 4. Seek revenue diversity and stability.
- 5. Review operations to identify potential efficiencies or cost savings.

Performance Metrics

Key Performance Indicator	FY2019 Target
Implement, monitor and report on the Five Year Financial Plan against actual financial performance to determine if pre-approved rate increases could be lowered and to ensure continued relevance of Financial Plan.	Present prior year actual vs. Financial Plan analysis to the Board of Directors in October of each year.
Operating expenditures as a percent of operating expense budget	< or = 100%
Capital expenditures as a percent of capital budget	< or = to 100%
Operating and Capital revenues as a percent of budget	> or = to 100%
Debt service coverage target	> or = 2 time coverage (1.15 required)
Seek revenue diversity and stability	Review and adjust fee schedule to achieve full cost recovery, effective January 1 of each year

GOAL E: Provide a Capable High Quality Work Force and Ensure a Safe Work Environment

Create an environment that attracts, retains and engages a high performing diverse workforce in support of the District's mission and core values.

Strategic Objectives

- 1. Maintain a safe work environment, committed to regulatory and safety compliance, and supported by an aligned and high quality staff training program.
- Continue to invest in the District's most important asset its employees by improving and enhancing a flexible staff training and development program to meet the dynamic workforce needs and mission demands.
- 3. Attract and retain a skilled, diverse and engaged staff that is focused on the District's mission, vision, core values and culture.
- Continue to optimize the District's business systems to provide the best investment and cost benefit by appropriately integrating labor with technology to deliver on the District's set goals and objectives.
- 5. Ensure adequate staffing levels to implement strategic priorities.
- 6. Identify and impart appropriate performance measures and apply those towards promoting, recognizing and compensating high performance employees.

Performance Metrics

Key Performance Indicator	FY2019 Target
Complete a BOD/GM goals and performance review process	Annually
Percentage of Performance Evaluations and Reviews completed on time	100%
Percentage of personnel completing all their assigned safety training annually	100%
Number of Injury/Illness incidents per year resulting in time away from work	1 or less per 50 personnel
Percentage of personnel in job-related, but not required training or development programs	5% (or this target may be applied as a "Performance Measure Only")
Average Annual Training Hours per Employee	Greater than 10
Number of Open Positions longer than 6- months	Zero




Intentionally Left Blank

CORE VALUES

Accountability – Provide excellent service to our customers and partners by acting promptly and responsively to meet their needs

- Culture Make the District an enjoyable and desirable place to work and maintain a competitive and engaged work force
- Fiscal Responsibility Use ratepayer dollars wisely and efficiently and ensure rates are fair and reasonable
- Teamwork Work safely and collaboratively to accomplish the District's mission
- Innovation Always seek creative approaches that efficiently and cost-effectively meet changing conditions
- Integrity Act honestly and openly and treat others with respect and courtesy



9935 Auburn Folsom Road | Granite Bay, CA 95746 916-791-0115 www.sjwd.org

AGENDA ITEM IV-4

On Track Delayed Issues

ADMINISTRATION/WATER RESOURCES/IT

Task	Original Target Date	Updated Target Date	Completion Date	Comments
Coordinate and complete a groundwater substitution transfer from the San Juan Water District, the Fair Oaks Water District and the Citrus Heights Water District to a water agency(s) south of the Delta	9/30/2018		9/30/2018	
Water Fix – represent the American River region agencies in negotiating a settlement agreement between DWR and Reclamation, to prevent or mitigate impacts from WaterFix	9/30/2018		N/A	No longer applicable
WaterFix – oversee the management of the District's litigation on the WaterFix CEQA documents	6/30/2019		6/30/2019	
Water Quality Control Plan – lead the effort to secure approval of conserved water transfers as a central component of the region's proposed settlement agreement, and participate in the negotiations with the Administration on such an agreement	9/30/2018		N/A	No longer applicable
Organize and conduct deliberations concerning joint efforts to improve water supply reliability and potential reorganization with SSWD	6/30/2019			Moved to FY 2019-20 and task changed
Prepare annual water rights reports to SWRCB and submit estimated schedule of deliveries of PCWA and CVP supplies to Reclamation	Post-14 > 4/1/19 Pre-14 > 6/30/19 Reclamation > 3/31/19		Post-14 >3/19/19 Pre-14 >3/19/19 Rec > 2/13/19	
Provide Monthly summary reports to Reclamation showing usage of water rights, PCWA, and CVP supplies, as well as treatment of SSWD's PCWA deliveries	The 10 th of the following month		Monthly	
Complete Letter of Interest for WIFIA Low Interest financing for up to 49% of Hinkle & Kokila project cost	7/31/2018		7/31/2018	
Complete State SRF application for low interest financing for Hinkle & Kokila project	12/31/2018	begun: end tbd		Moved to FY 2019-20
Complete joint WaterSmart grant application through RWA for intertie projects	10/1/2018		4/1/2018	
Assist with the implementation of the Geographic Information System (GIS)	6/30/2019	12/30/2019		Moved to FY 2019-20
Complete a Supervisory Control and Data Acquisition (SCADA) Master Plan	4/1/2019	8/30/2019		Moved to FY 2019-20
Implement improvements to the Wonderware Software System	1/1/2019	6/30/2019	6/25/2019	
Guide candidates and potential candidates through the 2018 General Election process for three seats on the Board of Directors	8/15/2018		8/15/2018	
Hold an open house for retail and wholesale customers in October 2018	10/6/2018		10/6/2018	

CUSTOMER SERVICE

Task	Target Date	Updated Target Date	Completion Date	Comments
Cross train customer service staff to be proficient in all customer service related functions to build redundancy to accommodate vacations, illnesses and staff turnover	6/30/2019	6/30/2020		Moved to FY 2019-20
Work with Field Service staff to update manually read meters with radio or touch read meters to improve reading efficiency	6/30/2019		12/1/2018	
Work with Field Service staff to diagnose customer meter problems and repair promptly	6/30/2019	6/30/2020		This is a task that water efficiency assumed from Field.
Incorporate any recommendations from 2018 Customer Satisfaction Survey results into Customer Service processes to improve customer interaction	9/28/2018		9/28/2018	

On Track	
Delayed	
Issues	

DISTRIBUTION (Field Services)

Task	Target Date	Updated Target Date	Completion Date	Comments
Replace 20+ large commercial meters	Dec 2018	Feb 2019	2/1/2019	
Complete the backflow testing program for 2018 (100% Tested) and define and implement plan for 2019 testing operations.	Dec 2018		12/3/2018	
Achieve Air/Vacuum relief valve maintenance goal for 2018 and define and Implement plan for 2019 operations.	Dec 2018			Unable to complete due to workload and staffing availability
Evaluate the CMMS program to determine if it can be modified to meet District needs or needs replacement	Mar 2019	May 2019	7/11/19	
Complete the corrosion protection system evaluation and calibration	Jun 2019	July 2019	8-Jul-19	
Conduct evaluations of the Booster Pump Stations to identify improvements needed	Oct 2018	Dec 2018	12/14/2018	
Lower, then re-raise the infrastructure in Oak Avenue, between Hazel and Main, to accommodate the Sacramento County's road rehabilitation project	Sac County to determine		7/1/2019	
Replace the HVAC units at two pump stations	Dec 2018	Sept. 2019		Moved to FY 2019-20
Complete the Hydrant Maintenance program for 2018 and define and implement plan for 2019 testing operations.	Dec 2018			Unable to complete due to workload and staffing availability
Complete a meter replacement study in conjunction with the Citrus Heights Water District, with participation of other regional partners.	Sept 2019	Dec 2021		Moved to FY 2019-20
Complete an evaluation of the District's Comprehensive Safety Program	Dec 2018		Dec-18	
Install nine electrical service disconnects to allow for safer operations.	May 2019		2/1/2019	
Replace electric panels in the Administration Building for improved performance and safety	May 2019	Aug 2019	7/31/2019	

ENGINEERING SERVICES

Task	Target Date	Updated Target Date	Completion Date	Comments
Complete the design, permitting and construction of FY 2018-19 Wholesale and Retail Capital Improvement Projects.	6/30/2019		6/30/2019	Substantially Completed
Complete an ADA Transition plan and pre-design analysis to determine the costs for a new building and existing building improvements as identified in the Facility Needs Assessment work done in fiscal year 2017-18	1/31/2019	4/24/2019	6/25/2019	ADA plan complete. Facilities pre-design analysis in FY 19/20.
Implementation of a replacement Geographic Information System (GIS)	6/30/2019		5/31/2019	
Complete an update of the Ordinance sections related to service connections and development	12/31/2018	6/30/2019	5/7/2019	
Complete an update of the Retail Master Plan	6/30/2019	8/30/2019	TT FY 19/20	Carried over into FY 19/20 (GIS update required first)
Update the e-based System Map and Hydraulic Model	6/30/2019		6/30/2019	

On Track	
Delayed	
Issues	

FINANCE

Task	Target Date	Updated Target Date	Completion Date	Comments
Implement the Governmental Accounting Standards Board (GASB) Pronouncement's 74 and 75 pertaining to accounting for Other Post Employment Benefits (OPEB)	12/31/2018		10/1/2018	
Complete the outsourcing of payroll processing and implement the use of electronic timesheets	12/31/2018	6/30/2019	6/20/2019	Payroll kept in house - electronic timesheets implemented.
Complete an overhaul of the Employee Manual, updating District ordinances and policies as necessary	3/31/2019	6/30/2020		Moved to FY 2019-20
Complete Disaster Preparedness Planning and Documentation for Business Continuity	6/30/2019	6/30/2020		Moved to FY 2019-20
Identify and begin preliminary planning for debt issuance for Hinkle and Kokila cover and lining replacement projects	6/30/2019		3/31/2019	
Propose updates to District's Reserve Policy	12/31/2018		9/25/2018	
Propose updates to District's Record Retention Policy	9/30/2018	6/30/2020		Moved to FY 2019-20 under Admin
Complete a Capital Facility Fee Study and recommend fee changes as identified in the study	12/31/2018	2/28/2019	2/25/2019	
Complete a Master Fee Study and recommend fee changes as identified in the study	12/31/2018	8/30/2019		Work is substntially complete - need final revisions from consultant and Board approval.
Complete a Compensation Study and identify the desired market position. Adjust compensation if necessary	6/30/2019	8/30/2019		Taken to Board for approval of Compensation Schedules on 8/28/2019

WATER EFFICIENCY

Task	Target Date	Updated Target Date	Completion Date	Comments
Rehabilitate outdated sections of the demonstration WEL (Water Efficient Landscape) Garden (wholesale)	10/5/2018		10/5/2018	
Provide 4 educational customer workshops and an annual mulch give-a-way event (wholesale)	6/30/2019	8/17/2019	8/17/2019	
Implement rebate incentive programs and provide on-site assistance to 100 customers to support State mandated water use reductions requirements	6/30/2019		6/30/2019	
Conduct a student art calendar contest to be distributed to all wholesale agencies	6/30/2019		5/22/2019	

On Track	
Delayed	
Issues	

WATER TREATMENT

Task	Target Date	Updated Target Date	Completion Date	Comments
Install external and internal chlorine reading displays	Sept 2018		9/12/2018	
Complete a study of compliance solids residuals disposal	Jul 2018	Sept 2018	9/15/2018	
Evaluate a potential conversion from chlorine to hypochlorite	Nov 2018	Dec 2019	Jul 2018	
Evaluate the CMMS program to determine if it can be modified to meet District needs or needs replacement	Mar 2019	May 2019	Jun 2019	
Complete the corrosion protection system evaluation and calibration	Jun 2019	Sept 2019		Changes in contracted staff and incorrect job quotes resulted in project delay.
Replace the Lime Feed system electric panel	Mar 2019	Sept 2019		Delays caused by extended turnover times working with engineering vendor and additional redesign.
Replace/repair the Flocculation/Sedimentation Basin drive chain	Apr 2019	Ordered	Apr 2019	
Complete repairs, replacement and painting of perimeter security fencing	Nov 2018	Nov 2019		Redefining job scope to reduce costs. Rolled over to FY 19/20
Evaluate the safety program and identify improvements needed	Dec 2018		Dec 2018	
Install window in office at the Water Treatment Plant	Jun 2019	Aug 2019		One window installed, the other delayed due to contractor availabilty for masonary work
Complete clarifier wall/lining leakage repair	May 2019	Nov 2019		Moved to next year to due to engineering work load.
WTP site paving, slurry seal, and re-stripe	Jun 2019	June 2020		
10 year replacement of chlorine gas pressure piping	Apr 2019	Evaluate NDT		Investigating Non-Destructive Testing (NDT). Potential cost savings near \$50,000. Carried over in to this years budget for potential evaluation and cost savings.

AGENDA ITEM V-1

OPERATIONS PLAN FY 2019-20



SAN JUAN WATER DISTRICT Granite Bay, California



Updated 8/28/19

This Page Intentionally Left Blank

TABLE OF CONTENTS

OREWORD	3
DMINISTRATION/WATER RESOURCES/IT	4
CUSTOMER SERVICE	6
ISTRIBUTION (Field Services)	7
NGINEERING SERVICES	8
NANCE	9
ATER EFFICIENCY 1	0
ATER TREATMENT	1

i

This Page Intentionally Left Blank

FOREWORD

This document composes the Operations Plan for the San Juan Water District for Fiscal Year 2019-20. It defines the major actions that we plan to undertake during this coming fiscal year, to achieve the goals and strategic objectives laid out in the District's Strategic Plan. The Strategic Plan encompasses our mission, vision and values, and outlines the goals and objectives that we will pursue to meet our mission and achieve our vision. The Strategic Plan incorporates the principles of fiscal responsibility, customer service and operational excellence.

This Operations Plan is organized in sections that correspond to the District's different functional groups. The actions are not in priority order, but the Goals and Strategic Objectives in the Strategic Plan that are related to these actions are noted. A target date for accomplishing the action is also listed, and District staff will be reporting regularly on the status of completing each action.

ADMINISTRATION/WATER RESOURCES/IT

Task	Strategic Plan Goal	Strategic Plan Objective	Target Date	Completion Date
Water Quality Control Plan – Voluntary Agreement: participate in American River agency negotiations with the Administration to achieve adoption by the SWRCB of acceptable 15-year agreement	A	5	Ongoing	
Water Fix – engage as necessary to protect District interests as new project developed, permits sought	A	5	Ongoing	
Organize and conduct joint project with neighboring water agencies on collaboration and integration of projects and programs	A	3	2/28/20	
Manage completion of demand, treatment and conveyance capacity (DTCC) assessment study	A	5	12/31/19	
Initiate discussions with PCWA regarding potentially available treatment and conveyance capacity for their West County needs based on information developed in DTCC assessment study	A	5	6/30/20	
Initiate collaborative efforts and RFP development with WCAs for 2020 UWMP Update [due mid-2021]	A	5	6/30/20	
If conditions warrant and allow, complete actions necessary to implement a groundwater substitution and/or conserved water transfer	A	5	6/30/20	
Prepare annual water rights reports to SWRCB and submit estimated schedule of deliveries of PCWA and CVP supplies to Reclamation	A	All	Post-14 > 4/1/20 Pre-14 > 6/30/20 Reclamation > 3/31/20	

ADMINISTRATION/WATER RESOURCES/IT (con't)

Task	Strategic Plan Goal	Strategic Plan Objective	Target Date	Completion Date
Provide Monthly summary reports to Reclamation showing usage of water rights, PCWA, and CVP supplies, as well as treatment of SSWD's PCWA deliveries	A	All	10 th of the following month	Monthly
Complete State SRF application for low interest financing for Hinkle & Kokila project	A	7	Work in Progress	
Assist with the implementation of the Geographic Information System (GIS)	В	2	12/30/19	
Complete a Supervisory Control and Data Acquisition (SCADA) Master Plan	В	1, 2	10/30/19	
Implement improvements to the Wonderware Software System	В	2	9/30/19	
1 st Annual SJWD Employee Kids Day	E	3	8/9/19	
Propose updates to District's Record Retention Policy	С	1	6/30/20	
Re-apply for SDLF District Transparency Certificate of Excellence	С	1	9/30/19	

CUSTOMER SERVICE

Task	Strategic Plan Goal	Strategic Plan Objective	Target Date	Completion Date
Cross train customer service staff to be proficient in all customer service related functions to build redundancy to accommodate vacations, illnesses and staff turnover	С	3	6/30/19	
Work with Field Service staff to update manually read meters with radio or touch read meters to improve reading efficiency	С	3	6/30/19	12/1/18
Work with Field Service staff to diagnose customer meter problems and repair promptly	С	2,3	6/30/19	
Incorporate any recommendations from 2018 Customer Satisfaction Survey results into Customer Service processes to improve customer interaction	С	1, 5, 6	9/28/18	9/28/18
Modify Customer Service billing and notification practices to meet the new SB998 legislation requirements	С	1, 2, 5	2/1/20	

DISTRIBUTION (Field Services)

Task	Strategic Plan Goal	Strategic Plan Objective	Target Date	Completion Date
Replace failed large commercial meters	В	2	12/31/19	
Complete the backflow testing program for 2019 (100% Tested) and define and implement plan for 2020 testing operations	В	2	12/31/19	
Achieve Air/Vacuum relief valve maintenance goal for 2019	В	2	12/31/19	
Implement New CMMS for District Operations	В	2	6/30/20	
Complete electrical upgrade of Douglas Pump Station including a new mag meter	В	2	12/31/19	
Complete Valve Exercising Program. 580+ valves	В	2	12/31/19	
Complete the Hydrant Maintenance program for 2019. 300+ hydrants	В	2	12/31/19	
Complete a meter replacement study in conjunction with the Citrus Heights Water District, with participation of other regional partners	В	1, 6	12/31/2020	

ENGINEERING SERVICES

Task	Strategic Plan Goal	Strategic Plan Objective	Target Date	Completion Date
Complete the design and construction of the WTP Filters Basin Resurfacing, Nozzle, Media, and BW Hood Improvements Project	В	3	6/30/20	
Complete funding, planning, and design of the Hinkle Reservoir Lining and Cover Replacement Project (for Const. in 20/21)	В	4	6/30/20	
Integration of record documents with the recently implemented Geographic Information System (GIS)	В	2	6/30/20	
Complete an update of the Construction and Development Standard Details and the Construction Notes	В	3	6/30/20	
Complete an update of the Retail Master Plan	В	1	6/30/20	
Update and calibrate the RSA Hydraulic Model	В	1	6/30/20	
Complete installation of "Low Flow" pumps in the Lower ("Castellanos") and Upper Granite Bay Pump Stations	В	2	12/31/19	
Complete the Electrical Improvements at the Bacon Pump Station	В	3	5/31/20	
Install HVAC Units at the Bacon Pump Station	В	3	10/30/19	
Complete the SJWD/PCWA Kokila Intertie	В	3	6/30/20	

FINANCE


Task	Strategic Plan Goal	Strategic Plan Objective	Target Date	Completion Date
Complete Applications for State Revolving Loan Funds for Hinkle and Kokila Reservoir Projects	D	3 a.	12/31/19	
Complete a Master Fee Study and recommend fee changes as identified in the study	D	4	8/30/19	
Propose amendment to Compensation Policy to bring into alignment with target market position	D	3 a.	8/30/19	
Propose and implement new allocation methodology and rate schedule for Wholesale Water Rates	D	1	12/31/19	
Complete Disaster Preparedness Planning and Documentation for Business Continuity	В	8	6/30/20	
Propose amendment to Reserve Policy to change allocation of Property Tax Revenues	D	4	8/30/19	
Review Investment Policy and Propose Updates if needed	D	4	06/30/20	
Complete an overhaul of the Employee Manual, updating District ordinances and policies as necessary	E	3	6/30/19	

WATER EFFICIENCY

Task	Strategic Plan Goal	Strategic Plan Objective	Target Date	Completion Date
Rehabilitate outdated sections of the demonstration WEL (Water Efficient Landscape) Garden (wholesale)	С	2, 7	6/30/20	
Provide 4 educational customer workshops and an annual mulch give-a-way event (wholesale)	С	2, 7	6/30/20	
Implement rebate incentive programs and provide on-site assistance to 100 customers to support State mandated water use reductions requirements	С	1, 2, 5	6/30/20	
Conduct a student art calendar contest to be distributed to all wholesale agencies	С	2, 7	6/30/20	

WATER TREATMENT

Task	Strategic Plan Goal	Strategic Plan Objective	Target Date	Completion Date
Hinkle Reservoir 48' bypass pipe cleaning and repair	В	1	3/31/20	
Complete the corrosion protection system evaluation and calibration	В	2	9/30/19	
Replace the Lime Feed system electric panel	В	3	9/30/19	
Solids Handling Building VFD replacements	В	2	12/31/19	
Tag line replacement for NW & SW hoods	В	2	6/30/20	
WS meter vault float and level switches	В	2	6/30/20	
Install window in office at the Water Treatment Plant	В	2	8/31/19	
SC200 instrument replacement (6)	В	2	11/30/20	
Purchase lab top turbidimeter (new)	В	2	10/31/19	



9935 Auburn Folsom Road | Granite Bay, CA 95746 916-791-0115 www.sjwd.org

AGENDA ITEM V-2

REGION 4 **Board Ballot**

2020-2021 TERM

CLEAR FORM

ACWA

Please return completed ballot by September 30, 2019

E-mail: regionelections@acwa.com Mail: ACWA 910 K Street, Suite 100 Sacramento, CA 95814

General Voting Instructions:

You may either vote for the slate recommended by the Region 4 Nominating Committee or vote for individual region board members. Please mark the appropriate box to indicate your decision.

Complete your agency information. The authorized representative is determined by your agency in accordance with your agency's policies and procedures.

SAVE & SUBMIT

Nominating Committee's Recommended Slate

 $\supset\,$ I concur with the Region 4 Nominating Committee's recommended slate below.

CHAIR:

Mark Emmerson, Director, Carmichael Water District

VICE CHAIR:

• John Mensinger, Director, Modesto Irrigation District

BOARD MEMBERS:

- Bryan Busch, General Manager, Reclamation District No. 2068
- Thomas McGurk, Director, Stockton East Water District
- Kristin Sicke, Assistant General Manager, Yolo County Flood Control & Water Conservation District
- Pam Tobin, Director, San Juan Water District
- Dan York, General Manager, Sacramento Suburban Water District

OR

Individual Board Candidate Nominations

I do not concur with the Region 4 Nominating Committee's recommended slate. I will vote for individual candidates below as indicated.

CANDIDATES FOR CHAIR: (CHOOSE ONE)

- Mark Emmerson, Director, Carmichael Water District
- **John Mensinger**, Director, Modesto Irrigation District

CANDIDATES FOR VICE CHAIR: (CHOOSE ONE)

- **John Mensinger**, Director, Modesto Irrigation District
- Pam Tobin, Director, San Juan Water District

CANDIDATES FOR BOARD MEMBERS: (MAX OF 5 CHOICES)

- **Bryan Busch**, General Manager, Reclamation District No. 2068
- Mark Emmerson, Director, Carmichael Water District
- **Thomas McGurk**, Director, Stockton East Water District
- John Mensinger, Director, Modesto Irrigation District
- Kristin Sicke, Assistant General Manager, Yolo County Flood Control & Water Conservation District
- **Pam Tobin**, Director, San Juan Water District
- **Dan York**, General Manager, Sacramento Suburban Water District

Y

AGENCY NAME

AUTHORIZED REPRESENTATIVE

STAFF REPORT

To: Board of Directors

From: Paul Helliker, General Manager

Date: July 24, 2019

Subject: General Manager's Monthly Report (June)

RECOMMENDED ACTION

For information only, no action requested.

TREATMENT PLANT OPERATIONS

Water Production for June

ltem	2019	2018	Difference
Monthly Production AF	5,975.62	6,681.52	-10.6%
Daily Average MG	62.81	70.23	-10.6%
Annual Production AF	18,663.45	17,948.34	4.0%

Water Turbidity

Item	June 2019	May 2019	Difference
Raw Water Turbidity NTU	1.68	1.90	-12%
Treated Water Turbidity NTU	0.024	0.022	9%
Monthly Turbidity Percentage Reduction	98.57%	98.86%	

Folsom Lake Reservoir Storage Level AF*

ltem	2019	2018	Difference
Lake Volume AF	939,726	953,056	-1%

AF – Acre Feet

MG – Million Gallons

NTU – Nephelometric Turbidity Unit

* Total Reservoir Capacity: 977,000 AF

Other Items of Interest:

- Jackie Foley certified and promoted to Water Treatment Plant Operator III
- Completed Hinkle Reservoir and 48" bypass pipeline inspections
- Completed North Backwash Hood track bearing repair
- Completed semi-annual thickener inspections
- Performed North Influent Meter verification

SYSTEM OPERATIONS

Distribution Operations:

Item	June 2019	May 2019	Difference
Leaks and Repairs	7	7	0
Mains Flushed	113	75	+38
Valves Exercised	76	56	+20
Back Flows Tested	32	11	+21
Customer Service Calls	56	61	-5

Distribution System Water Quality:

Water Quality Samples Taken	# Failed Samples	Supporting Information
40 Lab	0	
18 In-House	0	

Other Items of Interest:

• None

CUSTOMER SERVICE ACTIVITIES

Billing Information for Month of June

Total Number of	Total Number of	Total Number of Shut-	Total Number of
Bills Issued	Reminders Mailed	off Notices Delivered	Disconnections
5172	819	206	24

Water Efficiency Activities

Water Waste	Number of Customers	Number of	Number of Meters
Complaints	Contacted for High Usage	Rebates	Tested/Repaired
Received	(potential leaks)	Processed	(non-reads)
10	458	7	31

Other Activities

• 20 people attended an Organic Gardening workshop with Marlene Simon, the plant lady on Saturday, June 15th.

Project Title	Description	Status	Issues / Notes
Ali Minor Subdivision	3-Lot Subdivision (7911 Hazel Ave)	Approved for Construction	Under Construction
Barton Ranch	10-Lot Subdivision (8190 Barton Rd)	In Construction	Nearing completion. Water done, except for Punchlist items,
Chula Acres	4-Lot Minor Subdivision (8149 Excelsior Ave)	Approved for Construction	Planning for summer 2019 const.
Colinas Estates	10-Lot Subdivision (8137 Joe Rodgers)	In Construction	Nearing Completion. Water is done.
Eureka at GB (former Micherra Place Proj.)	28 Condominium Units (SW Cor. Eureka & AFR)	Approved for Construction	Planning for 2019 const. start.
GB Memory Care	Commercial Business (6400 Douglas Blvd)	In Design Review	Planning for 2019 const. start
Greyhawk III	44 high-density & 28 SFR lots (NE Cor. Eureka & SCB)	In Design Review	Planning for 2019 const. start
Wellquest Senior Living (prior Ovation)	Commercial Business (114-Unit 2-story Assisted Living Facility; 9747 Sierra College Blvd.)	Approved for Construction	Under construction.
Placer County Retirement Residence	Commercial Business (145-Unit Multi-story Assisted Living Facility; 3865 Old Auburn Rd)	In Design Review	Planning for 2019 const. start
Pond View	Commercial Business (5620 5630 5640 Douglas Blvd)	Approved for Construction	Planning to begin const in 2019
SPFD Station 15	Fire Station Bldg Improvements, with water service upgrades	In Construction	Nearing completion. Water done.
Quarry Ridge Prof. Office Park	Comm Business (4 parcels to develop 4 gen/med office Bldgs; NE Corner of Douglas and Berg)	In Design Review	Planning to begin const in summer 2019
Rancho Del Oro	89 Lot Subdivision (Olive Ranch & Cavitt Stallman)	Will need re- approval for Construction	On hold pending County and Envr Approvals
Self Parcel Split (3600 & 3630 Allison Ave)	4 Lot Minor Subdivision (on a new street "Laura Lane", off Allison Dr.)	In Construction	Under Construction
The Park at Granite Bay	56 lot Subdivision (SCB south of Annabelle)	Approved for Construction	Mass grading done. Re-start in 2019.
The Residences at GB	4-Lot Minor Subdivision (NW Cor. Barton & E RsvI Pkwy)	In Design Review	
Ventura of GB	33-Lot Subdivision (6832 Eureka Rd)	In Design Review	
Whitehawk I	24-Lot Subdivision (Douglas, west of Barton)	In Design Review	Planning Dept review underway
Whitehawk II	56-Lot Subdivision (Douglas, west of Barton)	In Design Review	Planning Dept review underway. Likely to build before Whitehawk I.

ENGINEERING - NEW URBAN DEVELOPMENTS (SJWD Retail Service Area)

ENGINEERING - CAPITAL PROJECTS

Status Update for Current Retail Projects

Project Title	Description	Status	Issues / Notes
Douglas Blvd Main Replacement	Replacement of ±4,125-LF of old steel main with new 16-in and 12-in pipeline between Auburn Folsom Rd and Hidden Lakes Dr.	Construction Complete	In closeout
Dambacher Drive Services Replacement	Replacement of ±19 aged, corroded steel service taps with new bronze saddle taps to reduce potential for failures and leaks	Construction Complete	In closeout
Lou Place Main Replacement	Replacement of approximately 460-LF of aged main and 4 services on Lou Place between Troy Way and Crown Point Vista	Construction Complete	In closeout
Edward Ct Main Replacement	Replacement of approximately 300-LF of aged main and 3 services on between Lou Place and the south end of Edward Court	Construction Complete	In closeout
Spahn Ranch Rd. Main Extension	Install new pipeline; provides looped distribution network	In Design Phase	Working with property owner for easement
Cavitt Stallman 12" (Oak Pines to Sierra Ponds)	Install new pipeline on Cavitt Stallman between Oak Pines Lane and Sierra Ponds Lane	In Design	Will delay construction to FY 20/21
Cavitt Stallman 12" (Mystery Cr to Oak Pines)	Install new pipeline on Cavitt Stallman between Mystery Creek Ln and Oak Pines Ln.	In Design	Construction in FY 19/20
Woodminister Services Replacements	Replace 18 aged services	In Design	Construction in FY 19/20
Redbud/Lupin/Meadowlark Services Replmts	Replace 43 aged services	Construction Complete	In closeout
Sandstone & Auberry to Hill Rd 8" Ext & Serv	Replace pipeline and services	Construction Complete	In closeout
Kokila (SJWD/PCWA) 12- Inch Intertie Pipeline	Interconnection with PCWA	In Design	Working with RWA on Grant Funding

STAFF REPORT

General Manager's Monthly Report Paul Helliker

Droiget Title	Description	Ctatura	January / Natar
Project Title	Description	Status	Issues / Notes
Mooney Tank Building New Roof	Replace the existing aged roof before failure	Design consultant is selected.	Reviewing options to reduce cost. Const in FY 20/21
Canyon Falls Village PRS Replacement	Rehabilitation of an existing Pressure Reducing Station (PRV) located near the intersection of Canyon Falls Drive and Santa Juanita Ave.	In Construction	
Douglas PRS ("Grosvenor PRS")	Rehabilitation of an existing Pressure Reducing Station (PRV) located on Douglas near Grosvenor	In Construction	
Eastridge Dr CV Station	Design and construct CV station between Sierra and Gravity Zones. Needed to supply 3,125-gpm fire flow for the Wellquest project on SCB	In Design	Bundling to bid with other two planned PRS's
Vactor Solids Handling Station	Design and construct a storage and drying station for managing the vactor truck solids.	Design completed.	Const in FY 20/21
UGB & LGB Low Flow Pumps and LGB/CP MOV	Installation of two new low flow pumps, one each at the Lower and Upper Granite Bay pump stations	In Design. Pumps are being pre- purchased	Installation and commissioning in FY 19/20

Status Update for Current Wholesale Projects

Project Title	Description	Status (% Complete)	Issues/ Notes
WTP Thickeners Lining	Clean, repair and line the interior walls and floor of the three thickeners to eliminate leakage and protect the concrete and reinforcing from damage	In Design. Bidding in FY 19/20.	
FO-40 T-Main Relining	Relining of the existing ±11,000 foot long steel pipeline	Construction completed	Completing punchlist items.
Hinkle Liner & Cover Repl'mt	Replace both the hypalon cover and liner	In pre-design phase. Planning to operate WTP without Hinkle.	Applying for SRF funding
Lime System Improvements	Improvements for the WTP's lime system control and feeder system	In Design	
WTP On-Site Residuals Management Improvement Project	Management of the WTP residuals disposal area and improvements needed to meet regulatory requirements.	In Design Phase.	Const in FY 19/20

SAFETY & REGULATORY TRAINING – JUNE 2019

Training Course	Staff
Active Threat Awareness	Customer Service Department
Workplace Violence Prevention	All Customer Service Department
Temporary Traffic Control - CAMUTCD	FS and WTP Maintenance
Temporary Traffic - Control Flagging	FS and WTP Maintenance
Heat Illness Prevention Program - Update	Managers and Supervisors (Leads & Chiefs)
Forklift Recertification (Part 1)	FS and WTP

FINANCE/BUDGET

See attached

Wholesale Operating Income Statement



San Juan Water District, CA

For Fiscal: 2018-2019 Period Ending: 06/30/2019

Account	Original Total Budget	Current Total Budget	MTD Activity	YTD Activity	Budget Remaining
Fund: 010 - WHOLESALE					
Revenue					
41000 - Water Sales	12,666,300.00	12,666,300.00	1,361,822.90	12,826,998.56	-160,698.56
43000 - Rebate	1,500.00	1,500.00	482.93	1,677.42	-177.42
45000 - Other Operating Revenue	0.00	0.00	0.00	67,444.54	-67,444.54
49000 - Other Non-Operating Revenue	151,900.00	151,900.00	22,114.97	245,591.31	-93,691.31
Revenue Total:	12,819,700.00	12,819,700.00	1,384,420.80	13,141,711.83	-322,011.83
Expense					
51000 - Salaries and Benefits	3,514,900.00	3,514,900.00	347,757.45	3,329,599.31	185,300.69
52000 - Debt Service Expense	955,000.00	955,000.00	0.00	562,903.91	392,096.09
53000 - Source of Supply	2,006,800.00	2,006,800.00	11,915.96	1,467,720.73	539,079.27
54000 - Professional Services	887,400.00	887,400.00	36,084.91	533,692.03	353,707.97
55000 - Maintenance	450,900.00	450,900.00	42,570.29	359,163.67	91,736.33
56000 - Utilities	90,500.00	90,500.00	5,717.99	129,513.18	-39,013.18
57000 - Materials and Supplies	478,300.00	478,300.00	60,757.96	514,457.68	-36,157.68
58000 - Public Outreach	88,500.00	88,500.00	250.00	50,695.53	37,804.47
59000 - Other Operating Expenses	470,300.00	470,300.00	17,826.66	340,077.13	130,222.87
69000 - Other Non-Operating Expenses	2,700.00	2,700.00	0.00	1,473.50	1,226.50
69900 - Transfers Out	2,776,900.00	2,776,900.00	0.00	0.00	2,776,900.00
Expense Total:	11,722,200.00	11,722,200.00	522,881.22	7,289,296.67	4,432,903.33
Fund: 010 - WHOLESALE Surplus (Deficit):	1,097,500.00	1,097,500.00	861,539.58	5,852,415.16	-4,754,915.16
Total Surplus (Deficit):	1,097,500.00	1,097,500.00	861,539.58	5,852,415.16	

Fund Summary

Fund	Original Total Budget	Current Total Budget	MTD Activity	YTD Activity	Budget Remaining
010 - WHOLESALE	1,097,500.00	1,097,500.00	861,539.58	5,852,415.16	-4,754,915.16
Total Surplus (Deficit):	1,097,500.00	1,097,500.00	861,539.58	5,852,415.16	

San Juan Water District, CA

SAN JUAN WATER INCE

1 8 5 4

Wholesale Capital Income Statement

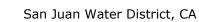
Group Summary

For Fiscal: 2018-2019 Period Ending: 06/30/2019

A	Original	Current	BATTO A stilling		Budget
Account	Total Budget	Total Budget	MTD Activity	YTD Activity	Remaining
Fund: 011 - Wholesale Capital Outlay					
Revenue					
42000 - Taxes & Assessments	1,094,700.00	1,094,700.00	987.23	1,072,347.91	22,352.09
44000 - Connection Fees	75,000.00	75,000.00	5,602.41	124,971.00	-49,971.00
44500 - Capital Contributions - Revenue	2,285,400.00	2,285,400.00	0.00	2,601,290.06	-315,890.06
49000 - Other Non-Operating Revenue	65,000.00	65,000.00	0.00	230,898.46	-165,898.46
49990 - Transfer In	2,776,900.00	2,776,900.00	0.00	0.00	2,776,900.00
Revenue Total:	6,297,000.00	6,297,000.00	6,589.64	4,029,507.43	2,267,492.57
Expense					
55000 - Maintenance	3,101,000.00	3,101,000.00	923.81	2,907,892.47	193,107.53
61000 - Capital Outlay	1,755,700.00	1,755,700.00	5,011.59	205,407.02	1,550,292.98
63000 - Contributions to Others	0.00	0.00	0.00	-38,318.00	38,318.00
Expense Total:	4,856,700.00	4,856,700.00	5,935.40	3,074,981.49	1,781,718.51
Fund: 011 - Wholesale Capital Outlay Surplus (Deficit):	1,440,300.00	1,440,300.00	654.24	954,525.94	485,774.06
Total Surplus (Deficit):	1,440,300.00	1,440,300.00	654.24	954,525.94	

Fund Summary

Fund	Original Total Budget	Current Total Budget	MTD Activity	YTD Activity	Budget Remaining
011 - Wholesale Capital Outlay	1,440,300.00	1,440,300.00	654.24	954,525.94	485,774.06
Total Surplus (Deficit):	1,440,300.00	1,440,300.00	654.24	954,525.94	



SAN JUAN WATER INCE

1 8 5 4

Retail Operating Income Statement

Group Summary

For Fiscal: 2018-2019 Period Ending: 06/30/2019

Account	Original Total Budget	Current Total Budget	MTD Activity	YTD Activity	Budget Remaining
Fund: 050 - RETAIL					
Revenue					
41000 - Water Sales	11,479,700.00	11,479,700.00	782,491.95	9,027,574.71	2,452,125.29
45000 - Other Operating Revenue	379,600.00	379,600.00	36,215.02	317,692.21	61,907.79
49000 - Other Non-Operating Revenue	116,200.00	116,200.00	0.00	130,662.85	-14,462.85
Revenue T	otal: 11,975,500.00	11,975,500.00	818,706.97	9,475,929.77	2,499,570.23
Expense					
51000 - Salaries and Benefits	4,720,300.00	4,720,300.00	455,921.45	4,567,977.98	152,322.02
52000 - Debt Service Expense	531,000.00	531,000.00	0.00	313,036.79	217,963.21
53000 - Source of Supply	3,095,300.00	3,095,300.00	234,521.37	3,027,505.28	67,794.72
54000 - Professional Services	1,213,400.00	1,213,400.00	32,928.57	688,293.64	525,106.36
55000 - Maintenance	345,800.00	345,800.00	8,326.08	247,484.56	98,315.44
56000 - Utilities	246,200.00	246,200.00	3,267.83	260,240.63	-14,040.63
57000 - Materials and Supplies	292,800.00	292,800.00	47,273.06	382,271.85	-89,471.85
58000 - Public Outreach	65,000.00	65,000.00	7,900.80	79,964.59	-14,964.59
59000 - Other Operating Expenses	577,600.00	577,600.00	24,970.88	412,815.90	164,784.10
69000 - Other Non-Operating Expenses	2,200.00	2,200.00	0.00	1,473.50	726.50
69900 - Transfers Out	275,300.00	275,300.00	0.00	0.00	275,300.00
Expense T	otal: 11,364,900.00	11,364,900.00	815,110.04	9,981,064.72	1,383,835.28
Fund: 050 - RETAIL Surplus (Def	icit): 610,600.00	610,600.00	3,596.93	-505,134.95	1,115,734.95
Total Surplus (Defic	it): 610,600.00	610,600.00	3,596.93	-505,134.95	

Fund Summary

Fund	Original Total Budget	Current Total Budget	MTD Activity	YTD Activity	Budget Remaining
050 - RETAIL	610,600.00	610,600.00	3,596.93	-505,134.95	1,115,734.95
Total Surplus (Deficit):	610,600.00	610,600.00	3,596.93	-505,134.95	

San Juan Water District, CA

SAN JUAN WATER INCE

1 8 5 4

Retail Capital Income Statement

Group Summary

For Fiscal: 2018-2019 Period Ending: 06/30/2019

Account	Original Total Budget	Current Total Budget	MTD Activity	YTD Activity	Budget Remaining
Fund: 055 - Retail Capital Outlay					
Revenue					
42000 - Taxes & Assessments	1,094,700.00	1,094,700.00	987.23	1,072,347.91	22,352.09
44000 - Connection Fees	100,000.00	100,000.00	6,307.39	82,548.61	17,451.39
49000 - Other Non-Operating Revenue	65,000.00	65,000.00	0.00	135,926.38	-70,926.38
49990 - Transfer In	275,300.00	275,300.00	0.00	0.00	275,300.00
Revenue Total:	1,535,000.00	1,535,000.00	7,294.62	1,290,822.90	244,177.10
Expense					
54000 - Professional Services	358,000.00	358,000.00	0.00	0.00	358,000.00
55000 - Maintenance	150,800.00	150,800.00	0.00	106,306.91	44,493.09
61000 - Capital Outlay	5,505,300.00	5,505,300.00	259,420.22	3,447,176.18	2,058,123.82
Expense Total:	6,014,100.00	6,014,100.00	259,420.22	3,553,483.09	2,460,616.91
Fund: 055 - Retail Capital Outlay Surplus (Deficit):	-4,479,100.00	-4,479,100.00	-252,125.60	-2,262,660.19	-2,216,439.81
Total Surplus (Deficit):	-4,479,100.00	-4,479,100.00	-252,125.60	-2,262,660.19	

Fund Summary

Fund	Original Total Budget	Current Total Budget	MTD Activity	YTD Activity	Budget Remaining
055 - Retail Capital Outlay	-4,479,100.00	-4,479,100.00	-252,125.60	-2,262,660.19	-2,216,439.81
Total Surplus (Deficit):	-4,479,100.00	-4,479,100.00	-252,125.60	-2,262,660.19	

Revenue Over/

Summary

Project Summary

121965 Oak Avenue - American River Canyon 1 0.00 5,261.50 5,261.50 141043 2014 Drought Response - SSWD Anteli 0.00 -33,883.00 33,883.00 171102 FO 40 Transmission Pipeline Re-Lining 0.00 2,754,277.67 -2,754,277.67 175105 6690-7767 Douglas Boulevard & Assoc 0.00 1,540,470.51 -1,540,470.51 175102 5700-5708 & 5640-5682 Main Avenue 0.00 17,206.88 -17,206.88 175102 5700-5708 & 5640-5682 Main Avenue 0.00 140,979.44 -140,979.44 175117 Bacon Pressure Zone - Cavitt Stallman 0.00 6,292.00 -6,292.00 175119 Bacon Pressure Zone - Cavitt Stallman 0.00 25,855.24 -25,582.44 181110 Alum Feed Pumps Replacement 0.00 384.09 -394.09 181120 Lime Grit Containment - Curbing and (0.00 18.71 -18.71 181130 Hinkle Reservoir Monitoring Wells Lev 0.00 30,479.63 -30,479.63 181151 Lou Place-Tray Wy to Crown Point Vist 0.00 14.924.41.6					Kevenue Over/
141043 2014 Drought Response - SSWD Anteli 0.00 -33,883.00 33,883.00 171102 FO 40 Transmission Pipeline Re-Lining 0.00 2,754,277.67 -2,754,277.67 175105 6690-7767 Douglas Boulevard & Assoc 0.00 1,540,470.51 -1,540,470.51 175102 5700-5708 & 5640-5622 Main Avenue 0.00 17,702.75 -1,7972.75 175113 7225-7355 Dambacher Drive 0.00 140,979.44 -140,979.44 175112 Bacon Pressure Zone - Caivt Stallman 0.00 5,138.72 -5,138.72 175113 7225-7355 Dambacher Drive 0.00 169,979.44 -140,979.44 175112 Bacon Pressure Zone - Caivt Stallman 0.00 5,138.72 -5,138.72 181100 Lime System Control & Feeder System 0.00 18,71 -18.71 181120 Lime System Control & Feeder System 0.00 18,71 -18.71 181120 Lime Cric Contamment - Curbing and (0.00 18,71 -18.71 181120 Lime Fray Wyto Crown Point Vist 0.00 34,94.93.76 -24,913.76	Project Number	Project Name	Total Revenue	Total Expense	(Under) Expenses
171107 FO 40 Transmission Pipeline Re-Lining 0.00 2,754,277.67 -2,754,277.67 171109 GIS Assessment and Implementation 0.00 1574,489.94 -157,489.94 175105 G690,7767 Douglas Boulevard & Assoc 0.00 1,540,470.51 -1,540,470.51 175107 5700-5708 & 5640-5682 Main Avenue 0.00 17,206.88 -17,206.88 175107 5700-5735 Dambacher Drive 0.00 140,979.44 -140,979.44 1751117 Bacon Pressure Zone - Olive Ranch PR! 0.00 6,292.00 -6,292.00 175119 Bacon Pressure Zone - Cavitt Stallman 0.00 25,585.24 -25,585.24 181110 Alum Feed Pumps Replacement 0.00 384.09 -394.09 181120 Lime Grit Containment - Curbing and (0.00 30,479.63 -30,479.63 181151 Lou Place-Tray Wy to Crown Point Vist 0.00 34,245.66 -38,245.96 185145 Lou Place-Tray Wy to Crown Point Vist 0.00 38,245.96 -38,245.96 185145 Lou Place-Tray Wy to Crown Point Vist 0.00 25,794.00	<u>121965</u>	Oak Avenue - American River Canyon	0.00	5,261.50	-5,261.50
171109 GIS Assessment and Implementation 0.00 157,489.94 -157,489.94 175105 6690-7767 Douglas Boulevard & Assoc 0.00 1,740,470.51 -1,540,470.51 175102 5700-5708 & 5640-5682 Main Avenue 0.00 17,972.75 -17,206.88 175103 9151-9219 Oak Avenue Main Replacer 0.00 140,979.44 -140,979.44 175117 Bacon Pressure Zone - Cavitt Stallman 0.00 5,138.72 -5,138.72 175119 Bacon Pressure Zone - Cavitt Stallman 0.00 25,585.24 -25,585.24 181110 Alum Feed Pumps Replacement 0.00 394.09 -394.09 181120 Lime System Control & Feeder System 0.00 24,913.76 -24,913.76 181130 Hinkle Reservoir Monitoring Wells Lev 0.00 30,479.63 -30,479.63 185115 Low Preac-Trav Wt to Crown Point Vist 0.00 38,245.96 -38,245.96 185115 Lower GB Pump Stn Low Flov 0.00 38,245.96 -38,245.96 185115 Lower GB Pump Stn Low Flov 0.00 19,927.90 -922.90	<u>141043</u>	2014 Drought Response - SSWD Antel	0.00	-33,883.00	33,883.00
175105 6690-7767 Douglas Boulevard & Assoc 0.00 1,540,470.51 -1,540,470.51 175102 5700-5708 & 5640-5682 Main Avenue 0.00 17,7205.88 -17,206.88 175103 9215 Oak Avenue Main Replacer 0.00 140,979.44 -140,979.44 175113 7225-7355 Dambacher Drive 0.00 140,979.44 -140,979.44 175119 Bacon Pressure Zone - Cavitt Stallman 0.00 5,138.72 -5,138.72 181100 Lime System Control & Feeder System 0.00 18.71 -18.71 181120 Lime Grit Containment - Curbing and C 0.00 18.71 -18.71 181130 Hinkle Reservoir Monitoring Wells Lev 0.00 24,913.76 -24,913.76 185115 Lou Place-Tray Wy to Crown Point Vist 0.00 30,479.63 -30,479.63 185115 Lou Place-Tray Wy to Crown Point Vist 0.00 38,245.96 -38,245.96 185150 Bacon Pump Station HVAC Improveme 0.00 25,794.00 -25,794.00 185165 Field Services/Engineering Building (Sf 0.00 22,040.26 -22,040	<u>171107</u>	FO 40 Transmission Pipeline Re-Lining	0.00	2,754,277.67	-2,754,277.67
175107 5700-5708 & 5640-5682 Main Avenue 0.00 17,206.88 -17,206.88 175109 9151-9219 Oak Avenue Main Replacer 0.00 17,972.75 -17,972.75 1751113 7225-7355 Dambacher Drive 0.00 6,029.00 -6,292.00 1751117 Bacon Pressure Zone - Colive Ranch PR: 0.00 6,292.00 -6,292.00 1751119 Bacon Pressure Zone - Cavitt Stallman 0.00 25,585.24 -25,585.24 181110 Alum Feed Pumps Replacement 0.00 384.09 -394.09 181120 Lime Grit Containment - Curbing and C 0.00 18.71 -18.71 181130 Hinkle Reservoir Monitoring Wells Lev 0.00 24,913.76 -24,913.76 185115 Lou Place-Tray Wy to Crown Point Vist 0.00 30,479.63 -30,479.63 185115 Lou Place-Tray Wy to Crown Point Vist 0.00 38,245.96 -38,245.96 185116 Canyon Falls Village Pressure Reducing 0.00 10,908.70 -10,908.70 185115 Bacon Pump Station HVAC Improveme 0.00 18,192.91 -25,794.00	<u>171109</u>	GIS Assessment and Implementation	0.00	157,489.94	-157,489.94
125109 9151-9219 Oak Avenue Main Replacer 0.00 17,972.75 -17,972.75 1751113 7225-7355 Dambacher Drive 0.00 140,979.44 -140,979.44 1751117 Bacon Pressure Zone - Olive Ranch PR: 0.00 6,292.00 -6,292.00 175119 Bacon Pressure Zone - Cavitt Stallman 0.00 5,138.72 -5,138.72 181105 Lime System Control & Feeder System 0.00 384.09 -394.09 181120 Lime Grit Containment - Curbing and (0.00 18.71 -18.71 181130 Maidson #2 Mag Meter Replacement 0.00 30,479.63 -30,479.63 1851135 Lou Place-Tray Wy to Crown Point Vist 0.00 431,244.16 -431,244.16 185135 Upper & Lower GP Nump Stn Low Flov 0.00 38,245.96 -38,245.96 185140 Canyon Falls Village Pressure Reducing 0.00 10,908.70 -10,908.70 185155 Bacon Pump Stn Low Flov 0.00 84,185.20 -84,185.20 185165 Field Services/Engineering Building (S' 0.00 84,185.20 -84,185.20	<u>175105</u>	6690-7767 Douglas Boulevard & Assoc	0.00	1,540,470.51	-1,540,470.51
175113 7225-7355 Dambacher Drive 0.00 140,979.44 -140,979.44 175117 Bacon Pressure Zone - Cavitt Stallman 0.00 6,292.00 -6,292.00 175119 Bacon Pressure Zone - Cavitt Stallman 0.00 25,585.24 -25,585.24 181105 Lime System Control & Feeder System 0.00 25,585.24 -25,585.24 181110 Alum Feed Pumps Replacement 0.00 24,913.76 -24,913.76 181130 Hinkle Reservoir Monitoring Wells Lev 0.00 30,479.63 -30,479.63 185115 Lou Place-Tray Wy to Crown Point Vist 0.00 30,479.63 -30,479.63 185115 Lou Place-Tray Wy to Crown Point Vist 0.00 38,245.96 -38,245.96 185116 Canyon Falls Village Pressure Reducing 0.00 10,908.70 -10,908.70 185160 Containment Area for Vacuum & Mate 0.00 28,794.00 -22,794.00 185165 Field Services/Engineering Building (St 0.00 84,185.20 -84,185.20 185165 Field Services/Engineering Building (St 0.00 12,294.1 -1,229.41 191225 SCADA Improvements 0.0	<u>175107</u>	5700-5708 & 5640-5682 Main Avenue	0.00	17,206.88	-17,206.88
175117 Bacon Pressure Zone - Olive Ranch PR: 0.00 6,292.00 -6,292.00 175119 Bacon Pressure Zone - Cavitt Stallman 0.00 5,138.72 -5,138.72 181105 Lime System Control & Feeder System 0.00 25,585.24 -22,585.24 181110 Alum Feed Pumps Replacement 0.00 394.09 -394.09 181120 Lime Grit Containment - Curbing and C 0.00 18.71 -18.71 181130 Hinkle Reservoir Monitoring Wells Lev 0.00 30,479.63 -30,479.63 185115 Lou Place-Tray Wy to Crown Point Vist 0.00 431,244.16 -431,244.16 185135 Upper & Lower GB Pump Stn Low Flov 0.00 38,245.96 -38,245.96 185140 Canyon Falls Village Pressure Reducing 0.00 10,908.70 -10,908.70 185155 Bacon Pump Station HVAC Improveme 0.00 25,794.00 -25,794.00 185165 Field Services/Engineering Building (Sf 0.00 18.199 -181.99 191225 SCADA Improvements 0.00 10,674.00 10,674.00	<u>175109</u>	9151-9219 Oak Avenue Main Replacer	0.00	17,972.75	-17,972.75
175119 Bacon Pressure Zone - Cavitt Stallman 0.00 5,138.72 -5,138.72 181105 Lime System Control & Feeder System 0.00 25,585.24 -25,585.24 181110 Alum Feed Pumps Replacement 0.00 394.09 -394.09 181120 Lime Grit Containment - Curbing and C 0.00 18.71 -18.71 181130 Hinkle Reservoir Monitoring Wells Lev 0.00 24,913.76 -24,913.76 185115 Lou Place-Tray Wy to Crown Point Vist 0.00 431,244.16 -431,244.16 185135 Upper & Lower GB Pump Stn Low Flov 0.00 10,908.70 -10,908.70 185140 Canyon Falls Village Pressure Reducing 0.00 10,908.70 -25,794.00 185155 Bacon Pump Station HVAC Improveme 0.00 181.99 -181.99 185165 Field Services/Engineering Building (Sr 0.00 181.99 -181.99 191225 SCADA Improvements 0.00 10,674.00 -10,674.00 191226 On -Site Residuals Management Impro 0.00 23,188.93 -23,188.93 <tr< td=""><td><u>175113</u></td><td>7225-7355 Dambacher Drive</td><td>0.00</td><td>140,979.44</td><td>-140,979.44</td></tr<>	<u>175113</u>	7225-7355 Dambacher Drive	0.00	140,979.44	-140,979.44
181105 Lime System Control & Feeder System 0.00 25,585.24 -25,585.24 181110 Alum Feed Pumps Replacement 0.00 394.09 -394.09 181120 Lime Grit Containment - Curbing and C 0.00 18.71 -18.71 181130 Hinkle Reservoir Monitoring Wells Lev 0.00 24,913.76 -24,913.76 181150 Madison #2 Mag Meter Replacement 0.00 30,479.63 -30,479.63 185115 Lou Place-Tray Wy to Crown Point Vist 0.00 431,244.16 -431,244.16 185135 Upper & Lower GB Pump Stn Low Flov 0.00 30,479.63 -30,479.63 185155 Bacon Pump Station HVAC Improveme 0.00 10,908.70 -10,908.70 185156 Field Services/Engineering Building (St 0.00 84,185.20 -84,185.20 185155 Bacon Pump Station HVAC Improveme 0.00 1,229.41 -1,229.41 191225 SCADA Improvements 0.00 1,229.41 -1,229.41 191235 Solar Site Access Culvert Replacement 0.00 20,350.00 -20,350.00 <	<u>175117</u>	Bacon Pressure Zone - Olive Ranch PR!	0.00	6,292.00	-6,292.00
181110 Alum Feed Pumps Replacement 0.00 394.09 -394.09 181120 Lime Grit Containment - Curbing and C 0.00 18.71 -18.71 181130 Hinkle Reservoir Monitoring Wells Lev 0.00 24,913.76 -24,913.76 181150 Madison #2 Mag Meter Replacement 0.00 30,479.63 -30,479.63 185115 Lou Place-Tray Wy to Crown Point Vist 0.00 431,244.16 -431,244.16 185135 Upper & Lower GB Pump Stn Low Flov 0.00 38,245.96 -38,245.96 185140 Canyon Falls Village Pressure Reducing 0.00 10,908.70 -10,908.70 185155 Bacon Pump Station HVAC Improveme 0.00 25,794.00 -25,794.00 185165 Field Services/Engineering Building (Sf 0.00 181.99 -181.99 191225 SCADA Improvements 0.00 1,674.00 -10,674.00 191225 Solar Site Access Culvert Replacement 0.00 20,300.0 -20,300.0 191225 Clarifier Wall Lining & Leakage Repairs 0.00 20,350.00 -20,350.00	<u>175119</u>	Bacon Pressure Zone - Cavitt Stallman	0.00	5,138.72	-5,138.72
181120 Lime Grit Containment - Curbing and C 0.00 18.71 -18.71 181130 Hinkle Reservoir Monitoring Wells Lev 0.00 24,913.76 -24,913.76 181150 Madison #2 Mag Meter Replacement 0.00 30,479.63 -30,479.63 185115 Lou Place-Tray Wy to Crown Point Vist 0.00 38,245.56 -38,245.56 185140 Canyon Falls Village Pressure Reducing 0.00 10,908.70 -10,908.70 185155 Bacon Pump Station HVAC Improveme 0.00 25,794.00 -25,794.00 185165 Field Services/Engineering Building (St 0.00 181.99 -181.99 191225 SCADA Improvements 0.00 1,229.41 -1,229.41 191225 ScADA Improvements 0.00 20,400.26 -22,040.26 191226 Clarifier Wall Lining & Leakage Repairs 0.00 20,350.00 -20,350.00 191226 Clarifier Wall Lining & Leakage Repairs 0.00 20,350.00 -20,400.26 191225 Clarifier Wall Lining & Leakage Repairs 0.00 20,400.58 -9,400.58	<u>181105</u>	Lime System Control & Feeder System	0.00	25,585.24	-25,585.24
181130 Hinkle Reservoir Monitoring Wells Lev 0.00 24,913.76 -24,913.76 181150 Madison #2 Mag Meter Replacement 0.00 30,479.63 -30,479.63 185115 Lou Place-Tray Wy to Crown Point Vist 0.00 431,244.16 -431,244.16 185115 Lou place-Tray Wy to Crown Point Vist 0.00 38,245.96 -38,245.96 185116 Canyon Falls Village Pressure Reducing 0.00 10,908.70 -10,908.70 185155 Bacon Pump Station HVAC Improveme 0.00 922.90 -922.90 185165 Field Services/Engineering Building (Sr 0.00 84,185.20 -84,185.20 185155 Solar Site Access Culvert Replacement 0.00 1,229.41 -1,229.41 191225 SCADA Improvements 0.00 12,040.26 -22,040.26 191275 Clarifier Wall Lining & Leakage Repairs 0.00 20,350.00 -20,350.00 191280 Hinkle Reservoir Cover 0.00 40,765.04 -40,765.04 195210 SCADA Radio Replacements to Field Serviu 0.00 32,188.93 -23,188.93<	<u>181110</u>	Alum Feed Pumps Replacement	0.00	394.09	-394.09
181150 Madison #2 Mag Meter Replacement 0.00 30,479.63 -30,479.63 185115 Lou Place-Tray Wy to Crown Point Vist 0.00 431,244.16 -431,244.16 185135 Upper & Lower GB Pump Stn Low Flov 0.00 38,245.96 -38,245.96 185140 Canyon Falls Village Pressure Reducing 0.00 10,908.70 -10,908.70 185155 Bacon Pump Station HVAC Improveme 0.00 922.90 -922.90 185165 Field Services/Engineering Building (SF 0.00 84,185.20 -84,185.20 185165 Field Services/Engineering Building (SF 0.00 181.99 -181.99 191225 SCADA Improvements 0.00 10,674.00 -10,674.00 191226 On-Site Residuals Management Impro 0.00 22,040.26 -22,040.26 191225 Clarifier Wall Lining & Leakage Repairs 0.00 20,350.00 -20,350.00 191280 Hinkle Reservoir Cover 0.00 435,426.32 -435,426.32 195210 SCADA Radio Replacments North Phas 0.00 35,653.00 -5,653.00 <td><u>181120</u></td> <td>Lime Grit Containment - Curbing and (</td> <td>0.00</td> <td>18.71</td> <td>-18.71</td>	<u>181120</u>	Lime Grit Containment - Curbing and (0.00	18.71	-18.71
185115 Lou Place-Tray Wy to Crown Point Vist 0.00 431,244.16 -431,244.16 185115 Louer GB Pump Stn Low Flov 0.00 38,245.96 -38,245.96 185140 Canyon Falls Village Pressure Reducing 0.00 10,908.70 -10,908.70 185155 Bacon Pump Station HVAC Improveme 0.00 922.90 -922.90 185165 Containment Area for Vacuum & Mate 0.00 25,794.00 -25,794.00 185165 Field Services/Engineering Building (Sr 0.00 84,185.20 -84,185.20 185185 Edward Court Mainline - South of Lou 0.00 1,229.41 -1,229.41 191225 SCADA Improvements 0.00 10,674.00 -10,674.02 191226 On-Site Residuals Management Impro 0.00 20,350.00 -20,350.00 191226 Clarifier Wall Lining & Leakage Repairs 0.00 23,188.93 -23,188.93 195210 SCADA Radio Replacments North Phas 0.00 2,653.00 -5,653.00 195225 Kokia SJWD/PCWA Intertie 0.00 435,426.32 -435,426.32	<u>181130</u>	Hinkle Reservoir Monitoring Wells Lev	0.00	24,913.76	-24,913.76
185135 Upper & Lower GB Pump Stn Low Flov 0.00 38,245.96 -38,245.96 185140 Canyon Falls Village Pressure Reducing 0.00 10,908.70 -10,908.70 185155 Bacon Pump Station HVAC Improveme 0.00 922.90 -922.90 185160 Containment Area for Vacuum & Mate 0.00 84,185.20 -84,185.20 185165 Field Services/Engineering Building (St 0.00 181.99 -11,229.41 191225 SCADA Improvements 0.00 10,674.00 -10,674.00 191235 Solar Site Access Culvert Replacement 0.00 22,040.26 -22,040.26 191236 On-Site Residuals Management Impro 0.00 20,350.00 -20,350.00 191280 Hinkle Reservoir Cover 0.00 40,765.04 -40,765.04 195205 Electrical Improvements to Field Servin 0.00 23,188.93 -23,188.93 195225 Kokila SJWD/PCWA Intertie 0.00 435,426.32 435,426.32 195235 Sandstone & Auberry Court to Hill Roa 0.00 7,415.00 -5,415.00	<u>181150</u>	Madison #2 Mag Meter Replacement	0.00	30,479.63	-30,479.63
185140 Canyon Falls Village Pressure Reducing 0.00 10.908.70 -10.908.70 185155 Bacon Pump Station HVAC Improveme 0.00 922.90 -922.90 185160 Containment Area for Vacuum & Mate 0.00 25,794.00 -25,794.00 185165 Field Services/Engineering Building (St 0.00 84,185.20 -84,185.20 185165 Edward Court Mainline - South of Lou 0.00 181.99 -181.99 191225 SCADA Improvements 0.00 10,674.00 -10,674.00 191260 On-Site Residuals Management Impro 0.00 20,350.00 -20,350.00 191280 Hinkle Reservoir Cover 0.00 40,765.04 -40,765.04 195205 Electrical Improvements to Field Servii 0.00 23,188.93 -23,188.93 195225 Kokia SJWD/PCWA Intertie 0.00 435,426.32 -435,426.32 195225 Bacon Pump Station Security Improvei 0.00 4,375.00 -5,613.00 195226 Spahn Ranch Road Main Extension (2,! 0.00 5,415.00 -5,415.00	<u>185115</u>	Lou Place-Tray Wy to Crown Point Vist	0.00	431,244.16	-431,244.16
185155 Bacon Pump Station HVAC Improveme 0.00 922.90 -922.90 185160 Containment Area for Vacuum & Mate 0.00 25,794.00 -25,794.00 185165 Field Services/Engineering Building (St 0.00 84,185.20 -84,185.20 185185 Edward Court Mainline - South of Lou 0.00 181.99 -181.99 191225 SCADA Improvements 0.00 1,229.41 -1,229.41 191235 Solar Site Access Culvert Replacement 0.00 10,674.00 -10,674.00 191260 On-Site Residuals Management Impro 0.00 22,040.26 -22,040.26 191275 Clarifier Wall Lining & Leakage Repairs 0.00 20,350.00 -20,350.00 191280 Hinkle Reservoir Cover 0.00 40,765.04 -40,765.04 195205 Electrical Improvements to Field Servi 0.00 23,188.93 -33,188.93 195210 SCADA Radio Replacments North Phas 0.00 9,400.58 -9,400.58 195225 Kokila SJWD/PCWA Intertie 0.00 35,653.00 -5,653.00	<u>185135</u>	Upper & Lower GB Pump Stn Low Flov	0.00	38,245.96	-38,245.96
185160Containment Area for Vacuum & Mate0.0025,794.00-25,794.00185165Field Services/Engineering Building (St0.0084,185.20-84,185.20185185Edward Court Mainline - South of Lou0.00181.99-181.99191225SCADA Improvements0.001,229.41-1,229.41191235Solar Site Access Culvert Replacement0.0010,674.00-10,674.00191260On-Site Residuals Management Impro0.0020,350.00-20,350.00191280Hinkle Reservoir Cover0.0040,765.04-40,765.04195205Electrical Improvements to Field Servi0.0023,188.93-23,188.93195225Kokila SJWD/PCWA Intertie0.005,653.00-5,653.00195206Redbud/Lupin/Meadowlark Svc Replar0.00196,125.98-196,125.98195255Bacon Pump Station Security Improver0.004,375.00-4,375.00195260Replace Variable Frequency Drives (3 I0.0074,979.56-74,979.56195255Douglas Booster Pump Station Electric0.008,898.50-8,898.50195250SCADA Fiber Optic Comm Cabling - Bar0.008,898.50-8,898.50195250Douglas Booster Pump Station Electric0.0027,695.50-27,695.50195250Douglas Gorsvenor) PRS Improvemen0.0027,695.50-27,695.50195255Douglas (Grosvenor) PRS Improvemen0.00140.45-140.45201505Hinkle Reservoir 48" Bypass Pipe Clear0.00	<u>185140</u>	Canyon Falls Village Pressure Reducing	0.00	10,908.70	-10,908.70
185165 Field Services/Engineering Building (Sł 0.00 84,185.20 -84,185.20 185185 Edward Court Mainline - South of Lou 0.00 181.99 -181.99 191225 SCADA Improvements 0.00 1,229.41 -1,229.41 191235 Solar Site Access Culvert Replacement 0.00 10,674.00 -10,674.00 191260 On-Site Residuals Management Impro 0.00 22,040.26 -22,040.26 191275 Clarifier Wall Lining & Leakage Repairs 0.00 20,350.00 -20,350.00 191280 Hinkle Reservoir Cover 0.00 40,765.04 -40,765.04 195205 Electrical Improvements to Field Servir 0.00 2,3188.93 -23,188.93 195225 Kokila SJWD/PCWA Intertie 0.00 9,400.58 -9,400.58 195225 Sandstone & Auberry Court to Hill Roa 0.00 435,426.32 -435,426.32 195255 Bacon Pump Station Security Improve 0.00 5,415.00 -5,415.00 195255 Bacon Pump Station Security Improve 0.00 74,979.56 -74,979.56	<u>185155</u>	Bacon Pump Station HVAC Improveme	0.00	922.90	-922.90
185185Edward Court Mainline - South of Lou0.00181.99-181.99191225SCADA Improvements0.001,229.41-1,229.41191235Solar Site Access Culvert Replacement0.0010,674.00-10,674.00191260On-Site Residuals Management Impro0.0022,040.26-22,040.26191275Clarifier Wall Lining & Leakage Repairs0.0020,350.00-20,350.00191280Hinkle Reservoir Cover0.0040,765.04-40,765.04195205Electrical Improvements to Field Servir0.0023,188.93-23,188.93195210SCADA Radio Replacments North Phas0.009,400.58-9,400.58195225Kokila SJWD/PCWA Intertie0.00435,426.32-435,426.32195230Redbud/Lupin/Meadowlark Svc Replar0.00196,125.98-196,125.98195250Spahn Ranch Road Main Extension (2,!0.005,415.00-5,415.00195260Replace Variable Frequency Drives (3 I0.0074,979.56-74,979.56195265Douglas Booster Pump Station Electric0.008,898.50-8,898.50195270SCADA Fiber Optic Comm Cabling - Bar0.0027,695.50-27,695.50195295Douglas (Grosvenor) PRS Improvemen0.00140.45-140.45201505Hinkle Reservoir 48" Bypass Pipe Clear0.00923.81-923.81	<u>185160</u>	Containment Area for Vacuum & Mate	0.00	25,794.00	-25,794.00
191225SCADA Improvements0.001,229,41-1,229,41191235Solar Site Access Culvert Replacement0.0010,674.00-10,674.00191260On-Site Residuals Management Impro0.0022,040.26-22,040.26191275Clarifier Wall Lining & Leakage Repairs0.0020,350.00-20,350.00191280Hinkle Reservoir Cover0.0040,765.04-40,765.04195205Electrical Improvements to Field Servir0.0023,188.93-23,188.93195210SCADA Radio Replacments North Phas0.009,400.58-9,400.58195225Kokila SJWD/PCWA Intertie0.005,653.00-5,653.00195230Redbud/Lupin/Meadowlark Svc Replar0.00196,125.98-196,125.98195250Spahn Ranch Road Main Extension (2,!0.005,415.00-5,415.00195260Replace Variable Frequency Drives (3 I0.0074,979.56-74,979.56195265Douglas Booster Pump Station Electric0.008,898.50-8,898.50195270SCADA Fiber Optic Comm Cabling - Bar0.0027,695.50-27,695.50195295Douglas (Grosvenor) PRS Improvemen0.00140.45-140.45201505Hinkle Reservoir 48" Bypass Pipe Clear0.00923.81-923.81	<u>185165</u>	Field Services/Engineering Building (St	0.00	84,185.20	-84,185.20
191235Solar Site Access Culvert Replacement0.0010,674.00-10,674.00191260On-Site Residuals Management Impro0.0022,040.26-22,040.26191275Clarifier Wall Lining & Leakage Repairs0.0020,350.00-20,350.00191280Hinkle Reservoir Cover0.0040,765.04-40,765.04195205Electrical Improvements to Field Servi0.0023,188.93-23,188.93195210SCADA Radio Replacments North Phas0.009,400.58-9,400.58195225Kokila SJWD/PCWA Intertie0.00435,426.32-435,426.32195230Redbud/Lupin/Meadowlark Svc Replai0.00196,125.98-196,125.98195255Sandstone & Auberry Court to Hill Roa0.004,375.00-5,415.00195256Douglas Booster Pump Station Security Improvei0.004,375.00-4,375.00195260Replace Variable Frequency Drives (3 I0.0074,979.56-74,979.56195265Douglas Booster Pump Station Electric0.008,898.50-8,898.50195290Mooney Tank Building Roof Replacem0.0027,695.50-27,695.50195295Douglas (Grosvenor) PRS Improvemen0.00140.45-140.45201505Hinkle Reservoir 48" Bypass Pipe Clear0.00923.81-923.81	<u>185185</u>	Edward Court Mainline - South of Lou	0.00	181.99	-181.99
191260 On-Site Residuals Management Impro 0.00 22,040.26 -22,040.26 191275 Clarifier Wall Lining & Leakage Repairs 0.00 20,350.00 -20,350.00 191280 Hinkle Reservoir Cover 0.00 40,765.04 -40,765.04 195205 Electrical Improvements to Field Servin 0.00 23,188.93 -23,188.93 195210 SCADA Radio Replacments North Phas 0.00 9,400.58 -9,400.58 195225 Kokila SJWD/PCWA Intertie 0.00 5,653.00 -5,653.00 195230 Redbud/Lupin/Meadowlark Svc Replan 0.00 435,426.32 -435,426.32 195235 Sandstone & Auberry Court to Hill Roa 0.00 196,125.98 -196,125.98 195250 Spahn Ranch Road Main Extension (2,! 0.00 4,375.00 -5,415.00 195260 Replace Variable Frequency Drives (3 I 0.00 74,979.56 -74,979.56 195265 Douglas Booster Pump Station Electric 0.00 8,898.50 -8,898.50 195270 SCADA Fiber Optic Comm Cabling - Bandon 0.00 27,695.50 -27,	<u>191225</u>	SCADA Improvements	0.00	1,229.41	-1,229.41
191275 Clarifier Wall Lining & Leakage Repairs 0.00 20,350.00 -20,350.00 191280 Hinkle Reservoir Cover 0.00 40,765.04 -40,765.04 195205 Electrical Improvements to Field Servin 0.00 23,188.93 -23,188.93 195210 SCADA Radio Replacments North Phas 0.00 9,400.58 -9,400.58 195225 Kokila SJWD/PCWA Intertie 0.00 5,653.00 -5,653.00 195230 Redbud/Lupin/Meadowlark Svc Replay 0.00 435,426.32 -435,426.32 195235 Sandstone & Auberry Court to Hill Roa 0.00 196,125.98 -196,125.98 195250 Spahn Ranch Road Main Extension (2,! 0.00 4,375.00 -5,415.00 195255 Bacon Pump Station Security Improvei 0.00 4,375.00 -4,352.29 195260 Replace Variable Frequency Drives (3 I 0.00 74,979.56 -74,979.56 195265 Douglas Booster Pump Station Electric 0.00 8,898.50 -8,898.50 195290 Mooney Tank Building Roof Replacem 0.00 27,695.50 -27,695.5	<u>191235</u>	Solar Site Access Culvert Replacement	0.00	10,674.00	-10,674.00
191280 Hinkle Reservoir Cover 0.00 40,765.04 -40,765.04 195205 Electrical Improvements to Field Servi 0.00 23,188.93 -23,188.93 195210 SCADA Radio Replacments North Phas 0.00 9,400.58 -9,400.58 195225 Kokila SJWD/PCWA Intertie 0.00 5,653.00 -5,653.00 195230 Redbud/Lupin/Meadowlark Svc Replai 0.00 435,426.32 -435,426.32 195235 Sandstone & Auberry Court to Hill Roa 0.00 196,125.98 -196,125.98 195250 Spahn Ranch Road Main Extension (2,! 0.00 5,415.00 -5,415.00 195260 Replace Variable Frequency Drives (3 I 0.00 74,979.56 -74,979.56 195265 Douglas Booster Pump Station Electric 0.00 4,352.29 -4,352.29 195270 SCADA Fiber Optic Comm Cabling - Bai 0.00 8,898.50 -8,898.50 195290 Mooney Tank Building Roof Replacem 0.00 27,695.50 -27,695.50 195295 Douglas (Grosvenor) PRS Improvemen 0.00 140.45 -140.45 <	<u>191260</u>	On-Site Residuals Management Impro	0.00	22,040.26	-22,040.26
195205 Electrical Improvements to Field Servin 0.00 23,188.93 -23,188.93 195210 SCADA Radio Replacments North Phas 0.00 9,400.58 -9,400.58 195225 Kokila SJWD/PCWA Intertie 0.00 5,653.00 -5,653.00 195230 Redbud/Lupin/Meadowlark Svc Replan 0.00 435,426.32 -435,426.32 195235 Sandstone & Auberry Court to Hill Roa 0.00 196,125.98 -196,125.98 195250 Spahn Ranch Road Main Extension (2,! 0.00 5,415.00 -5,415.00 195255 Bacon Pump Station Security Improvei 0.00 4,375.00 -4,375.00 195260 Replace Variable Frequency Drives (3 I 0.00 74,979.56 -74,979.56 195265 Douglas Booster Pump Station Electric 0.00 4,352.29 -4,352.29 195270 SCADA Fiber Optic Comm Cabling - Bandon 0.00 8,898.50 -8,898.50 195290 Mooney Tank Building Roof Replacem 0.00 27,695.50 -27,695.50 195295 Douglas (Grosvenor) PRS Improvemen 0.00 923.81 -9	<u>191275</u>	Clarifier Wall Lining & Leakage Repairs	0.00	20,350.00	-20,350.00
195210 SCADA Radio Replacments North Phas 0.00 9,400.58 -9,400.58 195225 Kokila SJWD/PCWA Intertie 0.00 5,653.00 -5,653.00 195230 Redbud/Lupin/Meadowlark Svc Replar 0.00 435,426.32 -435,426.32 195235 Sandstone & Auberry Court to Hill Roa 0.00 196,125.98 -196,125.98 195250 Spahn Ranch Road Main Extension (2,! 0.00 5,415.00 -5,415.00 195255 Bacon Pump Station Security Improver 0.00 4,375.00 -4,375.00 195260 Replace Variable Frequency Drives (3 I 0.00 74,979.56 -74,979.56 195265 Douglas Booster Pump Station Electric 0.00 8,898.50 -8,898.50 195270 SCADA Fiber Optic Comm Cabling - Bar 0.00 8,898.50 -8,898.50 195290 Mooney Tank Building Roof Replacem 0.00 27,695.50 -27,695.50 195295 Douglas (Grosvenor) PRS Improvemen 0.00 923.81 -923.81 201505 Hinkle Reservoir 48" Bypass Pipe Clear 0.00 923.81 -923.81	<u>191280</u>	Hinkle Reservoir Cover	0.00	40,765.04	-40,765.04
195225 Kokila SJWD/PCWA Intertie 0.00 5,653.00 -5,653.00 195230 Redbud/Lupin/Meadowlark Svc Replan 0.00 435,426.32 -435,426.32 195235 Sandstone & Auberry Court to Hill Roa 0.00 196,125.98 -196,125.98 195250 Spahn Ranch Road Main Extension (2,! 0.00 5,415.00 -5,415.00 195255 Bacon Pump Station Security Improve 0.00 4,375.00 -4,375.00 195260 Replace Variable Frequency Drives (3 I 0.00 74,979.56 -74,979.56 195265 Douglas Booster Pump Station Electric 0.00 8,898.50 -8,898.50 195270 SCADA Fiber Optic Comm Cabling - Band 0.00 27,695.50 -27,695.50 195290 Mooney Tank Building Roof Replacem 0.00 27,695.50 -27,695.50 195295 Douglas (Grosvenor) PRS Improvemen 0.00 140.45 -140.45 201505 Hinkle Reservoir 48" Bypass Pipe Clear 0.00 923.81 -923.81	<u>195205</u>	Electrical Improvements to Field Servi	0.00	23,188.93	-23,188.93
195230 Redbud/Lupin/Meadowlark Svc Replay 0.00 435,426.32 -435,426.32 195235 Sandstone & Auberry Court to Hill Roa 0.00 196,125.98 -196,125.98 195250 Spahn Ranch Road Main Extension (2,! 0.00 5,415.00 -5,415.00 195255 Bacon Pump Station Security Improve 0.00 4,375.00 -4,375.00 195260 Replace Variable Frequency Drives (3 I 0.00 74,979.56 -74,979.56 195265 Douglas Booster Pump Station Electric 0.00 4,352.29 -4,352.29 195270 SCADA Fiber Optic Comm Cabling - Bay 0.00 8,898.50 -8,898.50 195290 Mooney Tank Building Roof Replacem 0.00 27,695.50 -27,695.50 195295 Douglas (Grosvenor) PRS Improvemen 0.00 140.45 -140.45 201505 Hinkle Reservoir 48" Bypass Pipe Clear 0.00 923.81 -923.81	<u>195210</u>	SCADA Radio Replacments North Phas	0.00	9,400.58	-9 <i>,</i> 400.58
195235 Sandstone & Auberry Court to Hill Roa 0.00 196,125.98 -196,125.98 195250 Spahn Ranch Road Main Extension (2,! 0.00 5,415.00 -5,415.00 195255 Bacon Pump Station Security Improvei 0.00 4,375.00 -4,375.00 195260 Replace Variable Frequency Drives (3 I 0.00 74,979.56 -74,979.56 195265 Douglas Booster Pump Station Electric 0.00 4,352.29 -4,352.29 195270 SCADA Fiber Optic Comm Cabling - Bai 0.00 8,898.50 -8,898.50 195290 Mooney Tank Building Roof Replacem 0.00 27,695.50 -27,695.50 195295 Douglas (Grosvenor) PRS Improvemen 0.00 140.45 -140.45 201505 Hinkle Reservoir 48" Bypass Pipe Clear 0.00 923.81 -923.81	<u>195225</u>	Kokila SJWD/PCWA Intertie	0.00	5,653.00	-5,653.00
195250 Spahn Ranch Road Main Extension (2,! 0.00 5,415.00 -5,415.00 195255 Bacon Pump Station Security Improve 0.00 4,375.00 -4,375.00 195260 Replace Variable Frequency Drives (3 I 0.00 74,979.56 -74,979.56 195265 Douglas Booster Pump Station Electric 0.00 4,352.29 -4,352.29 195270 SCADA Fiber Optic Comm Cabling - Bai 0.00 8,898.50 -8,898.50 195290 Mooney Tank Building Roof Replacem 0.00 27,695.50 -27,695.50 195295 Douglas (Grosvenor) PRS Improvemen 0.00 140.45 -140.45 201505 Hinkle Reservoir 48" Bypass Pipe Clear 0.00 923.81 -923.81	<u>195230</u>	Redbud/Lupin/Meadowlark Svc Replace	0.00	435,426.32	-435,426.32
195255 Bacon Pump Station Security Improve 0.00 4,375.00 -4,375.00 195260 Replace Variable Frequency Drives (3 I 0.00 74,979.56 -74,979.56 195265 Douglas Booster Pump Station Electric 0.00 4,352.29 -4,352.29 195270 SCADA Fiber Optic Comm Cabling - Bai 0.00 8,898.50 -8,898.50 195290 Mooney Tank Building Roof Replacem 0.00 27,695.50 -27,695.50 195295 Douglas (Grosvenor) PRS Improvemen 0.00 140.45 -140.45 201505 Hinkle Reservoir 48" Bypass Pipe Clear 0.00 923.81 -923.81	<u>195235</u>	Sandstone & Auberry Court to Hill Roa	0.00	196,125.98	-196,125.98
195260 Replace Variable Frequency Drives (3 I 0.00 74,979.56 -74,979.56 195265 Douglas Booster Pump Station Electric 0.00 4,352.29 -4,352.29 195270 SCADA Fiber Optic Comm Cabling - Bai 0.00 8,898.50 -8,898.50 195290 Mooney Tank Building Roof Replacem 0.00 27,695.50 -27,695.50 195295 Douglas (Grosvenor) PRS Improvemen 0.00 140.45 -140.45 201505 Hinkle Reservoir 48" Bypass Pipe Clear 0.00 923.81 -923.81	<u>195250</u>	Spahn Ranch Road Main Extension (2,	0.00	5,415.00	-5,415.00
195265 Douglas Booster Pump Station Electric 0.00 4,352.29 -4,352.29 195270 SCADA Fiber Optic Comm Cabling - Bai 0.00 8,898.50 -8,898.50 195290 Mooney Tank Building Roof Replacem 0.00 27,695.50 -27,695.50 195295 Douglas (Grosvenor) PRS Improvemen 0.00 140.45 -140.45 201505 Hinkle Reservoir 48" Bypass Pipe Clear 0.00 923.81 -923.81	<u>195255</u>	Bacon Pump Station Security Improve	0.00	4,375.00	-4,375.00
195270 SCADA Fiber Optic Comm Cabling - Bai 0.00 8,898.50 -8,898.50 195290 Mooney Tank Building Roof Replacem 0.00 27,695.50 -27,695.50 195295 Douglas (Grosvenor) PRS Improvemen 0.00 140.45 -140.45 201505 Hinkle Reservoir 48" Bypass Pipe Clear 0.00 923.81 -923.81	<u>195260</u>	Replace Variable Frequency Drives (3 l	0.00	74,979.56	-74,979.56
195290 Mooney Tank Building Roof Replacem 0.00 27,695.50 -27,695.50 195295 Douglas (Grosvenor) PRS Improvemen 0.00 140.45 -140.45 201505 Hinkle Reservoir 48" Bypass Pipe Clear 0.00 923.81 -923.81	<u>195265</u>	Douglas Booster Pump Station Electric	0.00	4,352.29	-4,352.29
195295 Douglas (Grosvenor) PRS Improvemen 0.00 140.45 -140.45 201505 Hinkle Reservoir 48" Bypass Pipe Clear 0.00 923.81 -923.81	<u>195270</u>	SCADA Fiber Optic Comm Cabling - Ba	0.00	8,898.50	-8,898.50
201505 Hinkle Reservoir 48" Bypass Pipe Clear 0.00 923.81 -923.81	<u>195290</u>	Mooney Tank Building Roof Replacem	0.00	27,695.50	-27,695.50
	<u>195295</u>	Douglas (Grosvenor) PRS Improvemen	0.00	140.45	-140.45
	201505	Hinkle Reservoir 48" Bypass Pipe Clear	0.00	923.81	-923.81
			0.00	6,175,714.38	-6,175,714.38

Group Summary

	Revenue Over/			
Group		Total Revenue	Total Expense	(Under) Expenses
CIP - Asset		0.00	3,454,377.19	-3,454,377.19
CIP - Capital Contribution		0.00	-33,883.00	33,883.00
CIP - Expense		0.00	2,755,220.19	-2,755,220.19
	Group Totals:	0.00	6,175,714.38	-6,175,714.38

Type Summary

		Revenue Over/	
Туре	Total Revenue	Total Expense	(Under) Expenses
Administration	0.00	-33,883.00	33,883.00
Engineering	0.00	3,245,901.90	-3,245,901.90
Field Services	0.00	48,982.93	-48,982.93

	Revenue Over/			
Туре		Total Revenue	Total Expense	(Under) Expenses
Information Technology		0.00	8,898.50	-8,898.50
Water Treatment Plant		0.00	2,905,814.05	-2,905,814.05
	Type Totals:	0.00	6,175,714.38	-6,175,714.38

GL Account Summary

GL ACCOUNT Summary							
GL Account Number	GL Account Name	Total Revenue	Total Expense	Revenue Over/ (Under) Expenses			
		0.00	11,113.99	11,113.99			
010-220-54120	Professional Services - Other	0.00	4,435.00	4,435.00			
010-220-57120	Maintenance - Facility	0.00	18.71	18.71			
011-20030	Retentions Payable	0.00	-132,340.99	-132,340.99			
011-700-57120	Maintenance - Facility	0.00	2,907,892.47	2,907,892.47			
011-700-61120	Capital Outlay - Land Improve	0.00	10,674.00	10,674.00			
011-700-61145	Capital Outlay - WTP & Improv	0.00	48,019.59	48,019.59			
011-700-61155	Capital Outlay - Reservoirs & I	0.00	65,678.80	65,678.80			
011-700-61160	Capital Outlay - Equipment and	0.00	20,595.05	20,595.05			
011-700-61180	Capital Outlay - Software	0.00	39,372.49	39,372.49			
011-700-74090	Contributions to Others	0.00	-38,318.00	-38,318.00			
055-20030	Retentions Payable	0.00	-90,073.61	-90,073.61			
055-700-61135	Capital Outlay - Pump Stations	0.00	143,215.31	143,215.31			
055-700-61140	Capital Outlay - Buildings & Im	0.00	155,361.21	155,361.21			
055-700-61150	Capital Outlay - Mains/Pipeline	0.00	2,892,619.11	2,892,619.11			
055-700-61160	Capital Outlay - Equipment and	0.00	19,333.80	19,333.80			
055-700-61180	Capital Outlay - Software	0.00	118,117.45	118,117.45			
	GL Account Totals:	0.00	6,175,714.38	6,175,714.38			

San Juan Water District, CA



Balance Sheet

Account Summary

As Of 06/30/2019

Account	010 - WHOLESALE	011 - Wholesale Capital Outlay	050 - RETAIL	055 - Retail Capital Outlay	Total
Asset					
Type: 1000 - Assets					
10010 - Cash and Investments	7,392,549.76	9,828,774.45	1,878,746.20	4,835,971.70	23,936,042.11
10510 - Accounts Receivable	1,143,052.76	1,281,836.31	237,003.18	3,153.76	2,665,046.01
11000 - Inventory	0.00	0.00	149,797.00	0.00	149,797.00
12000 - Prepaid Expense	103,144.85	0.00	39,685.04	0.00	142,829.89
14010 - Deferred Outflows	4,924,499.53	0.00	5,745,077.75	0.00	10,669,577.28
17010 - Capital Assets - Work in Progress	119,719.83	0.00	1,200,506.28	0.00	1,320,226.11
17150 - Capital Assets - Land Non-depreciable	98,212.00	0.00	166,272.00	0.00	264,484.00
17160 - Capital Assets - Land Improvements	814,105.59	0.00	83,970.80	0.00	898,076.39
17200 - Capital Assets - Pump Stations & Improvements	7,047,178.00	0.00	5,527,475.04	0.00	12,574,653.04
17300 - Capital Assets - Buildings & Improvements	1,296,460.92	0.00	55,440.68	0.00	1,351,901.60
17350 - Capital Assets - Water Treatement Plant & Imp	35,529,241.69	0.00	16,000.00	0.00	35,545,241.69
17400 - Capital Assets - Mains/Pipelines & Improvements	29,288,015.94	0.00	42,097,311.77	0.00	71,385,327.71
17500 - Capital Assets - Reservoirs & Improvements	2,876,930.81	0.00	2,492,421.90	0.00	5,369,352.71
17700 - Capital Assets - Equipment & Furniture	13,623,189.97	0.00	1,051,807.09	0.00	14,674,997.06
17750 - Capital Assets - Vehicles	316,440.00	0.00	510,886.87	0.00	827,326.87
17800 - Capital Assets - Software	447,653.38	0.00	403,200.40	0.00	850,853.78
17850 - Capital Assets - Intangible	666,196.00	0.00	0.00	0.00	666,196.00
17900 - Less Accumulated Depreciation	-35,623,074.98	0.00	-27,567,347.98	0.00	-63,190,422.96
Total Type 1000 - Assets:	70,063,516.05	11,110,610.76	34,088,254.02	4,839,125.46	120,101,506.29
Total Asset:	70,063,516.05	11,110,610.76	34,088,254.02	4,839,125.46	120,101,506.29
Liability					
Type: 1000 - Assets					
10510 - Accounts Receivable	0.00	0.00	98,221.28	0.00	98,221.28
Total Type 1000 - Assets:	0.00	0.00	98,221.28	0.00	98,221.28
Type: 2000 - Liabilities					
20010 - Accounts Payable	193,912.06	10,882.48	118,041.59	39,295.40	362,131.53
20100 - Retentions Payable	0.00	132,340.99	0.00	140,564.66	272,905.65
21200 - Salaries & Benefits Payable	35,177.45	0.00	57,908.25	0.00	93,085.70
21250 - Payroll Taxes Payable	3,759.17	0.00	4,744.00	0.00	8,503.17
21300 - Compensated Absences	313,125.59	0.00	470,930.53	0.00	784,056.12
21500 - Premium on Issuance of Bonds Series 2017	1,935,590.64	0.00	1,077,976.74	0.00	3,013,567.38
21600 - OPEB Liability	1,868,077.67	0.00	2,435,346.48	0.00	4,303,424.15
21700 - Pension Liability	1,985,100.80	0.00	2,816,714.96	0.00	4,801,815.76

Balance Sheet

As Of 06/30/2019

Account	010 - WHOLESALE	011 - Wholesale Capital Outlay	050 - RETAIL	055 - Retail Capital Outlay	Total
22010 - Deferred Income	0.00	0.00	81,604.25	0.00	81,604.25
22050 - Deferred Inflows	1,448,541.04	0.00	1,934,601.33	0.00	3,383,142.37
24200 - 2012 Bonds Payable	6,244,443.50	0.00	3,390,556.50	0.00	9,635,000.00
24250 - Bonds Payable 2017 Refunding	15,753,600.00	0.00	8,861,400.00	0.00	24,615,000.00
29010 - Other Payables	8,919.31	0.00	0.00	0.00	8,919.31
Total Type 2000 - Liabilities:	29,790,247.23	143,223.47	21,249,824.63	179,860.06	51,363,155.39
Total Liability:	29,790,247.23	143,223.47	21,348,045.91	179,860.06	51,461,376.67
Equity					
Type: 3000 - Equity					
30100 - Investment in Capital Assets	33,105,804.95	0.00	13,014,612.39	0.00	46,120,417.34
30500 - Designated Reserves	1,315,048.71	10,012,861.35	230,730.67	6,921,925.59	18,480,566.32
Total Type 3000 - Equity:	34,420,853.66	10,012,861.35	13,245,343.06	6,921,925.59	64,600,983.66
Total Total Beginning Equity:	34,420,853.66	10,012,861.35	13,245,343.06	6,921,925.59	64,600,983.66
Total Revenue	13,141,711.83	4,029,507.43	9,475,929.77	1,290,822.90	27,937,971.93
Total Expense	7,289,296.67	3,074,981.49	9,981,064.72	3,553,483.09	23,898,825.97
Revenues Over/Under Expenses	5,852,415.16	954,525.94	-505,134.95	-2,262,660.19	4,039,145.96
Total Equity and Current Surplus (Deficit):	40,273,268.82	10,967,387.29	12,740,208.11	4,659,265.40	68,640,129.62
Total Liabilities, Equity and Current Surplus (Deficit):	70,063,516.05	11,110,610.76	34,088,254.02	4,839,125.46	120,101,506.29



San Juan Water District, CA

Check Report

By Check Number

Date Range: 06/01/2019 - 06/30/2019

Vendor Number	Vendor Name	Payment Date	Payment Type	Discount Amount	Payment Amount	Number
Bank Code: APBNK-AP		00/02/2010	Deguler	0.00	1 996 75	F42C2
01137	Astra Construction & Design	06/03/2019	Regular	0.00	1,886.75	
03534 01182	Barrett, Devon	06/03/2019	Regular	0.00	168.97	
	Bartkiewicz, Kronick & Shanahan	06/03/2019	Regular	0.00 0.00	13,549.41	
01337 02214	Central Valley Project Water Association	06/03/2019 06/03/2019	Regular	0.00	728.21 9,109.75	
01423	County of Placer Engineering & Surveying County of Sacramento	06/03/2019	Regular	0.00	565.50	
01423	Glenn C. Walker	06/03/2019	Regular	0.00	1,024.80	
03091	Granite Bay Ace Hardware	06/03/2019	Regular	0.00	-	54269
03669	MFDB Architects, Inc.	06/03/2019	Regular Regular	0.00	36,074.25	
02281	Ray A Morgan Company Inc	06/03/2019	Regular	0.00	,	54270
02293	RFI Enterprises, Inc	06/03/2019	Regular	0.00	576.76	
02675	VWR Funding, Inc	06/03/2019	Regular	0.00	1,830.47	
03715	Alcantara, Scott	06/10/2019	Regular	0.00		54275
03406	Alpha Analytical Laboratories Inc.	06/10/2019	Regular	0.00	913.00	
01073	Amarjeet Singh Garcha	06/10/2019	Regular	0.00	1,850.00	
02617	Barela, Tony	06/10/2019	Regular	0.00		54277
03594	Borges & Mahoney, Inc.	06/10/2019	Regular	0.00	643.89	
03316	Brown, Lisa	06/10/2019	Regular	0.00		54279
03226	Capitol Sand and Gravel Co.	06/10/2019	Regular	0.00	2,119.74	
01416	Corix Water Products (US) Inc.	06/10/2019	Regular	0.00	117.45	
03376	Del Paso Pipe & Steel Inc.	06/10/2019	Regular	0.00		54282
01554	Electrical Equipment Co	06/10/2019	Regular	0.00	1,525.31	
01659	Gary Webb Trucking	06/10/2019	Regular	0.00	1,957.50	
01681	Golden State Flow Measurements, Inc.	06/10/2019	Regular	0.00	1,801.37	
01733	Harris Industrial Gases	06/10/2019	Regular	0.00		54286
03502	Helliker, Paul	06/10/2019	Regular	0.00		54287
03533	M&C Bliss Enterprises Inc	06/10/2019	Regular	0.00	127.10	
03692	MGT of America, LLC	06/10/2019	Regular	0.00	12,600.00	
02131	Office Depot, Inc.	06/10/2019	Regular	0.00	-	54290
02150	Pace Supply Corp	06/10/2019	Regular	0.00	235.78	
02163	Pape' Machinery, Inc.	06/10/2019	Regular	0.00	736.74	
02146	PG&E	06/10/2019	Regular	0.00		54293
02283	Recology Auburn Placer	06/10/2019	Regular	0.00	643.47	
03183	River City Printers LLC	06/10/2019	Regular	0.00	16,765.10	
02328	Rocklin Windustrial Co	06/10/2019	Regular	0.00	182.74	
03267	Silva, Donna	06/10/2019	Regular	0.00	10.00	54297
03375	Sorensen, Elishia	06/10/2019	Regular	0.00		54298
01411	SureWest Telephone	06/10/2019	Regular	0.00	1,615.17	54299
02463	The New AnswerNet	06/10/2019	Regular	0.00	260.00	54300
01712	Turner, Greg	06/10/2019	Regular	0.00	10.00	54301
02651	United Parcel Service Inc	06/10/2019	Regular	0.00	91.86	54302
01687	W. W. Grainger, Inc.	06/10/2019	Regular	0.00	157.49	54303
03445	Zlotnick, Greg	06/10/2019	Regular	0.00	367.14	54304
03406	Alpha Analytical Laboratories Inc.	06/18/2019	Regular	0.00	4,075.00	54311
01026	American River Ace Hardware, Inc.	06/18/2019	Regular	0.00	10.66	54312
01372	City of Folsom	06/18/2019	Regular	0.00	32.48	54313
01378	Clark Pest Control of Stockton	06/18/2019	Regular	0.00	150.00	54314
01416	Corix Water Products (US) Inc.	06/18/2019	Regular	0.00	1,977.69	54315
02556	Costa, Ted	06/18/2019	Regular	0.00	428.61	54316
01494	Dewey Services Inc.	06/18/2019	Regular	0.00	86.00	54317
01651	Future Ford, Inc.	06/18/2019	Regular	0.00	84.38	54318
01659	Gary Webb Trucking	06/18/2019	Regular	0.00	1,395.00	54319
03091	Granite Bay Ace Hardware	06/18/2019	Regular	0.00	222.69	54320
03235	HD Supply Construction Supply LTD	06/18/2019	Regular	0.00	71.84	54321

Check Report

Date Range: 06/01/2019 - 06/30/2019

check hepoirt				5	ate hange. 00/01/20	15 - 00/ 50/ 2
Vendor Number	Vendor Name	Payment Date	Payment Type	Discount Amount	Payment Amount	Number
03716	Janice D. Thompson & Associates, LLC	06/18/2019	Regular	0.00	10,000.00	54322
03679	L and D Landfill Limited Partnership	06/18/2019	Regular	0.00	1,195.44	
02024	MCI WORLDCOM	06/18/2019	Regular	0.00	125.50	
02146	PG&E	06/18/2019	Regular	0.00	2,609.57	
	Void	06/18/2019	Regular	0.00		54326
02281	Ray A Morgan Company Inc	06/18/2019	Regular	0.00	-540.62	
02281	Ray A Morgan Company Inc	06/18/2019	Regular	0.00	540.62	
02223	Rexel Inc (Platt - Rancho Cordova)	06/18/2019	Regular	0.00	973.85	
02293	RFI Enterprises, Inc	06/18/2019	Regular	0.00		54329
02302	Riebes Auto Parts, LLC	06/18/2019	Regular	0.00	132.88	
02328	Rocklin Windustrial Co	06/18/2019	Regular	0.00		54331
02357	Sacramento Municipal Utility District (SMUD)	06/18/2019	Regular	0.00	15,131.63	
02514	State Water Resources Control Board - SWRCB	06/18/2019	Regular	0.00	105.00	
02580	The Eidam Corporation	06/18/2019	Regular	0.00	8,062.00	
02622	Total Compensation Systems, Inc.	06/18/2019	Regular	0.00	2,430.00	
02638	Tyler Technologies, Inc.	06/18/2019	Regular	0.00	9,898.55	
02667	US Bank Corporate Payments Sys (CalCard)	06/18/2019	Regular	0.00	12,658.17	
	Void	06/18/2019	Regular	0.00		54338
	Void	06/18/2019	Regular	0.00		54339
	Void	06/18/2019	Regular	0.00		54340
	Void	06/18/2019	Regular	0.00		54341
	Void	06/18/2019	Regular	0.00		54342
	Void	06/18/2019	Regular	0.00		54343
	Void	06/18/2019	Regular	0.00	0.00	54344
	Void	06/18/2019	Regular	0.00	0.00	54345
	Void	06/18/2019	Regular	0.00	0.00	54346
	Void	06/18/2019	Regular	0.00	0.00	54347
02690	Verizon Wireless	06/18/2019	Regular	0.00	1,243.94	54348
02700	Viking Shred LLC	06/18/2019	Regular	0.00	50.00	54349
03406	Alpha Analytical Laboratories Inc.	06/25/2019	Regular	0.00	1,063.00	54350
01026	American River Ace Hardware, Inc.	06/25/2019	Regular	0.00	10.66	54351
01169	Baljit & Hardiner Johl	06/25/2019	Regular	0.00	2,000.00	54352
03649	Caggiano General Engineering, Inc.	06/25/2019	Regular	0.00	40,090.60	54353
03226	Capitol Sand and Gravel Co.	06/25/2019	Regular	0.00	1,480.93	54354
03722	Conable, Andrew	06/25/2019	Regular	0.00	2,665.49	54355
01440	Conable, Curtis	06/25/2019	Regular	0.00	1,000.00	54356
02214	County of Placer Engineering & Surveying	06/25/2019	Regular	0.00	4,125.00	54357
01423	County of Sacramento	06/25/2019	Regular	0.00	1,087.50	54358
03354	Custom Grading Inc	06/25/2019	Regular	0.00	951.98	54359
03548	Digital Deployment, Inc.	06/25/2019	Regular	0.00	400.00	54360
03723	Dimeo Family	06/25/2019	Regular	0.00	720.51	54361
03719	Dry Creek Conservancy	06/25/2019	Regular	0.00	1,271.87	54362
01554	Electrical Equipment Co	06/25/2019	Regular	0.00	11,077.84	54363
03725	Fidelity National Title Company	06/25/2019	Regular	0.00	44.57	54364
03091	Granite Bay Ace Hardware	06/25/2019	Regular	0.00	196.12	54365
01706	Graymont Western US Inc.	06/25/2019	Regular	0.00	6,386.38	54366
01733	Harris Industrial Gases	06/25/2019	Regular	0.00	654.07	54367
03717	Housing Group Fund	06/25/2019	Regular	0.00	485.09	54368
01778	IDEXX Distribution, Inc.	06/25/2019	Regular	0.00	580.73	54369
03383	Inferrera Construction Management Group, Inc.	06/25/2019	Regular	0.00	31,936.00	54370
01803	International Mailing Equipment, Inc.	06/25/2019	Regular	0.00	172.67	54371
01814	J. Fletcher Creamer & Son, Inc.	06/25/2019	Regular	0.00	373,301.63	54372
01819	Joel Richard Eichman	06/25/2019	Regular	0.00	271.70	54373
03300	Meyers Fozi, LLP	06/25/2019	Regular	0.00	350.00	54374
02093	NDS Solutions, Inc	06/25/2019	Regular	0.00	235.94	
02131	Office Depot, Inc.	06/25/2019	Regular	0.00	437.34	
02150	Pace Supply Corp	06/25/2019	Regular	0.00	2,085.41	
03234	Pierson, Andrew	06/25/2019	Regular	0.00	115.00	
02223	Rexel Inc (Platt - Rancho Cordova)	06/25/2019	Regular	0.00	169.77	
03644	Tully & Young, Inc.	06/25/2019	Regular	0.00	2,377.50	
02651	United Parcel Service Inc	06/25/2019	Regular	0.00	136.37	
		-	-			

Check Report

Date Range: 06/01/2019 - 06/30/2019

спеск керогс				Di Di	ate Kange: 06/01/20	19 - 06/30/2019
Vendor Number	Vendor Name	Payment Date	Payment Type	Discount Amount	Payment Amount	Number
01687	W. W. Grainger, Inc.	06/25/2019	Regular	0.00		54382
01267	CalPERS OPEB	06/28/2019	Regular	0.00	160,000.00	
03673	Carmichael Water District	06/28/2019	Regular	0.00	14,961.14	
01368	Citrus Heights Water District	06/28/2019	Regular	0.00	4,165.56	
01374	City of Sacramento - Department of Utilities	06/28/2019	Regular	0.00	206,319.55	
01601	Fair Oaks Water District	06/28/2019	Regular	0.00	2,387.44	
01039	American Family Life Assurance Company of Colu		Bank Draft	0.00	691.28	
01039	American Family Life Assurance Company of Colu		Bank Draft	0.00	691.28	
01641	Sun Life Assurance Company of Canada	06/01/2019	Bank Draft	0.00	9,952.53	
01235	BSK Associates	06/03/2019	EFT	0.00		406046
03221 03237	Chemtrade Chemicals Corporation GM Construction & Developers, Inc	06/03/2019 06/03/2019	EFT EFT	0.00 0.00	4,193.22 25,722.83	
03628		06/03/2019	EFT	0.00	1,010.54	
02581	Lees Automotive Repair Inc. The Ferguson Group, LLC	06/03/2019	EFT	0.00	-	406050
03387	WageWorks, Inc	06/03/2019	EFT	0.00		406050
01166	Badger Daylighting Corp	06/10/2019	EFT	0.00	2,478.64	
01521	DataProse, LLC	06/10/2019	EFT	0.00	9,234.78	
01486	WAPA - Department of Energy	06/10/2019	EFT	0.00	2,598.33	
03628	Lees Automotive Repair Inc.	06/10/2019	EFT	0.00	11,789.99	
03388	Maxim Crane Works, L.P.	06/10/2019	EFT	0.00		406056
02027	Mcmaster-Carr Supply Company	06/10/2019	EFT	0.00		406057
02286	Regional Water Authority	06/10/2019	EFT	0.00	3,929.00	
02162	Tobin, Pamela	06/10/2019	EFT	0.00		406059
03298	United Rentals (North America), Inc.	06/10/2019	EFT	0.00	656.40	406060
02730	Western Area Power Administration	06/10/2019	EFT	0.00	7,211.00	
03681	Allied Electronics Inc.	06/18/2019	EFT	0.00	898.36	406062
01232	Brower Mechanical, Inc.	06/18/2019	EFT	0.00	453.00	406063
01242	Bureau of Reclamation-MPR	06/18/2019	EFT	0.00	25,740.00	406064
01486	WAPA - Department of Energy	06/18/2019	EFT	0.00	2,119.02	406065
01611	Ferguson Enterprises, Inc	06/18/2019	EFT	0.00	627.00	406066
03593	Hanneman, Martin W	06/18/2019	EFT	0.00	253.96	406067
01741	HDR Engineering, Inc.	06/18/2019	EFT	0.00	16,966.07	406068
03703	Hilts Consulting Group, Inc.	06/18/2019	EFT	0.00	27,560.00	406069
01736	MailFinance Inc	06/18/2019	EFT	0.00	489.23	406070
02027	Mcmaster-Carr Supply Company	06/18/2019	EFT	0.00	708.60	406071
03220	Solenis LLP	06/18/2019	EFT	0.00	2,866.79	
02572	Thatcher Company of California, Inc.	06/18/2019	EFT	0.00	4,226.40	
03387	WageWorks, Inc	06/18/2019	EFT	0.00		406074
03711	Western Electrical Services, Inc.	06/18/2019	EFT	0.00	9,933.22	
01234	Bryce HR Consulting, Inc.	06/25/2019	EFT	0.00	2,465.00	
01235	BSK Associates	06/25/2019	EFT	0.00		406077
03221	Chemtrade Chemicals Corporation	06/25/2019	EFT	0.00	12,567.13	
01055	Divers, Alan Richard	06/25/2019	EFT	0.00	5,415.00	
03702	Flowline Contractors, Inc.	06/25/2019	EFT	0.00	130,692.34	
03237	GM Construction & Developers, Inc	06/25/2019	EFT	0.00	50,622.00	406081
01721 03687	Hach Company	06/25/2019 06/25/2019	EFT EFT	0.00 0.00		406082
01741	HD Supply Facilities Maintenance Ltd. HDR Engineering, Inc.	06/25/2019	EFT	0.00	6,482.38	
02158	Pacific Storage Company	06/25/2019	EFT	0.00		406085
02710	WageWorks, Inc	06/25/2019	EFT	0.00		406086
02730	Western Area Power Administration	06/25/2019	EFT	0.00	7,193.61	
03077	VALIC	06/14/2019	Bank Draft	0.00		0007810643
03077	VALIC	06/28/2019	Bank Draft	0.00	,	0007824257
03078	CalPERS Health	06/05/2019	Bank Draft	0.00	-	1001323796
03078	CalPERS Health	06/05/2019	Bank Draft	0.00	-	1001323796
03078	CalPERS Health	06/05/2019	Bank Draft	0.00	-	1001323796
03130	CalPERS Retirement	06/14/2019	Bank Draft	0.00		1001339863
01366	Citistreet/CalPERS 457	06/14/2019	Bank Draft	0.00		1001339867
03130	CalPERS Retirement	06/20/2019	Bank Draft	0.00		1001343505
03130	CalPERS Retirement	06/28/2019	Bank Draft	0.00	35,633.38	1001351008
01366	Citistreet/CalPERS 457	06/28/2019	Bank Draft	0.00		1001351038

Check Report

Date Range: 06/01/2019 - 06/30/2019

Vendor Number	Vendor Name	Payment Date	Payment Type	Discount Amount	Payment Amount	Number
03080	California State Disbursement Unit	06/13/2019	Bank Draft	0.00	370.61	PFE4SOL6663
03080	California State Disbursement Unit	06/28/2019	Bank Draft	0.00	370.61	VCOAY3D6657
03163	Economic Development Department	06/14/2019	Bank Draft	0.00	8,640.88	1-213-006-528
03163	Economic Development Department	06/14/2019	Bank Draft	0.00	841.59	1-213-006-528
03164	Internal Revenue Service	06/14/2019	Bank Draft	0.00	50,252.26	2709565839760
03164	Internal Revenue Service	06/14/2019	Bank Draft	0.00	3,581.95	2709565839760
03164	Internal Revenue Service	06/28/2019	Bank Draft	0.00	541.21	2709579900949
03164	Internal Revenue Service	06/28/2019	Bank Draft	0.00	48,632.59	2709579900949

Bank Code APBNK Summary

Payment Type	Payable Count	Payment Count	Discount	Payment
Regular Checks	173	109	0.00	1,060,305.34
Manual Checks	0	0	0.00	0.00
Voided Checks	0	12	0.00	-540.62
Bank Drafts	21	21	0.00	334,374.62
EFT's	79	42	0.00	379,886.33
-	273	184	0.00	1,774,025.67

All Bank Codes Check Summary

Payment Type	Payable Count	Payment Count	Discount	Payment
Regular Checks	173	109	0.00	1,060,305.34
Manual Checks	0	0	0.00	0.00
Voided Checks	0	12	0.00	-540.62
Bank Drafts	21	21	0.00	334,374.62
EFT's	79	42	0.00	379,886.33
	273	184	0.00	1,774,025.67

Fund Summary

Fund	Name	Period	Amount
999	INTERCOMPANY	6/2019	1,774,025.67
			1,774,025.67

San Juan Water District, CA



Vendor History Report

By Vendor Name

Posting Date Range 07/01/2018 - 06/30/2019

Payment Date Range -

Payable Number	Description		Post Date	1099 Payment Number	Payment Date	Amount	Shipping	Тах	Discount	Net	Payment
Item Description	Units	Price	Amount	Account Number	Account Name	Dist /	Amount				
Vendor Set: 01 - Vendor Set 01											
02556 - Costa, Ted				54422	F / C / 2010	1,113.44	0.00	0.00	0.00	1,113.44	1,113.44
Exp Reimb 04-2019	Mileage Reimburser			54138	5/6/2019	109.96	0.00	0.00	0.00	109.96	109.96
Mileage Reimbursemen	ot 0.00	0.00	109.96	010-010-52110	Training - Meetings, Education		54.98				
				050-010-52110	Training - Meetings, Education		54.98				
Exp Reimb 05-2019	Mileage & Expense R			54316	6/18/2019	428.61	0.00	0.00	0.00	428.61	428.61
Mileage & Expense Reir	nł 0.00	0.00	428.61	010-010-52110	Training - Meetings, Education		214.30				
				050-010-52110	Training - Meetings, Education	on & Trai	214.31				
Exp Reimb 11-2018	ACWA Fall Conf Expe	nse Reimburse	ment 11-11/30/2018	53619	12/17/2018	574.87	0.00	0.00	0.00	574.87	574.87
ACWA Fall Conf Expense	el 0.00	0.00	574.87	010-010-52110	Training - Meetings, Education	on & Trai	287.44				
				050-010-52110	Training - Meetings, Education	on & Trai	287.43				
01916 - Miller, Ken						1,788.51	0.00	0.00	0.00	1,788.51	1,788.51
Exp Reimb 08-2018	Exp Reimb 08-2018-N	Vileage PCWA	2x2 Meet 8/31/2018	53205	9/10/2018	16.90	0.00	0.00	0.00	16.90	16.90
Exp Reimb 08-2018-Mil	•	0.00	16.90	010-010-52110	Training - Meetings, Education	on & Trai	15.21				
-				050-010-52110	Training - Meetings, Education	on & Trai	1.69				
Exp Reimb 10-2018	Mileage Reimbursem	nent -SGA 20th	Annivers: 10/18/2018	53478	11/13/2018	13.63	0.00	0.00	0.00	13.63	13.63
Mileage Reimbursemen	nt 0.00	0.00	13.63	010-010-52110	Training - Meetings, Education	on & Trai	6.82				
				050-010-52110	Training - Meetings, Educati	on & Trai	6.81				
Exp Reimb 11-2018	ACWA Fall Conference	ce Exp Reimb 1	1-2018 11/30/2018	53599	12/10/2018	1,757.98	0.00	0.00	0.00	1,757.98	1,757.98
ACWA Fall Conference I		0.00	1,757.98	010-010-52110	Training - Meetings, Education	on & Trai	878.99				
				050-010-52110	Training - Meetings, Education	on & Trai	878.99				
03092 - Rich, Dan						849.79	0.00	0.00	0.00	849.79	849.79
Exp Reimb 05-2019	Expense Reimbursen	nent-ACWA Snr	ing Conf 15/31/2019	54453	7/15/2019	621.09	0.00	0.00	0.00	621.09	621.09
Expense Reimbursemer	•	0.00	621.09	010-010-52110	Training - Meetings, Education		310.54	0.00	0.00	021.05	021.05
		0.00	021.05	050-010-52110	Training - Meetings, Education		310.55				
Eve Beimb 00 2018	Miloago Doimh EE DI	20	9/30/2018	53350	10/15/2018	6.00	0.00	0.00	0.00	6.00	6.00
Exp Reimb 09-2018 Mileage Reimb-EE BBQ	Mileage Reimb-EE BE 0.00	0.00	6.00	010-010-52110	Training - Meetings, Education		3.00	0.00	0.00	6.00	6.00
Willeage Keittib-EL DDQ	0.00	0.00	0.00	050-010-52110	Training - Meetings, Education		3.00				
Exp Reimb 10-2018	Mileage Reimbursem				11/13/2018	9.27	0.00	0.00	0.00	9.27	9.27
Mileage Reimbursemen	nt- 0.00	0.00	9.27	010-010-52110	Training - Meetings, Education		4.64				
				050-010-52110	Training - Meetings, Education		4.63				
Exp Reimb 11-2018	ACWA Fall Conference	ce Expense Reir	mb 11-20:11/30/2018	53633	12/17/2018	213.43	0.00	0.00	0.00	213.43	213.43

Vendor History Report

Posting Date Range 07/01/2018 - 06/30/2019

endor history keport									POSIIIE	Date Range	57/01/2018-0	50/ 50/ 201
Payable Number	Description		Post Date	1099	Payment Number	Payment Date	Amount	Shipping	Тах	Discount	Net	Paymer
Item Description	Units	Price	Amount	Account Nu	mber	Account Name	Dist	Amount				
ACWA Fall Conference	Ex 0.00	0.00	213.43	010-010-521 050-010-521		Training - Meetings, Educat Training - Meetings, Educat		106.72 106.71				
2162 - Tobin, Pamela							1,652.58	0.00	0.00	0.00	1,652.58	1,652.5
Exp Reimb 01-2019	Mileage Reimburse	ment-Various Mee	etings 1/31/2019		405847	2/11/2019	160.70	0.00	0.00	0.00	160.70	160.7
Mileage Reimbursemer	nt- 0.00	0.00	160.70	010-010-521 050-010-521		Training - Meetings, Educat Training - Meetings, Educat		80.35 80.35				
Exp Reimb 02-2019	Exp Reimb-ACWA C	onf & Mileage Var	rious Me2/28/2019		405900	3/11/2019	286.72	0.00	0.00	0.00	286.72	286.7
Exp Reimb-ACWA Conf	& 0.00	0.00	286.72	010-010-521 050-010-521		Training - Meetings, Educat Training - Meetings, Educat		143.36 143.36				
Exp Reimb 03-2019	Mileage & Parking-	Various Meetings	3/31/2019		405949	4/8/2019	68.50	0.00	0.00	0.00	68.50	68.5
Mileage & Parking-Vari	ou 0.00	0.00	68.50	010-010-521	110	Training - Meetings, Educat	tion & Trai	34.25				
				050-010-521	110	Training - Meetings, Educat	tion & Trai	34.25				
Exp Reimb 05-2019	Mileage Reimburse	ment-Various Mee	etings 4/24/2019		406059	6/10/2019	35.96	0.00	0.00	0.00	35.96	35.9
Mileage Reimbursemer	-	0.00	35.96	010-010-521		Training - Meetings, Educat	tion & Trai	17.98				
				050-010-521		Training - Meetings, Educat		17.98				
Exp Reimb 05-2019 #2	Mileage & Parking -	Various Meetings	5/30/2019		406059	6/10/2019	344.44	0.00	0.00	0.00	344.44	344.
Mileage & Parking - Var		0.00	344.44	010-010-521		Training - Meetings, Educat		172.22				• • • •
5 5				050-010-521	110	Training - Meetings, Educat		172.22				
Exp Reimb 06-2019	Mileage Expense Re	eimbursement-Var	rious Me6/30/2019		406127	7/8/2019	13.34	0.00	0.00	0.00	13.34	13.3
Mileage Expense Reimb	ou 0.00	0.00	13.34	010-010-521	110	Training - Meetings, Educat	tion & Trai	6.67				
				050-010-521	110	Training - Meetings, Educat	tion & Trai	6.67				
Exp Reimb 07-2018	Mileage Exp Reimb-	-Various Meetings	& ACW/7/30/2018		405547	8/7/2018	105.75	0.00	0.00	0.00	105.75	105.
Mileage Exp Reimb-Var	io 0.00	0.00	105.75	010-010-521	110	Training - Meetings, Educat	tion & Trai	52.88				
				050-010-521	110	Training - Meetings, Educat	tion & Trai	52.87				
Exp Reimb 08-2018	Mileage Expense Re	eimbursement-Var	rious Me8/31/2018		405608	9/10/2018	38.70	0.00	0.00	0.00	38.70	38.
Mileage Expense Reimb	ou 0.00	0.00	38.70	010-010-521	110	Training - Meetings, Educat	tion & Trai	19.35				
				050-010-521	110	Training - Meetings, Educat	tion & Trai	19.35				
Exp Reimb 09-2018	Mileage & Exp Reim	nb-Various Meetin	gs 9/30/2018		405667	10/15/2018	173.33	0.00	0.00	0.00	173.33	173.
Mileage & Exp Reimb-V	'ar 0.00	0.00	173.33	010-010-521	110	Training - Meetings, Educat	tion & Trai	86.66				
				050-010-521	110	Training - Meetings, Educat	tion & Trai	86.67				
Exp Reimb 10-2018	Mileage Reimburse	ment-Various Mee	etings 10/26/2018	3	405718	11/13/2018	83.93	0.00	0.00	0.00	83.93	83.9
Mileage Reimbursemer	nt- 0.00	0.00	83.93	010-010-521	110	Training - Meetings, Educat	tion & Trai	41.97				
				050-010-521	110	Training - Meetings, Educat	tion & Trai	41.96				
Exp Reimb 11-2018	ACWA Fall Conferer	nce Expense Reim	bursem (11/30/2018	3	405758	12/10/2018	321.59	0.00	0.00	0.00	321.59	321.
ACWA Fall Conference		0.00	321.59	010-010-521		Training - Meetings, Educat		160.80				
				050-010-521	110	Training - Meetings, Educat		160.79				
Exp Reimb 12-2018	Mileage Reimburse	ment Various Mee	etings 1212/26/2018	3	405803	1/15/2019	19.62	0.00	0.00	0.00	19.62	19.6
•	5		- · ·									

Vendor History Report

Posting Date Range 07/01/2018 - 06/30/2019

Payable Number	Description		Post Date	1099 Payment N	Number Pa	yment Date	Amount	Shipping	Тах	Discount	Net	Payment
Item Description	Units	Price	Amount	Account Number	Account	Name	Dist A	mount				
Mileage Reimbursemer	nt 0.00	0.00	19.62	010-010-52110	Training	- Meetings, Educati	on & Trai	9.81				
				050-010-52110	Training	 Meetings, Educati 	on & Trai	9.81				
				Vend	lors: (4) Total 01	- Vendor Set 01:	5,404.32	0.00	0.00	0.00	5,404.32	5,404.32
					Vendors: (4)	Report Total:	5,404.32	0.00	0.00	0.00	5,404.32	5,404.32



Pay Code Report

Summary By Employee 7/1/2018 - 6/30/2019

Payroll Set: 01-San Juan Water District

Employee Number	Employee Name	Pay Code	# of Payments	Units	Pay Amount
0690	Costa,Ted	Reg - Regular Hours	12	60.00	7,500.00
			0690 - Costa Total:	60.00	7,500.00
1028	Hanneman, Martin W	Reg - Regular Hours	12	51.00	6,375.00
			1028 - Hanneman Total:	51.00	6,375.00
<u>0670</u>	Miller,Ken	Reg - Regular Hours	12	44.00	5,500.00
			0670 - Miller Total:	44.00	5,500.00
1003	Rich, Daniel T	Reg - Regular Hours	12	38.00	4,750.00
			1003 - Rich Total:	38.00	4,750.00
0650	Tobin,Pamela	Reg - Regular Hours	12	83.00	10,375.00
			0650 - Tobin Total:	83.00	10,375.00
			Report Total:	276.00	34,500.00



Payroll Set: 01-San Juan Water District

Pay Code Report

Account Summary 7/1/2018 - 6/30/2019

Account	Account Description		Units	Pay Amount
010-010-58110	Director - Stipend		138.00	17,250.00
		010 - WHOLESALE Total:	138.00	17,250.00
<u>050-010-58110</u>	Director - Stipend		138.00	17,250.00
		050 - RETAIL Total:	138.00	17,250.00
		Report Total:	276.00	34,500.00



Payroll Set: 01-San Juan Water District

Pay Code Re	eport
-------------	-------

Pay Code Summary 7/1/2018 - 6/30/2019

Pay Code	Description	# of Payments	Units	Pay Amount
Reg	Regular Hours	60	276.00	34,500.00
		Report Total:	276.00	34,500.00

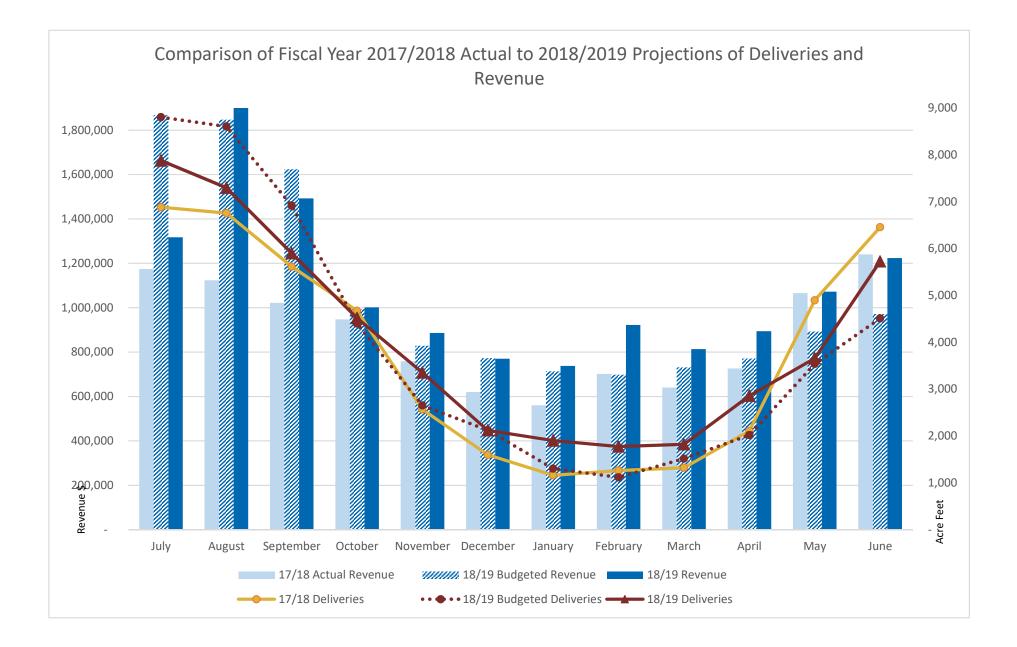
2018/19 Actual Deliveries and Revenue - By Wholesale Customer Agency

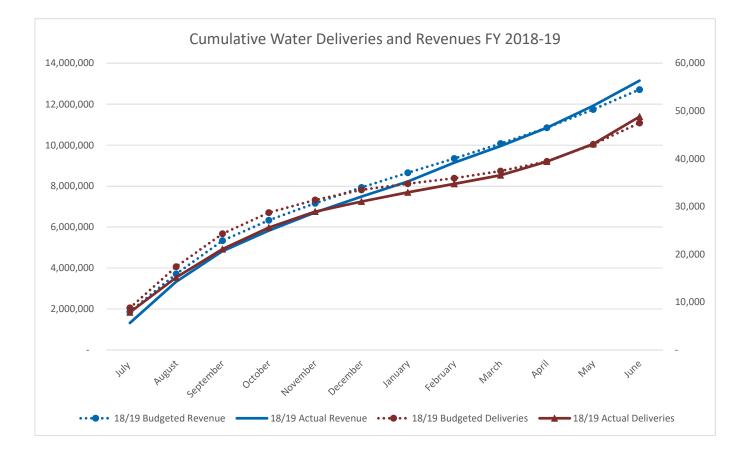
				July 2018 - Ju	une 2019		
	Budgeted	Budgeted	Actual	Actual			
	Deliveries	Revenue	Deliveries	Revenue	Delivery Variance	Revenue V	ariance
San Juan Retail	11,700	\$ 3,060,820	10,864	\$ 2,992,981	(836.07) -7.1%	\$ (67,839)	-2.2%
Citrus Heights Water District	10,660	\$ 3,072,470	9,734	\$ 2,997,338	(925.96) -8.7%	\$ (75,132)	-2.4%
Fair Oaks Water District	7,526	\$ 2,203,954	6,394	\$ 2,112,128	(1,131.70) - 15.0%	\$ (91,826)	-4.2%
Orange Vale Water Co.	3,920	\$ 1,039,745	3,822	\$ 1,031,804	(97.86) -2.5%	\$ (7,940)	-0.8%
City of Folsom	1,150	\$ 302,437	1,080	\$ 296,787	(69.63) -6.1%	\$ (5,650)	-1.9%
Granite Bay Golf Course	300	\$ 12,969	250	\$ 10,632	(50.50) -16.8%	\$ (2,337)	-18.0%
Sac Suburban Water District	8,400	\$ 1,482,516	13,605	\$ 2,484,158	5,204.89 62.0%	\$ 1,001,642	67.6%
Water Transfer	3,840	\$ 1,536,000	3,050	\$ 1,220,008	(789.98) - 20.6%	\$ (315,992)	-20.6%
TOTAL	47,496	\$ 12,710,911	48,799	\$ 13,145,836	1,303.19 2.7%	\$ 434,926	3.4%

Budgeted Deliveries	47,496.00
Actual Deliveries	48,799.19
Difference	1,303.19
	2.7%
Budgeted Water Sale Revenue	\$ 12,710,911
Actual Water Sale Revenue	\$ 13,145,836
Difference	\$ 434,926
	3.4%

Conculsion:

All regular wholesale customer agencies took less water during the year than anticipated in the budget. However, Sacramento Suburban Water District took 62% more than anticipated, more than offsetting the negative variance. Due to issues with wells, both Citrus Heights and Fair Oaks were unable to pump the expected amount of groundwater in July, resulting in less surface water being transferred. Overall, deliveries for the year were 2.7% greater than anticipated in the budget.





STAFF REPORT

To: Board of Directors

From: Paul Helliker, General Manager

Date: August 28, 2019

Subject: General Manager's Monthly Report (July)

RECOMMENDED ACTION

For information only, no action requested.

TREATMENT PLANT OPERATIONS

Water Production for July

ltem	2019	2018	Difference
Monthly Production AF	6,896.36	7,203.28	-4.3%
Daily Average MG	72.49	75.72	-4.3%
Annual Production AF	25,559.81	25,151.62	1.6%

Water Turbidity

ltem	July 2019	June 2019	Difference
Raw Water Turbidity NTU	1.48	1.68	-12%
Treated Water Turbidity NTU	0.023	0.024	-4%
Monthly Turbidity Percentage Reduction	98.46%	98.57%	

Folsom Lake Reservoir Storage Level AF*

ltem	2019	2018	Difference
Lake Volume AF	916,791	836,113	10%

AF – Acre Feet

MG – Million Gallons

NTU – Nephelometric Turbidity Unit

* Total Reservoir Capacity: 977,000 AF

Other Items of Interest:

- Added to 11.4 tons of anthracite filter media to filters
- Rebuilt East Chlorine Room pressure check unit
- Performed annual filtrate pump services
- Replaced control room HVAC's failed coil
- Re-plumb maintenance room closet waterline for Facilities Needs Assessment compliance
- Perform annual asset review
- Perform annual crane/hoist inspections

SYSTEM OPERATIONS

Distribution Operations:

Item	July 2019	June 2019	Difference
Leaks and Repairs	8	7	+1
Mains Flushed	34	113	-79
Valves Exercised	49	76	-27
Back Flows Tested	32	32	0
Customer Service Calls	60	56	+4

Distribution System Water Quality:

Water Quality Samples Taken	# Failed Samples	Supporting Information
40 Lab	0	
17 In-House	0	

Other Items of Interest:

• None

CUSTOMER SERVICE ACTIVITIES

Billing Information for Month of July

Total Number of	Total Number of	Total Number of Shut-	Total Number of
Bills Issued	Reminders Mailed	off Notices Delivered	Disconnections
5461	668	225	18

Water Efficiency Activities

Water Waste	Number of Customers	Number of	Number of Meters
Complaints	Contacted for High Usage	Rebates	Tested/Repaired
Received	(potential leaks)	Processed	(non-reads)
12	81	16	22

Other Activities

- The revised Meter Box Clearance requirements became effective July 26. An informational graphic was designed to be sent with the initial letter to offer further clarification on requirements.
- The Regional Water Authority used the District's WEL Garden as the backdrop to an Ask The Expert Video with Marlene Simon.

Project Title	Description	Status	Issues / Notes
Ali Minor Subdivision	3-Lot Subdivision (7911 Hazel Ave)	Approved for Construction	Under Construction
Barton Ranch	10-Lot Subdivision (8190 Barton Rd)	In Construction	Nearing completion. Water done, except for Punchlist items,
Chula Acres	4-Lot Minor Subdivision (8149 Excelsior Ave)	Approved for Construction	Planning for 2019 const.
Colinas Estates	10-Lot Subdivision (8137 Joe Rodgers)	In Construction	Nearing Completion. Water is done.
Eureka at GB (former Micherra Place Proj.)	28 Condominium Units (SW Cor. Eureka & AFR)	Approved for Construction	Planning for 2019 const. start.
GB Memory Care	Commercial Business (6400 Douglas Blvd)	In Design Review	Planning for 2019 const. start
Greyhawk III	44 high-density & 28 SFR lots (NE Cor. Eureka & SCB)	In Design Review	Planning for 2019 const. start
Wellquest Senior Living (prior Ovation)	Commercial Business (114-Unit 2-story Assisted Living Facility; 9747 Sierra College Blvd.)	Approved for Construction	Under construction.
Placer County Retirement Residence	Commercial Business (145-Unit Multi-story Assisted Living Facility; 3865 Old Auburn Rd)	In Design Review	Planning for 2019 const. start
Pond View	Commercial Business (5620 5630 5640 Douglas Blvd)	Approved for Construction	Planning to begin const in 2019
SPFD Station 15	Fire Station Bldg Improvements, with water service upgrades	In Construction	Nearing completion. Water done.
Quarry Ridge Prof. Office Park	Comm Business (4 parcels to develop 4 gen/med office Bldgs; NE Corner of Douglas and Berg)	In Design Review	Planning to begin const in 2019
Rancho Del Oro	89 Lot Subdivision (Olive Ranch & Cavitt Stallman)	Will need re- approval for Construction	On hold pending County and Envr Approvals. Requesting County extension.
Self Parcel Split (3600 & 3630 Allison Ave)	4 Lot Minor Subdivision (on a new street "Laura Lane", off Allison Dr.)	In Construction	Under Construction, nearing completion
The Park at Granite Bay	56 lot Subdivision (SCB south of Annabelle)	Approved for Construction	Mass grading done. Re-start in 2019.
The Residences at GB	4-Lot Minor Subdivision (NW Cor. Barton & E RsvI Pkwy)	In Design Review	
Ventura of GB	33-Lot Subdivision (6832 Eureka Rd)	In Design Review	
Whitehawk I	24-Lot Subdivision (Douglas, west of Barton)	In Design Review	Planning Dept review underway
Whitehawk II	56-Lot Subdivision (Douglas, west of Barton)	In Design Review	Planning Dept review underway. Likely to build before Whitehawk I.

ENGINEERING - NEW URBAN DEVELOPMENTS (SJWD Retail Service Area)

ENGINEERING - CAPITAL PROJECTS

Status Update for Current Retail Projects

Project Title	Description	Status	Issues / Notes
Retail Master Plan Update	Update the 2005/7 Retail Master Plan	RFP issued. Soon to begin work.	
Bacon BPS HVAC Improvements	Install HVAC to provide climate conditions for controls and instrumentation	Under construction.	
SCADA Radio Replacmets – North Phase	Replace outdated 900 MHz radios with 173 MHz equipment	Under Construction	
GIS Implementation	Update the aged GIS with new software and integrate with the CMMS and FIS/CIS systems	Under Implementation	
Spahn Ranch Rd. Main Extension	Install new pipeline; provides looped distribution network	In Design Phase	Working with property owner for easement
Cavitt Stallman 12" (Mystery Cr to Oak Pines)	Install new pipeline on Cavitt Stallman between Mystery Creek Ln and Oak Pines Ln.	In Design	Construction in FY 19/20
Woodminister Services Replacements	Replace 18 aged services	In Design	Construction in FY 19/20
Kokila (SJWD/PCWA) 12- Inch Intertie Pipeline	Interconnection with PCWA	In Design	Working with RWA on Grant Funding
Canyon Falls Village PRS Replacement	Rehabilitation of an existing Pressure Reducing Station (PRV) located near the intersection of Canyon Falls Drive and Santa Juanita Ave.	In Construction	
Douglas PRS ("Grosvenor PRS")	Rehabilitation of an existing Pressure Reducing Station (PRV) located on Douglas near Grosvenor	In Construction	
Eastridge Dr CV Station	Design and construct CV station between Sierra and Gravity Zones. Needed to supply 3,125-gpm fire flow for the Wellquest project on SCB	Bids received. Ready to begin construction	
UGB & LGB Low Flow Pumps and LGB/CP MOV	Installation of two new low flow pumps, one each at the Lower and Upper Granite Bay pump stations	In Design. Pumps are being pre- purchased	Installation and commission in FY 19/20

Project Title	Description	Status (% Complete)	Issues/ Notes
WTP Thickeners Lining	Clean, repair and line the interior walls and floor of the three thickeners to eliminate leakage and protect the concrete and reinforcing from damage	In Design. Bidding in FY 19/20.	
WTP Filters Improvements	R&R Filter Materials, nozzles, and resurface spalled filter floor and wall areas	In Design	
FO-40 T-Main Relining	Relining of the existing ±11,000 foot long steel pipeline	Construction completed	Completing punchlist items.
Hinkle Liner & Cover Repl'mt	Replace both the hypalon cover and liner	Pre-design completed. Going into Design Phase. Planning to operate WTP without Hinkle.	Applying for SRF funding
Lime System Improvements	Improvements for the WTP's lime system control and feeder system	In Design	
WTP On-Site Residuals Management Improvement Project	Management of the WTP residuals disposal area and improvements needed to meet regulatory requirements.	In Design Phase.	Const in FY 19/20

Status Update for Current Wholesale Projects

SAFETY & REGULATORY TRAINING – July 2019

Training Course	Staff
Updated Heat Illness Prevention	FS and WTP
Snake Handling Policy	FS, CS, Finance and WTP
Lockout/Tagout - Update	Managers and Supervisors (Leads &
	Chiefs)
Confined Space Entry Review	FS and WTP

FINANCE/BUDGET

See attached

Wholesale Operating Income Statement



San Juan Water District, CA

For Fiscal: 2019-2020 Period Ending: 07/31/2019

Account	Original Total Budget	Current Total Budget	MTD Activity	YTD Activity	Budget Remaining
Fund: 010 - WHOLESALE					
Revenue					
41000 - Water Sales	11,157,700.00	11,157,700.00	1,761,206.00	1,761,206.00	9,396,494.00
43000 - Rebate	1,500.00	1,500.00	0.00	0.00	1,500.00
45000 - Other Operating Revenue	0.00	0.00	43.72	43.72	-43.72
49000 - Other Non-Operating Revenue	144,600.00	144,600.00	0.00	0.00	144,600.00
Revenue Total:	11,303,800.00	11,303,800.00	1,761,249.72	1,761,249.72	9,542,550.28
Expense					
51000 - Salaries and Benefits	3,712,900.00	3,712,900.00	281,631.41	281,631.41	3,431,268.59
52000 - Debt Service Expense	928,000.00	928,000.00	0.00	0.00	928,000.00
53000 - Source of Supply	1,045,900.00	1,045,900.00	201,214.74	201,214.74	844,685.26
54000 - Professional Services	735,800.00	735,800.00	14,294.43	14,294.43	721,505.57
55000 - Maintenance	547,300.00	547,300.00	35,576.00	35,576.00	511,724.00
56000 - Utilities	179,600.00	179,600.00	11,556.55	11,556.55	168,043.45
57000 - Materials and Supplies	604,600.00	604,600.00	60,364.83	60,364.83	544,235.17
58000 - Public Outreach	36,100.00	36,100.00	0.00	0.00	36,100.00
59000 - Other Operating Expenses	427,500.00	427,500.00	97,044.40	97,044.40	330,455.60
69000 - Other Non-Operating Expenses	1,600.00	1,600.00	0.00	0.00	1,600.00
69900 - Transfers Out	2,498,300.00	2,498,300.00	0.00	0.00	2,498,300.00
Expense Total:	10,717,600.00	10,717,600.00	701,682.36	701,682.36	10,015,917.64
Fund: 010 - WHOLESALE Surplus (Deficit):	586,200.00	586,200.00	1,059,567.36	1,059,567.36	-473,367.36
Total Surplus (Deficit):	586,200.00	586,200.00	1,059,567.36	1,059,567.36	

Fund Summary

Fund	Original Total Budget	Current Total Budget	MTD Activity	YTD Activity	Budget Remaining
010 - WHOLESALE	586,200.00	586,200.00	1,059,567.36	1,059,567.36	-473,367.36
Total Surplus (Deficit):	586,200.00	586,200.00	1,059,567.36	1,059,567.36	

SAN JUAN WATER INCE

1 8 5 4

Wholesale Capital Income Statement

Group Summary

For Fiscal: 2019-2020 Period Ending: 07/31/2019

Account	Original Total Budget	Current Total Budget	MTD Activity	YTD Activity	Budget Remaining
Fund: 011 - Wholesale Capital Outlay					
Revenue					
42000 - Taxes & Assessments	1,123,000.00	1,123,000.00	0.00	0.00	1,123,000.00
44000 - Connection Fees	100,000.00	100,000.00	6,544.00	6,544.00	93,456.00
44500 - Capital Contributions - Revenue	43,700.00	43,700.00	10,925.00	10,925.00	32,775.00
49000 - Other Non-Operating Revenue	145,000.00	145,000.00	0.00	0.00	145,000.00
49990 - Transfer In	2,498,300.00	2,498,300.00	0.00	0.00	2,498,300.00
Revenue Total:	3,910,000.00	3,910,000.00	17,469.00	17,469.00	3,892,531.00
Expense					
55000 - Maintenance	934,000.00	934,000.00	0.00	0.00	934,000.00
61000 - Capital Outlay	8,446,400.00	8,446,400.00	6,707.66	6,707.66	8,439,692.34
Expense Total:	9,380,400.00	9,380,400.00	6,707.66	6,707.66	9,373,692.34
Fund: 011 - Wholesale Capital Outlay Surplus (Deficit):	-5,470,400.00	-5,470,400.00	10,761.34	10,761.34	-5,481,161.34
Total Surplus (Deficit):	-5,470,400.00	-5,470,400.00	10,761.34	10,761.34	

Fund Summary

Fund	Original Total Budget	Current Total Budget	MTD Activity	YTD Activity	Budget Remaining
011 - Wholesale Capital Outlay	-5,470,400.00	-5,470,400.00	10,761.34	10,761.34	-5,481,161.34
Total Surplus (Deficit):	-5,470,400.00	-5,470,400.00	10,761.34	10,761.34	



SAN JUAN WATER

INCE

1 8 5 4

Retail Operating Income Statement

Group Summary

For Fiscal: 2019-2020 Period Ending: 07/31/2019

Total Surplus (Deficit):	535,700.00	535,700.00	-10,104.79	-10,104.79	
Fund: 050 - RETAIL Surplus (Deficit):	535,700.00	535,700.00	-10,104.79	-10,104.79	545,804.79
Expense Total:	12,381,300.00	12,381,300.00	1,166,675.49	1,166,675.49	11,214,624.51
69900 - Transfers Out	974,500.00	974,500.00	0.00	0.00	974,500.00
69000 - Other Non-Operating Expenses	1,500.00	1,500.00	0.00	0.00	1,500.00
59000 - Other Operating Expenses	584,200.00	584,200.00	54,868.70	54,868.70	529,331.30
58000 - Public Outreach	80,500.00	80,500.00	0.00	0.00	80,500.00
57000 - Materials and Supplies	334,200.00	334,200.00	12,916.21	12,916.21	321,283.79
56000 - Utilities	293,700.00	293,700.00	28,364.88	28,364.88	265,335.12
55000 - Maintenance	213,800.00	213,800.00	118,244.49	118,244.49	95,555.51
54000 - Professional Services	1,267,100.00	1,267,100.00	22,997.59	22,997.59	1,244,102.41
53000 - Source of Supply	3,075,500.00	3,075,500.00	543,826.00	543,826.00	2,531,674.00
52000 - Debt Service Expense	516,200.00	516,200.00	0.00	0.00	516,200.00
51000 - Salaries and Benefits	5,040,100.00	5,040,100.00	385,457.62	385,457.62	4,654,642.38
Expense					
Revenue Total:	12,917,000.00	12,917,000.00	1,156,570.70	1,156,570.70	11,760,429.30
49000 - Other Non-Operating Revenue	154,400.00	154,400.00	26,629.47	26,629.47	127,770.53
45000 - Other Operating Revenue	363,200.00	363,200.00	19,082.30	19,082.30	344,117.70
41000 - Water Sales	12,399,400.00	12,399,400.00	1,110,858.93	1,110,858.93	11,288,541.07
Revenue					
Fund: 050 - RETAIL					
Account	Original Total Budget	Current Total Budget	MTD Activity	YTD Activity	Budget Remaining
	.	. .			

Fund Summary

Fund	Original Total Budget	Current Total Budget	MTD Activity	YTD Activity	Budget Remaining
050 - RETAIL	535,700.00	535,700.00	-10,104.79	-10,104.79	545,804.79
Total Surplus (Deficit):	535,700.00	535,700.00	-10,104.79	-10,104.79	

Retail Capital Income Statement

Group Summary

For Fiscal: 2019-2020 Period Ending: 07/31/2019

Account	Original Total Budget	Current Total Budget	MTD Activity	YTD Activity	Budget Remaining
Fund: 055 - Retail Capital Outlay	Ū	C C			Ū
Revenue					
42000 - Taxes & Assessments	1,123,000.00	1,123,000.00	0.00	0.00	1,123,000.00
44000 - Connection Fees	100,000.00	100,000.00	49,790.00	49,790.00	50,210.00
49000 - Other Non-Operating Revenue	150,000.00	150,000.00	0.00	0.00	150,000.00
49990 - Transfer In	974,500.00	974,500.00	0.00	0.00	974,500.00
Revenue Total:	2,347,500.00	2,347,500.00	49,790.00	49,790.00	2,297,710.00
Expense					
54000 - Professional Services	308,000.00	308,000.00	0.00	0.00	308,000.00
55000 - Maintenance	0.00	0.00	112.00	112.00	-112.00
61000 - Capital Outlay	3,686,300.00	3,686,300.00	45,927.09	45,927.09	3,640,372.91
Expense Total:	3,994,300.00	3,994,300.00	46,039.09	46,039.09	3,948,260.91
Fund: 055 - Retail Capital Outlay Surplus (Deficit):	-1,646,800.00	-1,646,800.00	3,750.91	3,750.91	-1,650,550.91
Total Surplus (Deficit):	-1,646,800.00	-1,646,800.00	3,750.91	3,750.91	



Fund Summary

Fund	Original Total Budget	Current Total Budget	MTD Activity	YTD Activity	Budget Remaining
055 - Retail Capital Outlay	-1,646,800.00	-1,646,800.00	3,750.91	3,750.91	-1,650,550.91
Total Surplus (Deficit):	-1,646,800.00	-1,646,800.00	3,750.91	3,750.91	

Summary

Project Summary

rioject Summary						
Project Number	Project Name	Total Revenue	Total Expense	Revenue Over/ (Under) Expenses		
<u>171109</u>	GIS Assessment and Implementation	0.00	1,500.00	-1,500.00		
<u>191225</u>	SCADA Improvements - Radio North P	0.00	270.46	-270.46		
<u>191280</u>	Hinkle Reservoir Cover	0.00	3,346.96	-3,346.96		
<u>195210</u>	SCADA Radio Replacments North Phas	0.00	270.46	-270.46		
<u>195265</u>	Douglas Booster Pump Station Electric	0.00	5,444.94	-5,444.94		
<u>201108</u>	Admin Building Integrated Life Safety	0.00	297.14	-297.14		
<u>205129</u>	Bacon #1 VFD Replacement	0.00	1,990.02	-1,990.02		
	Project Totals:	0.00	13,119.98	-13,119.98		

Group Summary

	Group Summ	ary		Revenue Over/
Group		Total Revenue	Total Expense	(Under) Expenses
CIP - Asset		0.00	13,119.98	-13,119.98
	Group Totals:	0.00	13,119.98	-13,119.98

Type Summary

	i ype Summe	ar y		Revenue Over/
Туре		Total Revenue	Total Expense	(Under) Expenses
Engineering		0.00	9,502.56	-9,502.56
Water Treatment Plant		0.00	3,617.42	-3,617.42
	Type Totals:	0.00	13,119.98	-13,119.98

GL Account Summary

GL Account Summary								
GL Account Number	GL Account Name	Total Revenue	Total Expense	Revenue Over/ (Under) Expenses				
011-700-61140	Capital Outlay - Buildings & Im	0.00	148.57	148.57				
011-700-61155	Capital Outlay - Reservoirs & I	0.00	3,346.96	3,346.96				
011-700-61160	Capital Outlay - Equipment and	0.00	270.46	270.46				
011-700-61180	Capital Outlay - Software	0.00	375.00	375.00				
055-700-61135	Capital Outlay - Pump Stations	0.00	7,434.96	7,434.96				
055-700-61140	Capital Outlay - Buildings & Im	0.00	148.57	148.57				
055-700-61160	Capital Outlay - Equipment and	0.00	270.46	270.46				
055-700-61180	Capital Outlay - Software	0.00	1,125.00	1,125.00				
	GL Account Totals:	0.00	13,119.98	13,119.98				



Balance Sheet

Account Summary

As Of 07/31/2019

Account	010 - WHOLESALE	011 - Wholesale Capital Outlay	050 - RETAIL	055 - Retail Capital Outlay	Total
Asset					
Type: 1000 - Assets					
10010 - Cash and Investments	7,162,031.80	11,102,155.89	1,790,030.58	4,770,421.79	24,824,640.06
10510 - Accounts Receivable	2,238,931.72	48,133.90	266,573.72	45,839.12	2,599,478.46
11000 - Inventory	0.00	0.00	137,771.84	0.00	137,771.84
12000 - Prepaid Expense	103,144.85	0.00	39,685.04	0.00	142,829.89
14010 - Deferred Outflows	4,924,499.53	0.00	5,745,077.75	0.00	10,669,577.28
17010 - Capital Assets - Work in Progress	119,719.83	0.00	1,200,506.28	0.00	1,320,226.11
17150 - Capital Assets - Land Non-depreciable	98,212.00	0.00	166,272.00	0.00	264,484.00
17160 - Capital Assets - Land Improvements	814,105.59	0.00	83,970.80	0.00	898,076.39
17200 - Capital Assets - Pump Stations & Improvements	7,047,178.00	0.00	5,527,475.04	0.00	12,574,653.04
17300 - Capital Assets - Buildings & Improvements	1,296,460.92	0.00	55,440.68	0.00	1,351,901.60
17350 - Capital Assets - Water Treatement Plant & Imp	35,529,241.69	0.00	16,000.00	0.00	35,545,241.69
17400 - Capital Assets - Mains/Pipelines & Improvements	29,288,015.94	0.00	42,097,311.77	0.00	71,385,327.71
17500 - Capital Assets - Reservoirs & Improvements	2,876,930.81	0.00	2,492,421.90	0.00	5,369,352.71
17700 - Capital Assets - Equipment & Furniture	13,623,189.97	0.00	1,051,807.09	0.00	14,674,997.06
17750 - Capital Assets - Vehicles	316,440.00	0.00	510,886.87	0.00	827,326.87
17800 - Capital Assets - Software	447,653.38	0.00	403,200.40	0.00	850,853.78
17850 - Capital Assets - Intangible	666,196.00	0.00	0.00	0.00	666,196.00
17900 - Less Accumulated Depreciation	-35,623,074.98	0.00	-27,567,347.98	0.00	-63,190,422.96
Total Type 1000 - Assets:	70,928,877.05	11,150,289.79	34,017,083.78	4,816,260.91	120,912,511.53
Total Asset:	70,928,877.05	11,150,289.79	34,017,083.78	4,816,260.91	120,912,511.53
Liability					
Type: 1000 - Assets					
10510 - Accounts Receivable	0.00	0.00	92,925.01	0.00	92,925.01
Total Type 1000 - Assets:	0.00	0.00	92,925.01	0.00	92,925.01
Type: 2000 - Liabilities					
20010 - Accounts Payable	218,839.90	19,649.00	212,331.09	85,691.52	536,511.51
20100 - Retentions Payable	0.00	132,340.99	0.00	140,564.66	272,905.65
21200 - Salaries & Benefits Payable	32,589.14	0.00	52,379.58	0.00	84,968.72
21250 - Payroll Taxes Payable	0.01	0.00	-0.01	0.00	0.00
21300 - Compensated Absences	355,962.20	0.00	490,814.21	0.00	846,776.41
21500 - Premium on Issuance of Bonds Series 2017	1,935,590.64	0.00	1,077,976.74	0.00	3,013,567.38
21600 - OPEB Liability	1,868,077.67	0.00	2,435,346.48	0.00	4,303,424.15
21700 - Pension Liability	1,985,100.80	0.00	2,816,714.96	0.00	4,801,815.76

Balance Sheet

As Of 07/31/2019

A	010 - WHOLESALE	011 - Wholesale Capital Outlay	050 - RETAIL	055 - Retail Capital Outlay	T -4-1
Account		Capital Outlay		Capital Outlay	Total
22010 - Deferred Income	0.00	0.00	83,045.38	0.00	83,045.38
22050 - Deferred Inflows	1,448,541.04	0.00	1,934,601.33	0.00	3,383,142.37
24200 - 2012 Bonds Payable	6,244,443.50	0.00	3,390,556.50	0.00	9,635,000.00
24250 - Bonds Payable 2017 Refunding	15,753,600.00	0.00	8,861,400.00	0.00	24,615,000.00
Total Type 2000 - Liabilities:	29,842,744.90	151,989.99	21,355,166.26	226,256.18	51,576,157.33
Total Liability:	29,842,744.90	151,989.99	21,448,091.27	226,256.18	51,669,082.34
Equity					
Type: 3000 - Equity					
30100 - Investment in Capital Assets	33,105,804.95	0.00	13,014,612.39	0.00	46,120,417.34
30500 - Designated Reserves	6,920,759.84	10,987,538.46	-435,515.09	4,586,253.82	22,059,037.03
Total Type 3000 - Equity:	40,026,564.79	10,987,538.46	12,579,097.30	4,586,253.82	68,179,454.37
Total Total Beginning Equity:	40,026,564.79	10,987,538.46	12,579,097.30	4,586,253.82	68,179,454.37
Total Revenue	1,761,249.72	17,469.00	1,156,570.70	49,790.00	2,985,079.42
Total Expense	701,682.36	6,707.66	1,166,675.49	46,039.09	1,921,104.60
Revenues Over/Under Expenses	1,059,567.36	10,761.34	-10,104.79	3,750.91	1,063,974.82
Total Equity and Current Surplus (Deficit):	41,086,132.15	10,998,299.80	12,568,992.51	4,590,004.73	69,243,429.19
Total Liabilities, Equity and Current Surplus (Deficit):	70,928,877.05	11,150,289.79	34,017,083.78	4,816,260.91	120,912,511.53



Check Report

By Check Number

Date Range: 07/01/2019 - 07/31/2019

Vendor Number	Vendor Name	Payment Date	Payment Type	Discount Amount	Payment Amount	Number
Bank Code: APBNK-AP		07/26/2010	Danulau	0.00	27.00	52540
02556	Costa, Ted	07/26/2019	Regular	0.00	-37.06	
01041	Afman, Todd R	07/03/2019	Regular	0.00	974.49	
03406	Alpha Analytical Laboratories Inc. AT&T Mobility II LLC	07/03/2019	Regular	0.00	915.00	
01138 01182	Bartkiewicz, Kronick & Shanahan	07/03/2019 07/03/2019	Regular	0.00 0.00	18,181.33	54390 54201
02214	County of Placer Engineering & Surveying	07/03/2019	Regular	0.00	18,181.55	
03548		07/03/2019	Regular	0.00	400.00	
01554	Digital Deployment, Inc. Electrical Equipment Co	07/03/2019	Regular Regular	0.00	345.85	
03350	Firecode Safety Equipment, Inc.	07/03/2019	Regular	0.00	1,560.08	
01068	Glenn C. Walker	07/03/2019	Regular	0.00	1,024.40	
03091	Granite Bay Ace Hardware	07/03/2019	Regular	0.00	245.06	
01763	Holt of California	07/03/2019	Regular	0.00	479.49	
01778	IDEXX Distribution, Inc.	07/03/2019	Regular	0.00		54399
03533	M&C Bliss Enterprises Inc	07/03/2019	Regular	0.00		54400
02150	Pace Supply Corp	07/03/2019	Regular	0.00	1,287.00	
02223	Rexel Inc (Platt - Rancho Cordova)	07/03/2019	Regular	0.00	1,147.20	
02418	SECO Controls, LLC	07/03/2019	Regular	0.00	2,170.01	
02497	SWC, Inc.	07/03/2019	Regular	0.00	1,595.00	
02553	TDJE Incorporated	07/03/2019	Regular	0.00	880.00	
02766	Youngdahl Consulting Group, Inc.	07/03/2019	Regular	0.00	1,311.00	
03406	Alpha Analytical Laboratories Inc.	07/08/2019	Regular	0.00	1,338.00	
01073	Amarjeet Singh Garcha	07/08/2019	Regular	0.00	1,500.00	
03149	Burlingame Engineers	07/08/2019	Regular	0.00	106.53	
03345	Cessna, Chris	07/08/2019	Regular	0.00	271.82	
01372	City of Folsom	07/08/2019	Regular	0.00		54412
01378	Clark Pest Control of Stockton	07/08/2019	Regular	0.00	150.00	
01659	Gary Webb Trucking	07/08/2019	Regular	0.00	1,862.50	
03091	Granite Bay Ace Hardware	07/08/2019	Regular	0.00	287.41	
02567	Grant, Teri	07/08/2019	Regular	0.00		54416
01706	Graymont Western US Inc.	07/08/2019	Regular	0.00	12,796.96	
01768	Hopkins Technical Products, Inc.	07/08/2019	Regular	0.00	737.64	
01986	Maintenance Connection, Inc	07/08/2019	Regular	0.00	14,483.15	
02649	MUFG Union Bank, N.A.	07/08/2019	Regular	0.00	731,853.19	
02131	Office Depot, Inc.	07/08/2019	Regular	0.00	414.33	
02206	Placer County Clerk-Recorder-Registrar	07/08/2019	Regular	0.00	100.00	
02210	Placer County Water Agency	07/08/2019	Regular	0.00	72,625.00	54423
02223	Rexel Inc (Platt - Rancho Cordova)	07/08/2019	Regular	0.00	686.86	
02372	Sacramento County Clerk/Recorder	07/08/2019	Regular	0.00	40.00	54425
01411	SureWest Telephone	07/08/2019	Regular	0.00	1,615.01	54426
02651	United Parcel Service Inc	07/08/2019	Regular	0.00	138.14	54427
01687	W. W. Grainger, Inc.	07/08/2019	Regular	0.00	178.07	54428
03445	Zlotnick, Greg	07/08/2019	Regular	0.00	257.52	54429
03406	Alpha Analytical Laboratories Inc.	07/15/2019	Regular	0.00	423.00	54433
01073	Amarjeet Singh Garcha	07/15/2019	Regular	0.00	2,100.00	54434
03714	Caltrol Inc	07/15/2019	Regular	0.00	943.76	54435
01370	Citrus Heights Chamber of Commerce	07/15/2019	Regular	0.00	695.00	54436
03678	Corothers, Kurtis W	07/15/2019	Regular	0.00	123.98	54437
01423	County of Sacramento	07/15/2019	Regular	0.00	87.00	54438
01494	Dewey Services Inc.	07/15/2019	Regular	0.00	86.00	54439
03173	Foley, Jacqueline	07/15/2019	Regular	0.00	90.00	54440
01659	Gary Webb Trucking	07/15/2019	Regular	0.00	1,012.50	54441
01681	Golden State Flow Measurements, Inc.	07/15/2019	Regular	0.00	13,017.53	54442
03091	Granite Bay Ace Hardware	07/15/2019	Regular	0.00	24.10	54443
01733	Harris Industrial Gases	07/15/2019	Regular	0.00	20.42	54444

Check Report

Date Range: 07/01/2019 - 07/31/2019

Vendor Number	Vendor Name	Payment Date	Payment Type	Discount Amount	Payment Amount	Number
02024	MCI WORLDCOM	07/15/2019	Regular	0.00	129.69	54445
03692	MGT of America, LLC	07/15/2019	Regular	0.00	3,465.00	54446
02146	PG&E	07/15/2019	Regular	0.00	2,876.91	54447
	Void	07/15/2019	Regular	0.00	0.00	54448
02216	Placer County Public Works	07/15/2019	Regular	0.00	55.00	54449
02281	Ray A Morgan Company Inc	07/15/2019	Regular	0.00	229.40	54450
02283	Recology Auburn Placer	07/15/2019	Regular	0.00	643.47	54451
02293	RFI Enterprises, Inc	07/15/2019	Regular	0.00	51.34	54452
03092	Rich, Dan	07/15/2019	Regular	0.00	621.09	54453
02328	Rocklin Windustrial Co	07/15/2019	Regular	0.00	96.84	54454
02395	SAFETY KLEEN SYSTEMS INC.	07/15/2019	Regular	0.00	999.79	54455
02464	Signs in 1 Day, Inc	07/15/2019	Regular	0.00	2,720.90	54456
03337	Simon, Marlene	07/15/2019	Regular	0.00	250.00	54457
02580	The Eidam Corporation	07/15/2019	Regular	0.00	7,900.80	
02638	Tyler Technologies, Inc.	07/15/2019	Regular	0.00	7,241.25	
03637	Urban Futures Inc	07/15/2019	Regular	0.00	1,960.00	
02667	US Bank Corporate Payments Sys (CalCard)	07/15/2019	Regular	0.00	19,097.59	
02007	**Void**	07/15/2019	Regular	0.00	-	54462
	Void	07/15/2019	Regular	0.00		54463
	Void	07/15/2019	Regular	0.00		54464
	Void	07/15/2019	Regular	0.00		54465
	Void	07/15/2019	Regular	0.00		54465
	Void	07/15/2019	-	0.00		54467
	Void		Regular			
		07/15/2019	Regular	0.00		54468
	Void	07/15/2019	Regular	0.00		54469
00004	**Void**	07/15/2019	Regular	0.00		54470
03284	Vavrinek, Trine, Day & Co, LLP	07/15/2019	Regular	0.00	595.00	
02690	Verizon Wireless	07/15/2019	Regular	0.00	1,271.28	
02700	Viking Shred LLC	07/15/2019	Regular	0.00		54473
03406	Alpha Analytical Laboratories Inc.	07/22/2019	Regular	0.00	508.00	
01026	American River Ace Hardware, Inc.	07/22/2019	Regular	0.00	113.34	
01423	County of Sacramento	07/22/2019	Regular	0.00	696.00	
02516	Ehnat, Stephen	07/22/2019	Regular	0.00		54477
03350	Firecode Safety Equipment, Inc.	07/22/2019	Regular	0.00	241.11	
03091	Granite Bay Ace Hardware	07/22/2019	Regular	0.00	266.12	54479
01959	Les Schwab Tire Centers of California Inc	07/22/2019	Regular	0.00	440.47	54480
03300	Meyers Fozi, LLP	07/22/2019	Regular	0.00	575.00	54481
02131	Office Depot, Inc.	07/22/2019	Regular	0.00	868.67	54482
02150	Pace Supply Corp	07/22/2019	Regular	0.00	1,911.30	54483
02146	PG&E	07/22/2019	Regular	0.00	10.00	54484
02223	Rexel Inc (Platt - Rancho Cordova)	07/22/2019	Regular	0.00	107.09	54485
02459	Sierra Safety Company	07/22/2019	Regular	0.00	145.86	54486
02514	State Water Resources Control Board - SWRCB	07/22/2019	Regular	0.00	120.00	54487
01687	W. W. Grainger, Inc.	07/22/2019	Regular	0.00	29.47	54488
01041	Afman, Todd R	07/29/2019	Regular	0.00	542.50	54489
03406	Alpha Analytical Laboratories Inc.	07/29/2019	Regular	0.00	936.00	54490
01138	AT&T Mobility II LLC	07/29/2019	Regular	0.00	63.24	54491
01182	Bartkiewicz, Kronick & Shanahan	07/29/2019	Regular	0.00	19,045.65	54492
03706	Capra Environmental Services, Corp.	07/29/2019	Regular	0.00	5,850.00	54493
02556	Costa, Ted	07/29/2019	Regular	0.00	37.06	54494
03376	Del Paso Pipe & Steel Inc.	07/29/2019	Regular	0.00	297.14	54495
03548	Digital Deployment, Inc.	07/29/2019	Regular	0.00	400.00	54496
01068	Glenn C. Walker	07/29/2019	Regular	0.00	1,024.40	54497
01681	Golden State Flow Measurements, Inc.	07/29/2019	Regular	0.00	565.05	
03091	Granite Bay Ace Hardware	07/29/2019	Regular	0.00	105.23	
01733	Harris Industrial Gases	07/29/2019	Regular	0.00		54500
03679	L and D Landfill Limited Partnership	07/29/2019	Regular	0.00	10,807.92	
02022	Morgan, Daren P.	07/29/2019	Regular	0.00	427.42	
03724	Norcal Parts, LLC	07/29/2019	Regular	0.00	2,392.32	
02150	Pace Supply Corp	07/29/2019	Regular	0.00	202.70	
02210	Placer County Water Agency	07/29/2019	Regular	0.00	5,668.27	
-	,,		-0	0.00	-,	

Check Report

Date Range: 07/01/2019 - 07/31/2019

check hepoin				Da	ite Kange. 07/01/20	19-07/31/2
Vendor Number	Vendor Name	Payment Date	Payment Type	Discount Amount	Payment Amount	Number
03532	Quincy Engineering Inc	07/29/2019	Regular	0.00	14,924.00	
02223	Rexel Inc (Platt - Rancho Cordova)	07/29/2019	Regular	0.00	11,401.56	
02328	Rocklin Windustrial Co	07/29/2019	Regular	0.00		54508
02357	Sacramento Municipal Utility District (SMUD)	07/29/2019	Regular	0.00	16,568.33	
02452	Sierra National Construction, Inc.	07/29/2019	Regular	0.00	13,855.71	
02514	State Water Resources Control Board - SWRCB	07/29/2019	Regular	0.00		54511
02624	Trace Analytics LLC	07/29/2019	Regular	0.00	681.72	
01687	W. W. Grainger, Inc.	07/29/2019	Regular	0.00	105.89	
01641	Sun Life Assurance Company of Canada	07/02/2019	Bank Draft	0.00	9,960.27	
03681	Allied Electronics Inc.	07/03/2019	EFT	0.00	1,703.04	
01328	Association of California Water Agencies / Joint Pc		EFT	0.00	7,668.01	
01330	CDW Government LLC	07/03/2019	EFT	0.00		406090
03221	Chemtrade Chemicals Corporation	07/03/2019	EFT	0.00	8,316.65	
01574	Endress + Hauser, Inc.	07/03/2019	EFT	0.00	6,706.06	
01741	HDR Engineering, Inc.	07/03/2019	EFT	0.00 0.00	25,084.21	
03351 03628	Hiuga Diving Co Lees Automotive Repair Inc.	07/03/2019 07/03/2019	EFT EFT	0.00	14,800.00 2,121.61	
02367		07/03/2019	EFT	0.00	1,091.70	
02027	McClatchy Newspapers, Inc. Mcmaster-Carr Supply Company	07/03/2019	EFT	0.00		406090
01472	Mel Dawson, Inc.	07/03/2019	EFT	0.00	42.13	
02069	Motion Industries	07/03/2019	EFT	0.00		406098
03220	Solenis LLP	07/03/2019	EFT	0.00		406100
02572	Thatcher Company of California, Inc.	07/03/2019	EFT	0.00	4,226.40	
02581	The Ferguson Group, LLC	07/03/2019	EFT	0.00		406101
03298	United Rentals (North America), Inc.	07/03/2019	EFT	0.00		406102
03387	WageWorks, Inc	07/03/2019	EFT	0.00		406103
03221	Chemtrade Chemicals Corporation	07/08/2019	EFT	0.00	12,653.04	
01521	DataProse, LLC	07/08/2019	EFT	0.00	6,964.04	
01486	WAPA - Department of Energy	07/08/2019	EFT	0.00	2,598.33	
01574	Endress + Hauser, Inc.	07/08/2019	EFT	0.00	1,289.23	
03699	Enviromental System Research Institute, Inc.	07/08/2019	EFT	0.00	1,500.00	
03702	Flowline Contractors, Inc.	07/08/2019	EFT	0.00	7,447.05	
03237	GM Construction & Developers, Inc	07/08/2019	EFT	0.00	6,005.85	
03628	Lees Automotive Repair Inc.	07/08/2019	EFT	0.00	294.96	406124
02027	Mcmaster-Carr Supply Company	07/08/2019	EFT	0.00	299.75	406125
02572	Thatcher Company of California, Inc.	07/08/2019	EFT	0.00	4,226.40	406126
02162	Tobin, Pamela	07/08/2019	EFT	0.00	13.34	406127
03298	United Rentals (North America), Inc.	07/08/2019	EFT	0.00	656.40	406128
01898	Association of California Water Agencies / JPIA	07/15/2019	EFT	0.00	36,272.74	406129
	Void	07/15/2019	EFT	0.00	0.00	406130
01242	Bureau of Reclamation-MPR	07/15/2019	EFT	0.00	18,720.00	406131
03695	GHD Inc.	07/15/2019	EFT	0.00	4,906.00	406132
01741	HDR Engineering, Inc.	07/15/2019	EFT	0.00	728.01	406133
02367	McClatchy Newspapers, Inc.	07/15/2019	EFT	0.00	397.51	406134
03550	Netwrix Corporation	07/15/2019	EFT	0.00	844.50	406135
03026	PFM Asset Management	07/15/2019	EFT	0.00	949.51	406136
02275	Ramos Oil Recyclers Inc	07/15/2019	EFT	0.00	462.91	406137
02286	Regional Water Authority	07/15/2019	EFT	0.00	73,667.00	406138
03385	S.J. Electro Systems, Inc	07/15/2019	EFT	0.00	16,942.00	406139
02376	Sacramento Ground Water Authority	07/15/2019	EFT	0.00	10,100.00	
02531	SunPower Corporation, Systems	07/15/2019	EFT	0.00	20,078.31	
03387	WageWorks, Inc	07/15/2019	EFT	0.00		406142
01486	WAPA - Department of Energy	07/15/2019	EFT	0.00	2,124.02	
03700	Westin Technology Solutions, LLC	07/15/2019	EFT	0.00	12,138.44	
01235	BSK Associates	07/22/2019	EFT	0.00		406145
01521	DataProse, LLC	07/22/2019	EFT	0.00		406146
03712	DataRemote, Inc.	07/22/2019	EFT	0.00		406147
01611	Ferguson Enterprises, Inc	07/22/2019	EFT	0.00	4,030.00	
03535	McLaughlin, Stacey	07/22/2019	EFT	0.00	1,975.00	
02158	Pacific Storage Company	07/22/2019	EFT	0.00		406150
03377	RDO Construction Equipment Co.	07/22/2019	EFT	0.00	3/1.08	406151

Check Report

Date Range: 07/01/2019 - 07/31/2019

				-	ate nanger er, e_, _e	
Vendor Number	Vendor Name	Payment Date	Payment Type	Discount Amount	Payment Amount	Number
02286	Regional Water Authority	07/22/2019	EFT	0.00	40,246.00	406152
03403	TESSCO Technologies, Incorporated	07/22/2019	EFT	0.00	2,785.93	406153
02572	Thatcher Company of California, Inc.	07/22/2019	EFT	0.00	4,594.80	406154
02710	WageWorks, Inc	07/22/2019	EFT	0.00	86.00	406155
01328	Association of California Water Agencies / Joint Pc	07/29/2019	EFT	0.00	7,317.57	406156
01235	BSK Associates	07/29/2019	EFT	0.00	56.00	406157
03221	Chemtrade Chemicals Corporation	07/29/2019	EFT	0.00	14,344.74	406158
03237	GM Construction & Developers, Inc	07/29/2019	EFT	0.00	43,313.00	406159
01917	Kennedy/Jenks Consultants, Inc.	07/29/2019	EFT	0.00	11,427.50	406160
02027	Mcmaster-Carr Supply Company	07/29/2019	EFT	0.00	151.08	406161
03377	RDO Construction Equipment Co.	07/29/2019	EFT	0.00	89.98	406162
03220	Solenis LLP	07/29/2019	EFT	0.00	4,594.59	406163
02581	The Ferguson Group, LLC	07/29/2019	EFT	0.00	115.26	406164
03298	United Rentals (North America), Inc.	07/29/2019	EFT	0.00	982.64	406165
03412	Virtual Graffiti, Inc.	07/29/2019	EFT	0.00	9,040.77	406166
03387	WageWorks, Inc	07/29/2019	EFT	0.00	259.15	406167
03077	VALIC	07/12/2019	Bank Draft	0.00	8,860.00	0007835710
03077	VALIC	07/12/2019	Bank Draft	0.00	4,495.88	0007835710
03077	VALIC	07/26/2019	Bank Draft	0.00	4,495.88	0007847079
03078	CalPERS Health	07/05/2019	Bank Draft	0.00	42,396.24	1001355181
03078	CalPERS Health	07/05/2019	Bank Draft	0.00	42,924.86	1001355181
03078	CalPERS Health	07/05/2019	Bank Draft	0.00	36,986.79	1001355181
03130	CalPERS Retirement	07/12/2019	Bank Draft	0.00	35,912.46	1001360983
01366	Citistreet/CalPERS 457	07/12/2019	Bank Draft	0.00	3,648.13	1001360987
03130	CalPERS Retirement	07/18/2019	Bank Draft	0.00	177,050.00	1001365487
03130	CalPERS Retirement	07/18/2019	Bank Draft	0.00	6,801.00	1001365488
03130	CalPERS Retirement	07/18/2019	Bank Draft	0.00	4,558.00	1001365489
03130	CalPERS Retirement	07/26/2019	Bank Draft	0.00	35,965.25	1001371829
01366	Citistreet/CalPERS 457	07/26/2019	Bank Draft	0.00	3,660.23	1001371836
03080	California State Disbursement Unit	07/11/2019	Bank Draft	0.00	370.61	3840UZU6661
03080	California State Disbursement Unit	07/26/2019	Bank Draft	0.00	370.61	TTIP02E6657
03163	Economic Development Department	07/12/2019	Bank Draft	0.00	3,676.55	0-849-271-488
03163	Economic Development Department	07/12/2019	Bank Draft	0.00	8,652.27	0-849-271-488
03163	Economic Development Department	07/26/2019	Bank Draft	0.00	23.95	1-733-486-272
03163	Economic Development Department	07/26/2019	Bank Draft	0.00	8,239.10	1-733-486-272
03163	Economic Development Department	07/01/2019	Bank Draft	0.00	125.99	1-902-670-528
03163	Economic Development Department	07/01/2019	Bank Draft	0.00	8,377.18	1-902-670-528
01039	American Family Life Assurance Company of Colui	07/26/2019	Bank Draft	0.00	691.28	Q3869 07-26-19
01039	American Family Life Assurance Company of Colui	07/26/2019	Bank Draft	0.00	691.28	Q3869 07-26-19
03164	Internal Revenue Service	07/12/2019	Bank Draft	0.00	19,266.49	2709593518017
03164	Internal Revenue Service	07/12/2019	Bank Draft	0.00	50,184.65	2709593518017
03164	Internal Revenue Service	07/26/2019	Bank Draft	0.00	394.53	2709607854766
03164	Internal Revenue Service	07/26/2019	Bank Draft	0.00	48,283.83	2709607854766

Bank Code APBNK Summary

	Payable	Payment		
Payment Type	Count	Count	Discount	Payment
Regular Checks	172	112	0.00	1,055,329.86
Manual Checks	0	0	0.00	0.00
Voided Checks	0	11	0.00	-37.06
Bank Drafts	28	28	0.00	567,063.31
EFT's	103	68	0.00	469,048.70
	303	219	0.00	2,091,404.81

All Bank Codes Check Summary

Payment Type	Payable Count	Payment Count	Discount	Payment
Regular Checks	172	112	0.00	1,055,329.86
Manual Checks	0	0	0.00	0.00
Voided Checks	0	11	0.00	-37.06
Bank Drafts	28	28	0.00	567,063.31
EFT's	103	68	0.00	469,048.70
	303	219	0.00	2,091,404.81

Fund Summary

Fund	Name	Period	Amount
999	INTERCOMPANY	7/2019	2,091,404.81
			2,091,404.81



Vendor History Report

By Vendor Name

Posting Date Range 07/01/2019 - 07/31/2019

Payment Date Range -

Payable Number	Description		Post Date	1099	Payment Number	Payment Date	Amount	Shipping	Тах	Discount	Net	Payment
Item Description	Units	Price	Amount	Account Nur	nber	Account Name	Dist A	mount				
Vendor Set: 01 - Vendor Set 01												
01916 - Miller, Ken							48.80	0.00	0.00	0.00	48.80	48.80
Exp Reimb 07-2018	Mileage & Parking-	Various Meetings	& CFO Y7/31/2019		54581	8/20/2019	48.80	0.00	0.00	0.00	48.80	48.80
Mileage & Parking-Vario	ou 0.00	0.00	48.80	010-010-521	10	Training - Meetings, Education	on & Trai	24.40				
				050-010-521	10	Training - Meetings, Education	on & Trai	24.40				
02162 - Tobin, Pamela							46.50	0.00	0.00	0.00	46.50	46.50
Exp Reimb 07-2019	Expense Reimb-Mil	eage Various Me	etings & .7/31/2019		406194	8/14/2019	46.50	0.00	0.00	0.00	46.50	46.50
Expense Reimb-Mileage	e\ 0.00	0.00	46.50	010-010-521	10	Training - Meetings, Education	on & Trai	23.25				
				050-010-521	10	Training - Meetings, Education	on & Trai	23.25				
					Vendors: (2)	Total 01 - Vendor Set 01:	95.30	0.00	0.00	0.00	95.30	95.30
					Ve	ndors: (2) Report Total:	95.30	0.00	0.00	0.00	95.30	95.30



Pay Code Report

Summary By Employee 7/1/2019 - 7/31/2019

Payroll Set: 01-San Juan Water District

Employee Number	Employee Name	Pay Code	# of Payments	Units	Pay Amount
0690	Costa,Ted	Reg - Regular Hours	1	9.00	1,125.00
			0690 - Costa Total:	9.00	1,125.00
1028	Hanneman,Martin W	Reg - Regular Hours	1	6.00	750.00
			1028 - Hanneman Total:	6.00	750.00
0670	Miller,Ken	Reg - Regular Hours	1	5.00	625.00
			0670 - Miller Total:	5.00	625.00
<u>0650</u>	Tobin,Pamela	Reg - Regular Hours	1	5.00	625.00
			0650 - Tobin Total:	5.00	625.00
			Report Total:	25.00	3,125.00



Payroll Set: 01-San Juan Water District

Pay Code Report

Account Summary 7/1/2019 - 7/31/2019

Account	Account Description		Units	Pay Amount
010-010-58110	Director - Stipend		12.50	1,562.50
		010 - WHOLESALE Total:	12.50	1,562.50
<u>050-010-58110</u>	Director - Stipend		12.50	1,562.50
		050 - RETAIL Total:	12.50	1,562.50
		Report Total:	25.00	3,125.00



Payroll Set: 01-San Juan Water District

Pay Code Report

Pay Code Summary 7/1/2019 - 7/31/2019

Pay Code	Description	# of Payments	Units	Pay Amount
Reg	Regular Hours	4	25.00	3,125.00
		Report Total:	25.00	3,125.00

		July 2019								
	Budgeted	В	udgeted	Actual		Actual				
	Deliveries	F	Revenue	Deliveries		Revenue	Delivery Va	riance	Revenue	Variance
San Juan Retail	1,890	\$	331,771	1,710	\$	317,168	(179.97)	-9.5%	\$ (14,603)	-4.4%
Citrus Heights Water District	1,462	\$	304,763	1,582	\$	314,495	119.94	8.2%	\$ 9,732	3.2%
Fair Oaks Water District	1,029	\$	490,266	1,216	\$	505,505	187.81	18.3%	\$ 15,239	3.1%
Orange Vale Water Co.	595	\$	231,827	533	\$	226,762	(62.42)	-10.5%	\$ (5 <i>,</i> 064)	-2.2%
City of Folsom	161	\$	66,012	163	\$	66,231	2.70	1.7%	\$ 219	0.3%
Granite Bay Golf Course	74	\$	2,969	62	\$	2,468	(12.48)	-16.9%	\$ (500)	-16.9%
Sac Suburban Water District	1,680	\$	323,182	2,257	\$	434,098	576.58	34.3%	\$ 110,917	34.3%
TOTAL	6,891	\$:	1,750,789	7,523	\$	1,866,728	632.17	9.2%	\$ 115,940	6.6%

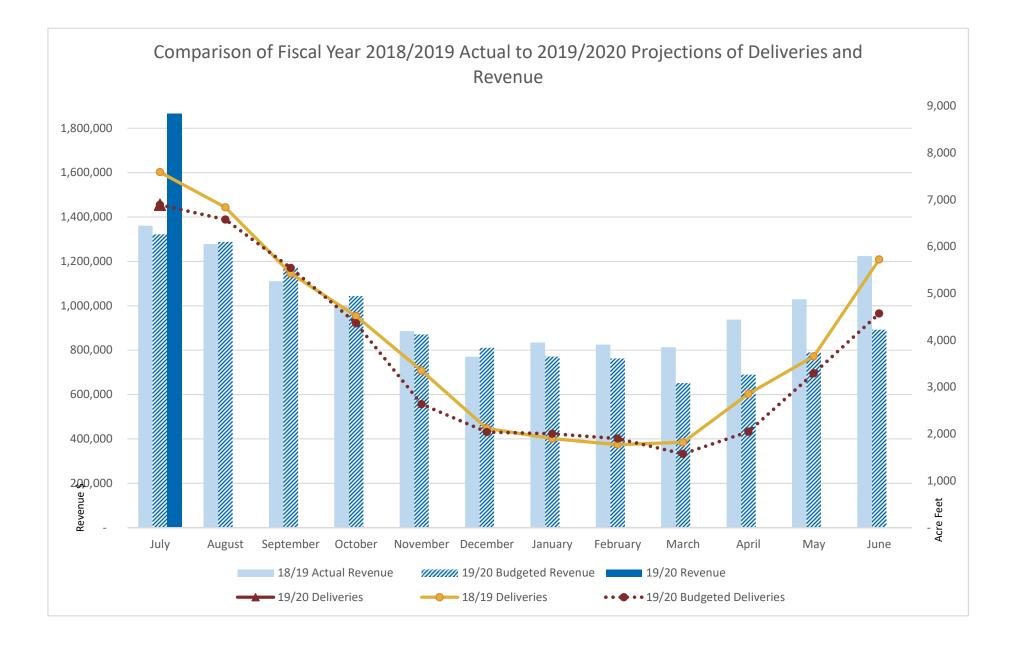
2019/20 Actual Deliveries and Revenue - By Wholesale Customer Agency

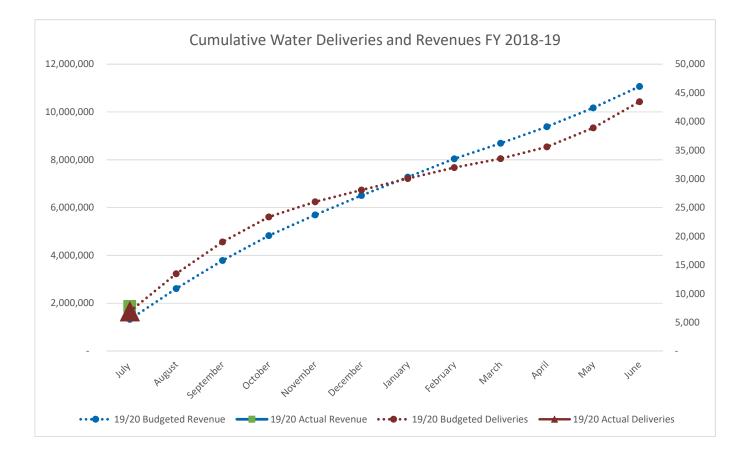
Budgeted Deliveries	6,891.25
Actual Deliveries	7,523.42
Difference	632.17
	9%

Budgeted Water Sale Revenue	\$ 1,750,789
Actual Water Sale Revenue	\$ 1,866,728
Difference	\$ 115,940
	6.6%

Conculsion:

July deliveries were greater than anticipated in the July budget. Lower than anticipated deliveries to San Juan Retail, Orange Vale Water Co. and the Golf Course were more than offset by increased deliveries to the other customers. As a result, FY 2019/20 is off to a good start financially, with deliveries 9% greater than expected and revenues 6.6% greater than anticipated. This position will likely deterioriate in the next month as SSWD has reduced their taking of PCWA water due to an issue with debris in the line, which staff is currently working on with SSWD.





AGENDA ITEM VII-1, 2 & 3.1

Director Tobin's Report 8/27/2019

RWA Exec Meeting 8/27/2019

Legislative Update: the RWA Executive committee took positions on bills:

Neutral:

- 1) AB 402 which establishes a funding stabilization program, supported by drinking water fees for LPA (Local Primacy Agencies.
- 2) AB 658 (Arambula) (who's the author trying to make this bill work with regards to the groundwater recharge permit, has moved to a neutral position and RWA will provide comments to explain why we have moved off the support if amended to the neutral position.
- 3) AB 1415 (Friedman)a bill that could make civil penalty for failure to submit various water management reports. SB 134 (Hertzberg) the double jeopardy of water loss & efficiency issues. The bill has not been amended and can't be because it's passed the legislature and Ryan feels it will die
- 4) SB 414 (Caballero) is the bill that would establish a process for regional consolidation of failing public water systems. The State has put out a Workbook on what is needed as an administrator and is asking for comments back by Sept 11th

Support:

- AB 933 (Petrie-Norris) is a new bill that would allow the Dept of Conservation to establish and administer the ecosystem resilience program to fund watershed coordinator position through the state.
- AB 1414 (Friedman) make technical changes to times when water management reports are due. RWA supports

The Water Board held a 2 day board meeting Aug 20 & 21st on the approach to take on save drinking water. The OEHHa (Office of Environmental Health Hazard Assessment released a draft on the human right to water tool. They expect in the fall to have the Dec 2018 draft low income water rate assistance report available. The tool is an interactive map that is used to evaluate human right to water with regards to quality, accessibility, affordability, a total of 7 components.

PFAS & PFOA notifications were lower to PFAS 5.3T and FPOA 6.5T. Fall will have future phases of testing on water water & Treatment and EEHHA was asked to provide the standard for reporting these contaminates. In all likelihood the information will become a regulatory status for future model/tools but needs a lot of work.

The executive committee unanimously voted a resolution to bring to the full board Sept 12 for a recommendation of resolution of support for my VP candidacy.

RWA Exec committee is recommending and updated strategic plan and will develop a process to solicit members and stakeholders for input.

The Exec Committee and the Exec Director will work together on creating a new award that would be received by an agency for stellar performance. This would give agencies team/group recognition for outstanding performance. It will not be required to be give annually, but when an outstanding agency that works collaboratively with others in the Region on initiatives and innovations to improve management of water resources and reliability

Voluntary Agreement AD HOC committee update: The committee is charged to oversee the ongoing negotiations to recommend to the RWA Board and Exec Committee what the RWA role and commitments should be in staff and resources if any. Evan Jacobs, American water education, was added to the committee

Sacramento Regional Water Bank update:

The Phase 1 effort is underway now with 70% of the \$500K being spent on modeling the other 30% is dedicated to the feasibility activities that addresses Analyses, State/Fed Agency engagement, governance, stakeholder outreach.

Phase 2 is scheduled to begin in July 2020. The Final Feasibility and Program Acceptance phase determines Financial Feasibility, establishes Governance structure, CEQA/NEPA compliance, External Partner Agreements, Monitoring, accounting, reporting and adaptive management and stakeholder outreach. The Bureau contributed \$400K of the \$2M for this phase of the program. The should be completed in early 2022.

Jim Peifer and Ryan Ojakian met with Nancy Vogel, Director of the Governor's Water Portfolio Program. The purpose of the meeting was a request from Ms. Vogel for comments on specific actions the Stake could take with regards to the Water Resilience Portfolio Initiative. Others at the meeting included Kerry Schmitz, Sac County Water Agency, Tom Gohring, Water Forum, Gary Bardini, SAFCA and Ron Stork Friends of the River.

JPIA, I was appointed to the Liability Committee which meeting Sept 9th at 8:30am. One of the questions I will ask is with regards to people in fire zones who can no longer get insurance to see if there is anything JPIA can do.

The SGA Chair, myself and Vice Chair, Caryl Sheehan, CHWD met with SCGA board president, Todd and RWA Chair Paul Schubert and Vice Chair, Kerry Schmitz on the topic of Governance & Strategic Plan for SCGA. SCGA would like to contract with RWA & SGA for SCGA much like SGA contracts with RWA for labor.

Eight members of RWA belong to SCGA and with the water bank challenges SGA is much more mature and is a well defined organization. The region would benefit in selling storing and moving water under this agreement and currently the county of Sacramento staffs SCGA and that would help with the perceived conflict of interest that the County of Sacramento deals with. SGMA view of groundwater as a joint regional project should be merged. SCGA is incurring the cost of having attorneys look at any fatal flaws particularly to PERS and would incur costs of additional staffing and other associated costs if this becomes a contractual relationship. This is in the early stages of discovery and I will report back .I've included a graph.

ACWA 7/25/2019

Strategic Planning

- 1) Develop the scope and process
- 2) Gather data and input
- 3) Draft long-term strategic plan
- 4) Analyze resource impacts and finalize plan
- 5) Develop annual implementation plan

There have been 5 meeting to date and ACWA's mission and Vision statements were revised and core elements for the plan were identified along with goals and objectives. Water Supply Reliability was at the top of the ACWA Leg/regulatory area of focus with water storage being next in line. Legislative matters, water rights/Policy and JPIA Insurance were among top concerns.

Letter of qualification and resume will be given to ACWA tomorrow for the VP candidacy. I'm deeply grateful to Teri Grant for her help on this huge letter mailing project and with Greg's help and assistance and the Paul's support as well.

Our Region 4 program and tour is sept 17th. So along with USGA and DWR representatives will host a boat tour of Cache Slough in Sacramento-San Joaquin River Delta that highlights how Yolo County is overcoming obstacles in habitat restoration.

On July 26 ACWA Board unanimously approved the updated Integrated Regional Water Management Policy Principles. The continued implementation of \$510M in Prop 1 IRWM-related funding includes funding for disadvantage community involvement program.

The new office bldg. that ACWA will be moving to on 9th street has \$165K in cost overruns for the build out. Dave Eggerton maintains that due will not be raised to cover those expenses.

Key Messages on New PFAS Monitoring Requirements August 26, 2019



The following key messages are available to RWA members should they receive media inquiries regarding new guidelines for testing and reporting PFOA and PFOS issued by the State Water Resources Control Board.

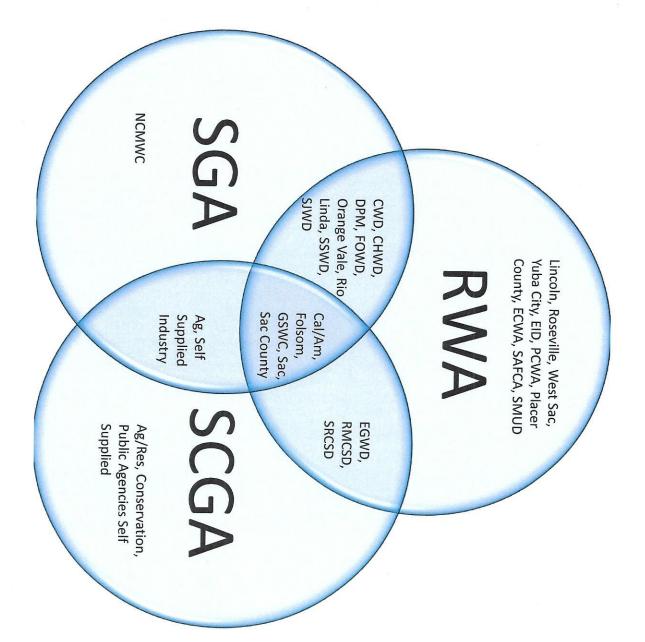
Key Messages for RWA

- Local water providers are committed to protecting public health and safety—that's their number one priority.
- They are and will continue to be in compliance with all federal and state water quality requirements for testing, monitoring and reporting.
 - Water providers regularly test for numerous constituents and report their findings to customers in annual water quality reports.
- Water providers are currently assessing their water supplies according to the emerging regulatory standards for PFOA and PFOS and will be taking action, if needed, including sharing their findings with customers.
- We appreciate that the State Water Board has initiated a science-based process to develop health and regulatory standards.
- Local water providers will continue to work together and with regulators to ensure the continued delivery of reliable, high-quality water to customers.

Template Key Messages for RWA Members

- Our first commitment and priority is public health and safety.
- [Insert your organization] is and will continue to be in compliance with all federal and state water quality requirements for testing, monitoring and reporting.
 - We regularly test for more than [insert number] constituents and report our findings to customers in annual water quality reports [insert link to current CCR].
- We are currently assessing our water supplies according to the emerging regulatory standards for PFOA and PFOS and will be taking action, if needed, including sharing our findings with you, our customers.
- We appreciate that the State Water Board has initiated a science-based process to develop health and regulatory standards.
- We will continue to work with neighboring water providers and with regulators to ensure the continued delivery of reliable, high-quality water to our customers.
- Please feel free to contact us should you have any questions about PFOA and PFOS or any other water quality questions at [insert contact information].

###



T	A2000-			SCGA		
	Action Anderson	Appointing Agency	JPA	Agency	Appointing Access	
-	Agriculture	Sacramento County	1	Adricultural Interests	Appointing Agency	JPA
2	California American Water	Sacramento City Council			County of Sacramento	
	Carmichael Water District		~	Agricultural-Residential	County of Sacramento	
		Sacramento County	ω	California-American Water Company	Countral Constantion in	
4	Citrus Heights Water District	Citrus Heights City Council	4	City of Flk Grove	County of Sacramento	
ы	City of Citrus Heights *not on board		х	City of Lakon	City of Elk Grove	×
ы	City of Folsom	Folsom City Council			City of Folsom	X
6	City of Sacramento	Sacramento City Council			City of Rancho Cordova	×
7	County of Sacramento	Comparts Courts		city of oacramento	City of Sacramento	×
×	Del Deen Manor Wator District	Contracting Contracting	>	Commercial/Industrial Self-Supplied	County of Sacramento	
			9	Conservation Landowners	County of Sacramento	
C	I AII CANS WATEL DISTLICT	Sacramento County	10	County of Sacramento/ Sacramento County Water Access		
10	Golden State Water Company	Sacramento City Council	11		County of Sacramento	×
11	Natomas Central MWC	Sacramento City Council	1.1	Coldon State Water District District Elk Grove Water District	City of Elk Grove	
12	Orange Vale Water Company	Sacramento County	27	Golden State Water Company	City of Rancho Cordova	
1	Rin Linda/Elverta CW/D	Contraction Contraction	5T	Umocnumne-Hartnell Water District	County of Sacramento	
		Sacramento County	14	Rancho Murieta Community Services District		
14	Sacramento Suburban Water District	Sacramento County	15	Sarramento Pedianal County Contract District	County of Sacramento	
15	San Juan Water District	Sacramento County	1.15	Carramento Regional County Sanitation District	County of Sacramento	
16	Self Supplied Industry	Some Cit C	qT	Public Agencies Self-Supplied	County of Sacramento	
		Cacialitatic City Couldi				

Snew on both SCGAT SGA Board.



Public Information Committee Meeting Minutes San Juan Water District June 28, 2019 10:00 a.m.

Committee Members:	Marty Hanneman (Chair) Pam Tobin, Member
District Staff & Consultants:	Paul Helliker, General Manager Lisa Brown, Customer Service Manager Teri Grant, Board Secretary/Administrative Assistant Meagan Luevano, Lucy & Company

Topics:Public Outreach Contract (W & R)Other Public Information MattersPublic Comment

1. Public Outreach Contract (W & R)

Ms. Lisa Brown provided a written staff report to the committee, which will be attached to the meeting minutes. Ms. Meagan Luevano reviewed the scope of work with the committee. The committee discussed the scope of work and would like to add an additional retail video regarding rates. Mr. Helliker will check with some of the wholesale customer agencies and stakeholders regarding their opinion of the wholesale e-blasts and the toolkits.

<u>The Public Information Committee recommends approval of Public Outreach contract</u> with Lucy & Company for FY 2019-20

2. Other Public Information Matters

Ms. Brown reported on the launch of the three videos and explained that the Board members will be requested to share the videos on social media. She explained that the 3 videos will be released independently. The first will be released next week. All 3 videos will be mentioned in one e-blast. In addition, she commented that it is her goal to have staff capture short videos that can be used on social media. Director Hanneman suggested that staff look into using the winners of the poster contest in future videos.

3. Public Comment

There were no public comments.

The meeting adjourned at 10:49 am.



Finance Committee Meeting Minutes San Juan Water District August 20, 2019 1:00 p.m.

Committee Members:	Ted Costa, Director (Chair) Ken Miller, Director
District Staff:	Paul Helliker, General Manager Donna Silva, Finance Director George Machado, Field Services Manager Teri Grant, Board Secretary/Administrative Assistant

Members of the Public: Paul Costa, Visitor

- 1. Review General Manager Reimbursements (W & R) There was no reimbursement request from the General Manager.
- 2. Review Check Register from June & July 2019 (W & R)

The committee reviewed the June and July 2019 check registers and found them to be in order.

3. Annual Paving Services Contract Amendment (R)

Mr. Machado provided the committee with a staff report which will be attached to the meeting minutes. He explained that the contract balance on the June staff report regarding this item was incorrect and an additional \$40,156.65 needs to be added to the contract renewal.

The Finance Committee recommends authorization and approval for additional funding on the second year contract renewal with Sierra National Asphalt (SNA).

4. Other Finance Matters (W & R)

In response to Director Costa's question, Mr. Helliker informed the committee that Citrus Heights Water District and Fair Oaks Water District were paid in full, at the contractually agreed upon amounts, for their participation in the water transfer last year. Mr. Helliker explained that CHWD is requesting more for future water transfers, including the voluntary agreement, than the \$250 per acre foot that they received for last year's transfer.

Director Costa requested that Mr. Helliker set up a meeting between himself and Mr. Randy Potter, should Mr. Potter still want to meet, to address his questions regarding the impact of the new salary ranges to his retirement.

5. Public Comment

There were no public comments.

The meeting was adjourned at 1:15 p.m.



Engineering Committee Meeting Minutes San Juan Water District August 23, 2019 4:00 p.m.

- Committee Members: Dan Rich, Chair Ted Costa, Director
- District Staff: Paul Helliker, General Manager Tony Barela, Operations Manager Rob Watson, Engineering Services Manager George Machado, Field Services Manager Scott Alcantara, Safety/Regulatory Compliance Coordinator Teri Grant, Board Secretary/Administrative Assistant
- Topics: Annual Paving Contract Renewal (R) Cityworks CMMS Contract (W & R) CMMS Implementation Services – HDR Engineering, Inc. (W & R) Eastridge PRS Contract (R) WTP On-Site Residuals Management Improvement Project - Amendment No. 1 (W) SSWD Antelope Transmission Pipeline Inspection (W) On-Call Engineering Support Services (R & W) Retail Master Plan Update (R) America's Water Infrastructure Act of 2018 (W & R) Other Engineering Matters Public Comment

1. Cityworks CMMS Contract (W & R)

Mr. Barela provided a written staff report which was included in the Board packet. The committee discussed staff's recommendation. In response to Director Costa's comment, Mr. Barela informed the committee that the software contract is renewed on an annual basis. The committee voiced some concerns regarding customization that the contractor might need to make for the CMMS system to fully meet the District's needs. Mr. Barela will make sure that the contractor can meet the District's needs prior to executing the contract.

<u>The Engineering Committee recommends approval of the Cityworks Computerized</u> <u>Maintenance Management System Implementation Contract and Cityworks Licensing</u> <u>Agreement for CMMS services.</u>

2. CMMS Implementation Services – HDR Engineering, Inc. (W & R)

Mr. Barela provided a written staff report which was included in the Board packet. The committee discussed staff's recommendation.

<u>The Engineering Committee recommends approval of Amendment No. 2 to HDR</u> <u>Engineering, Inc. (HDR) for program services related to the implementation of the</u> <u>Cityworks Computer Maintenance Management System (CMMS).</u>

3. Eastridge PRS Contract (R)

Mr. Watson provided a written staff report which was included in the Board packet. He explained that the project involves constructing a new Pressure Reducing Station (PRS) at the intersection of Eastridge Drive and Old Auburn Road in Roseville for a new development. This PRS will convey supply from the Bacon Zone to provide the Sierra Zone with the necessary additional capacity to meet the fire flow that the fire department requires for the development project. He informed the committee that the project will be funded by the developer as is it needed to supply fire flow capacity to their project.

The Engineering Committee recommends approval of a construction contract with Rawles Engineering, Inc. for the construction of the Eastridge PRS.

4. WTP On-Site Residuals Management Improvement Project - Amendment No. 1 (W)

Mr. Barela provided a written staff report which was included in the Board packet. He explained that the District's WTP solids handling practices were evaluated and compared to current regulatory compliance requirements. The study concluded that storm water runoff control in the drying area is needed to prevent treatment process constituents from leaving the site. Therefore, the proposed design will collect runoff from the site, direct the water to a lift station which will discharge to the Backwash EQ Basin, then return water back to the treatment process.

<u>The Engineering Committee recommends approval of Amendment No. 1 to</u> <u>Hydroscience Engineers, Inc. related to the WTP On-Site Residuals Management</u> <u>Improvement Project.</u>

5. SSWD Antelope Transmission Pipeline Inspection (W)

Mr. Barela provided a written staff report which was included in the Board packet. He explained the situation that occurred in the 1990's regarding anthracite and filter sand in the distribution system. Recently during flushing operations of the Antelope Transmission Pipeline, Sacramento Suburban Water District staff discovered sand and anthracite material discharging with the water. Mr. Barela reviewed the plan to inspect the pipeline.

Mr. Barela explained that this project is unplanned and is therefore not included in the FY19/20 budget; however, since SSWD may be receiving a benefit from having their pipeline inspected, there may be a cost share for the project. Staff will work with SSWD management to determine a fair cost share between the two agencies. The committee discussed the project and agreed with staff's recommendation.

<u>The Engineering Committee recommends approval of a contract with Aquam Pipe</u> <u>Diagnostics (Aquam) related to the Sacramento Suburban Water District (SSWD)</u> <u>Antelope Transmission Pipeline (ATP) Inspection.</u>

6. On-Call Engineering Support Services (R & W)

Mr. Watson informed the Board that 12 proposals were just received for the support services and he will bring this back in September.

7. Retail Master Plan Update (R)

Mr. Watson provided a written staff report which was included in the Board packet. He explained that the last retail master plan was prepared in 2005-07 and covered the Capital Improvement Program (CIP) for the District at that time. An update to the plan is needed and was included in the FY 2019-20 retail budget; therefore, a Request for Proposals was released in July. He informed the committee that the RFP was sent to 13 firms with 7 firms attending the pre-bid meeting and only 3 firms submitting proposals.

Mr. Watson reported that a staff committee reviewed the proposals, and unanimously ranked HDR Engineering, Inc., as the top Technical Proposal. Subsequent to the technical ranking, the Cost Proposals were opened and reviewed. The committee discussed and agreed with staff's recommendation.

<u>The Engineering Committee recommends approval of a contract for completion of the</u> <u>Retail Master Plan Update.</u>

8. America's Water Infrastructure Act of 2018 (W & R)

Mr. Barela provided a written staff report which will be attached to the meeting minutes. He introduced Mr. Scott Alcantara, the District's Safety/Regulatory Compliance Coordinator. Mr. Alcantara informed the committee that the District needs to complete a risk assessment and emergency response plan every 5 years in accordance with the America's Water Infrastructure Act (AWIA) which was enacted in October 2018. He explained that there are specific requirements which will entail all aspects of District operations.

Mr. Alcantara explained that the District's deadline to comply is based on the population served by the District. The committee discussed the requirements and deadline, and Mr. Alcantara will confirm whether the population was based on wholesale or retail population in the last report to the EPA.

For information only; no action requested.

9. Other Engineering Matters

In response to Director Rich's question, Mr. Barela informed the committee that the facility plan was discussed at an internal staff meeting. Mr. Barela explained that the detailed cost estimate for Option B was obtained but staff would like to present a more detailed cost analysis for Option A for comparison purposes. Therefore, once the analysis for Option A is complete, then it will be brought to the Board for review.

In response to Director Rich's question, Mr. Watson informed the committee that staff is working on the SRF loan for the Hinkle project and is currently trying to obtain a status update.

Mr. Watson informed the committee that the RFP for the design phase of the Hinkle Reservoir project was released across the state in an effort to obtain more proposals. He expects to bring this back to the Board in September.

Mr. Watson reported that the new program for GIS is operational, with implementation completed. Staff is currently uploading documents to the system and the IT Manager will be distributing tablets to staff as needed.

10. Public Comment

There were no public comments.

The meeting was adjourned at 4:52 p.m.

STAFF REPORT

To: Engineering Committee

From: Tony Barela, Operations Manager

Date: August 23, 2019

Subject: America's Water Infrastructure Act (AWIA)

RECOMMENDED ACTION

Information Only

AMERICA'S WATER INFRASTRUCTURE ACT

On October 23, 2018, America's Water Infrastructure Act (AWIA) was signed into law. The law requires community (drinking) water systems serving more than 3,300 people to develop or update risk assessments and emergency response plans (ERPs). The law specifies the components that the risk assessments and ERPs must address, and establishes deadlines by which water systems must certify to EPA completion of the risk assessment and ERP.

Link to the Law: <u>https://www.congress.gov/bill/115th-congress/senate-bill/3021/text#toc-HAFBE247182C4445FB761C93EAF975B75</u>

DISTRICT ACTION ITEMS:

- Conduct a Risk and Resilience Assessment (RRA)
- Prepare or revise an Emergency Response Plan (ERP)
- Submit a certification letter upon completion to the U.S. Environmental Protection Agency (U.S. EPA) for each (RRA and ERP)
- Review, update, revise as necessary and submit a recertification for both at least every 5 years thereafter
- Maintain records (keep copies of RRA and ERP and any updates for 5 years after certification submittal)

RRA & ERP REQUIREMENTS

The **RRA** must consider all potentially critical components of the water system, including:

- Pipes and constructed conveyances
- Physical barriers
- Source water
- Water collection and intake
- Pretreatment, treatment, storage, and distribution facilities
- Electronic, computer, or other automated (SCADA) systems

In addition to assessing the physical parts of the system, the District will also need to assess:

- Monitoring practices Such as physical security, water quality
- Financial infrastructure accounting, billing, and ability to do payroll when facing a threat, including cyber-attack or destruction of the administration buildings housing these systems
- Use, storage, or handling of various chemicals by the water system
- Operation and maintenance of the system (both treatment & distribution)

ERPs need to include

- Plans and resources to improve resilience, including physical and cyber security
- Plans and procedures that can be implemented and identification of equipment that can be utilized in the event of a malevolent act or natural hazard that threatens the ability to deliver safe drinking water
- Actions, procedures, and equipment to lessen the impact on public health and safety and supply of drinking water from a malevolent act or natural hazards, including the development of alternative source water options, relocation of water intakes, and construction of flood protection barriers
- Strategies that can be used to aid in the detection of malevolent acts or natural hazards that threaten the security of the water system.

CERTIFICATION DEADLINES

Based on reviewed information, we believe this is a Retail evaluation and, therefore, the Retail population of approximately 29,600 applies to this program.

Population Served	Risk Assessment	Emergency Response Plan*
≥100,000	March 31, 2020	September 30, 2020
50,000-99,999	December 31, 2020	June 30, 2021
3,301-49,999	June 30, 2021	December 30, 2021

*Emergency response plan certifications are due six months from the date of the risk assessment certification. The dates shown above are certification dates based on a utility submitting a risk assessment on the final due date.

CERTIFICATION LETTER

The Director or another leader of the utility must send a letter to EPA certifying compliance with AWIA by the above-specified dates. The letter should contain:

- Water system name and Public Water System Identification (PWSID) Number
- Date the RRA/ERP was completed (certification date)
- Statement that the utility has conducted, reviewed, or revised, as applicable, their RRA and ERP

Consequences if we do not certify with the AIWA. EPA can initiate enforcement action and assess a penalty of up to \$25,000 per day for non-compliance.

<u>ACTION</u>

The District performed a detailed evaluation of the Wholesale and Retail facilities related to emergency management in 2010. This included looking at critical infrastructure and developing emergency action plans if any one item was taken out of service for some reason. Additionally, Staff developed an Emergency Operations Center Response Manual that details the actions of Staff during an emergency operation. This prior work will be the starting point for meeting all new AWIA requirements.

EPA will be hosting overview webinars and detailed in-person/web accessible training on the new risk assessment and emergency response plan requirements and tools. Staff will be participating in this training to better define the tasks and updates to be completed. Once the program is better defined as it relates to the District, more information will be brought back to the Committee.

RISK AND RESILIENCE ASSESSMENTS

NEW REQUIREMENTS FOR DRINKING WATER UTILITIES

RISK AND RESILIENCE ASSESSMENT

Your utility must conduct a risk and resilience assessment and submit certification of its completion to the U.S. EPA by the following dates: Section 2013 of America's Water Infrastructure Act of 2018 (AWIA) requires community water systems¹ that serve more than 3,300 people to complete a risk and resilience assessment and develop an emergency response plan.

EMERGENCY RESPONSE PLAN

Your utility must develop or update an emergency response plan and certify completion to the U.S. EPA **no later than six months** after risk and resilience assessment certification. Each utility deadline is unique; however, the dates below are the due dates for utilities who submit a risk and resilience assessment certification by the final due date according to the population served.

September 30, 2020 if serving \geq 100,000 people.

tan	eS
port)at
Ē	

Recertification

С

0000

December 31, 2020 if serving 50,000 — to 99,999 people.

March 31, 2020 if serving \geq 100,000 people.

June 30, 2021 if serving 3,301 to 49,999 people.

Every five years, your utility must review the risk and resilience assessment and submit a recertification to the U.S. EPA that the assessment has been reviewed and, if necessary, revised.

Visit the U.S. EPA website to find more information on guidance for developing a risk and resilience assessment at <u>https://www.epa</u> .gov/waterriskassessment/conduct-drinkingwater-or-wastewater-utility-risk-assessment. June 30, 2021 if serving 50,000 to 99,999 people. December 30, 2021 if serving 3,301 to 49,999 people.

Within six months of submitting the recertification for the risk and resilience assessment, your utility must certify it has reviewed and, if necessary, revised, its emergency response plan.

Visit the U.S. EPA website for guidance on developing an Emergency Response Plan at https://www.epa.gov/waterutilityresponse/deve lop-or-update-drinking-water-or-wastewaterutility-emergency-response-plan.

TOOLS OR METHODS

AWIA does not require the use of any standards, methods or tools for the risk and resilience assessment or emergency response plan. Your utility is responsible for ensuring that the risk and resilience assessment and emergency response plan address all the criteria in AWIA Section 2013(a) and (b), respectively. The U.S. EPA recommends the use of standards, including AWWA J100-10 Risk and Resilience Management of Water and Wastewater Systems, along with tools from the U.S. EPA and other organizations, to facilitate sound risk and resilience assessments and emergency response plans.

¹ Section 2013 of AWIA applies to community water systems. Community water systems are drinking water utilities that consistently serve at least 25 people or 15 service connections year-round.

Office of Water (4608T) EPA-817-F-19-004 May 2019

FREQUENTLY ASKED QUESTIONS

I need more information about risk and resilience assessments and emergency response plans:

Risk and resilience assessments evaluate the vulnerabilities, threats and consequences from potential hazards.

What does a risk and resilience assessment include?

- Natural hazards and malevolent acts (i.e., all hazards).
- Resilience of water facility infrastructure (including pipes, physical barriers, water sources and collection, treatment, storage and distribution, and electronic, computer and other automated systems).
- Monitoring practices.
- Financial systems (e.g., billing systems).
- Chemical storage and handling.
- Operation and maintenance.

Who should I work with when creating my emergency response plan?

• Utilities must coordinate the risk and resilience assessments, as well as the emergency response plans with <u>local</u> emergency planning committees.

For more information, see www.congress.gov/bill/115th-congress/senate-bill.

barriers.

that threaten the system.

I need more information on the certification process:

What do I need to submit to the U.S. EPA?

Each utility must submit a certification of your risk and resilience assessment and emergency response plan. Each submission must include: utility name, date and a statement that the utility has completed, reviewed or revised the assessment. The U.S. EPA has developed an optional certification template that can be used for email or mail certification. The optional certification form will be available in August 2019.

Who can certify my risk and resilience assessment and emergency response plan?

 Risk and resilience assessments and emergency response plans can be self-certified by the utility.

How do I submit my certification?

Three options will be provided for submittal: regular mail, email and a user-friendly secure online portal. The online submission portal will provide drinking water systems with a receipt of submittal. The U.S. EPA recommends using this method. The certification system will be available in August 2019.

When can I submit the initial certification?

What does an emergency response plan include?

Actions and equipment to lessen the impact of a malevolent act or natural hazard, including alternative

 Plans and procedures for responding to a natural hazard or malevolent act that threatens safe drinking water.

water sources, relocating intakes and flood protection

Strategies to detect malevolent acts or natural hazards

 Strategies and resources to improve resilience, including physical security and cybersecurity.

• Utilities should wait to submit the initial certification to the U.S. EPA until the U.S. EPA publishes *Baseline Information on Malevolent Acts Relevant to Community Water Systems,* which is required under AWIA by August 2019.

Do I need to submit my certification to my state or local government?

• No. Section 2013 of AWIA does not require utilities to submit the certification to state or local governments.

How long do I need to keep a copy of my risk and resilience assessment and emergency response plan?

• Utilities need to keep a copy of both documents for five years after certification.

What if I do not have a copy of my most recent risk and resilience assessment?

The U.S. EPA intends to destroy vulnerability assessments (VAs) submitted in response to the Bioterrorism Act of 2002, but if utilities would like to have their VA and certification documents mailed to them, contact WSD-Outreach@epa.gov, and on utility letterhead, include the utility name, PWSID, address and point of contact as an attachment to the email.

RESOURCES & TOOLS

Conducting a Risk and Resilience Assessment

- The U.S. EPA's Risk and Resilience Baseline Threat Document (available August 2019).
- The U.S. EPA's Vulnerability Self-Assessment.

The U.S. EPA Website

- **Developing an Emergency Response Plan**Emergency Response Plan Guidance.
- Intergency Response Fian durantee.
- The U.S. EPA's <u>Emergency Response Webpage</u>.
- Local Emergency Planning Committees.
- https://www.epa.gov/waterresilience/americas-water-infrastructure-act-2018-risk-assessments-andemergency-response-plans.

